





### Contents

What's New in 2024 4-5 Internal Doors 6-104 FD30 Glazing Service 105 106-109 Door Handle Packs 110-113 Pocket Door Systems Our Services Bespoke Options 115 Pas 24 Security Doorsets 116-117 **Choosing Your Doors** Responsible Suppliers 119 Things to Consider 120-121 Where to Buy 121 Come and See Our Doors Get Inspired Essential Door Care &

Maintenance Advice

Door Visualiser

124

125

Colours depicted are representative only and are reproduced as accurately as the printing process will allow. We reserve the right to make alterations or modify specifications without notice. Errors and omissions excepted.

## What's New in 2024

## Contemporary fluted door design – the ARIA








### Thames White

Our top selling Thames Oak door now has a white primed equivalent that has all the same benefits. More robust and sturdier than similar alternatives without an impact on price (see pages 72-73).




## Arlington Handle Packs

See our extended handle pack range which includes the beautiful, knurled finish of the Arlington (see pages 106-109).









Black laminate with a subtle stippled texture and black painted grooves

### Style:

Fluted door design

#### Glazing:

Clear flat safety glass with raised beading

#### Construction:

Semi-solid core construction

#### Other:

FD30 Fire doors


All fire doors are solid core construction

If trimming is required the door edges will need retouching. See website for colour match information.



Vi









FINIS	HED			FINIS	HED			
Size (	(mm)		Code	Size	(mm)		Code	
1981	610	35	BARI20	1981	610	35	BARI20	)G
1981	686	35	BARI23	1981	686	35	BARI23	śG
1981	762	35	BARI26	1981	762	35	BARI26	G.
1981	838	35	BARI29	1981	838	35	BARI29	∂G
1981	610	44	BARI20FD30					
1981	686	44	BARI23FD30					
1981	762	44	BARI26FD30 🍑					
1981	838	44	BARI29FD30 🎍					

Aria is also available in Oak, Grey and White, see pages 11, 13 & 75.





Add the finishing touch...

see page 106

## **LAMINATES**



Oak wood grain effect laminate with black painted grooves

### Style:

Fluted door design

#### Glazing:

Clear flat safety glass with raised beading

#### Construction:

Semi-solid core construction

#### Other:

FD30 Fire doors

All fire doors are solid core construction

If trimming is required the door edges will need retouching. See website for colour match information.





#### **NEW** Aria Oak





Add the finishing touch... see page 106





Vi

Aria Oak

FINISHED					
Size	(mm)		Code		
1981	610	35	OARI20		
1981	686	35	OARI23		
1981	762	35	OARI26		
1981	838	35	OARI29		
1981	610	44	OARI20FD30		
1981	686	44	OARI23FD30		
1981	762	44	OARI26FD30 🌢		
1981	838	44	OARI29FD30 🌢		



FINISHED				
Size	(mm)		Code	
1981	610	35	OARI20G	
1981	686	35	OARI23G	
1981	762	35	OARI26G	
1981	838	35	OARI29G	

Aria is also available in Black, Grey and White, see pages 9, 13 & 75.



View in our Door Visualiser



Light grey wood grain effect laminate with black painted grooves

### Style:

Fluted door design

#### Glazing:

Clear flat safety glass with raised beading

#### Construction:

Semi-solid core construction

#### Other:

FD30 Fire doors

All fire doors are solid core construction

If trimming is required the door edges will need retouching. See website for colour match information.





**NEW** Aria Grey







Add the finishing touch...



Vi


FINI	SH
Sizo	(r

2126	(111111)		Code
1981	610	35	GARI20
1981	686	35	GARI23
1981	762	35	GARI26
1981	838	35	GARI29
1981	610	44	GARI20FD30
1981	686	44	GARI23FD30 🎍
1981	762	44	GARI26FD30 🎍
1981	838	44	GARI29FD30 🎍

Vi

FINISHED

FINISHED					
Size	(mm)		Code		
1981	610	35	GARI20G		
1981	686	35	GARI23G		
1981	762	35	GARI26G		
1981	838	35	GARI29G		









Finished laminate with light grey coloured wood effect

#### Style:

5 ladder style panels with light grey coloured grooves

#### Glazing:

Clear flat safety glass with raised beading. Full Glazed: horizontal etched lines

#### Construction:

Semi-solid core construction

#### Other:

FD30 Fire doors

All fire doors are solid core construction

If trimming is required the door edges will need retouching. See website for colour match information.



### Tigris Light Grey



Vi

FINISHED




FINIS	SHED			FINIS	HED		
Size	(mm)		Code	Size	(mm)		Code
1981	610	35	LAVTIG20	1981	686	35	LAVTIG23
1981	686	35	LAVTIG23	1981	762	35	LAVTIG26
1981	762	35	LAVTIG26	1981	838	35	LAVTIG29
1981	838	35	LAVTIG29	Glaze	ed fire	doo	rs are avail
1981	610	44	LAVTIG20FD30 🍑	to or	der.		
1981	686	44	LAVTIG23FD30 🎍				
1981	762	44	LAVTIG26FD30 🎍				
1981	838	44	LAVTIG29FD30 🎍				

Tigris Light

Grey Slim Glazed



FINISHED					
Size	(mm)		Code		
1981	686	35	LAVTIG23G		
1981	762	35	LAVTIG26G		
1981	838	35	LAVTIG29G		
Glazed fire doors are available					
to order.					





Tigris is also available in Dark Grey, Ivory, Oak, Walnut and White, see pages 17, 37, 63 & 77.





FINIS	HED		
Size (	(mm)		Code
1981	610	35	LAVMED20G
1981	686	35	LAVMED23G
1981	762	35	LAVMED26G
1981	838	35	LAVMED29G
Glaze	d fire	doo	rs are available
to or	der.		
	Size ( 1981 1981 1981 1981 Glaze	1981 686 1981 762 1981 838	Size (mm) 1981 610 35 1981 686 35 1981 762 35 1981 838 35 Glazed fire doo

Tigris Light Grey Full Glazed

**NEW** Tigris Light

Grey Full Glazed



15



Finished laminate with dark grey and ivory coloured wood effect

#### Style:

5 ladder style panels with matching coloured grooves

#### Glazing:

Clear flat safety glass with raised beading

#### Construction:

Semi-solid core construction

#### Other:

FD30 Fire doors

All fire doors are solid core construction

If trimming is required the door edges will need retouching. See website for colour match information.







FINISHED

Size (mm)	Code		
1981	610	35	CINTIG20
1981	686	35	CINTIG23
1981	762	35	CINTIG26
1981	838	35	CINTIG29
1981	610	44	CINTIG23FD30
1981	686	44	CINTIG23FD30
1981	686	44	CINTIG23FD30

1981 762 44 CINTIG26FD30 1981 838 44 CINTIG29FD30





Tigris is also available in Light Grey, Oak, Walnut, and White, see pages 15, 37, 63 & 77.

Tigris Ivory





Vi,

INISHED						
Size	(mm)		Code			
981	686	35	CINTIG23G			
981	762	35	CINTIG26G			
981	838	35	CINTIG29G			
Glazed fire doors are available						
o order.						

Vi,

Vi View in our Door Visualiser

Tigris Ivory



Vi,

FINISHED					
Size	(mm)		Code		
1981	610	35	IVOTIG20		
1981	686	35	IVOTIG23		
1981	762	35	IVOTIG26		
1981	838	35	IVOTIG29		
1981	610	44	IVOTIG20FD30 🎍		
1981	686	44	IVOTIG23FD30 🎍		
1981	762	44	IVOTIG26FD30 ♦		
1981	838	44	IVOTIG29FD30 ♦		

LIMIQUED						
Size	(mm)		Code			
1981	686	35	IVOTIG2	3G		
1981	762	35	IVOTIG26	60		
1981	838	35	IVOTIG29	96		
Glaze	d fire	doo	rs are avai	ila		
to or	der.					

17

Tigris Ivory Glazed



Finished laminate with grey (Colorado Grey) and oak (Hudson Oak) coloured wood effect

#### Style:

Grooved cottage style central panel

#### Glazing:

Clear flat safety glass with raised beading. Colorado Grey: vertical etched lines

#### Construction:

Semi-solid core construction

#### Other:

FD30 Fire doors

All fire doors are solid core construction

If trimming is required the door edges will need retouching. See website for colour match information.





#### Colorado Grey



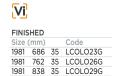






FINISHED							
Size	(mm)		Code				
1981	610	35	LCOLO20				
1981	686	35	LCOLO23				
1981	762	35	LCOLO26				
1981	838	35	LCOLO29				
1981	610	44	LCOLO20FD30 🎍				
1981	686	44	LCOLO23FD30				
1981	762	44	LCOLO26FD30 🍑				
1981	838	44	LCOLO29FD30				

Vi



Hudson Oak



NISHED						
ze (	mm)		Code			
31	610	35	LHUD20			
31	686	35	LHUD23			
31	762	35	LHUD26			
31	838	35	LHUD29			
40	626	40	LHUD626			
40	726	40	LHUD726			
40	826	40	LHUD826			
31	610	44	LHUD20FD30			
31	686	44	LHUD23FD30			
31	762	44	LHUD26FD30 🍑			
31	838	44	LHUD29FD30			
40	626	44	LHUD626FD30			
40	726	44	LHUD726FD30			
40	826	44	LHUD826FD30			
40	926	44	LHUD926FD30			

Hudson Oak Glazed



Size (	mm)		Code
1981	686	35	LHUDG23
1981	762	35	LHUDG26
1981	838	35	LHUDG29
2040	626	40	LHUDG626
2040	726	40	LHUDG726
2040	826	40	LHUDG826

View in our Door Visualiser



Finished laminate with either a light smoky grey or dark grey coloured wood effect

#### Style:

Central panel is slightly recessed

#### Glazing:

Clear flat safety glass with raised beading

#### Construction:

Semi-solid core construction

#### Other:

♦ FD30 Fire doors

All fire doors are solid core construction

If trimming is required the door edges will need retouching. See website for colour match information.





FINISHED							
Size	(mm)		Code				
1981	610	35	LALAFUM20				
1981	686	35	LALAFUM23				
1981	762	35	LALAFUM26				
1981	838	35	LALAFUM29				
1981	686	44	LALAFUM23FD30 🌢				
1981	762	44	LALAFUM26FD30 🍑				

Alabama Light Grey 1981 838 44 LALAFUM29FD30 🍑

#### Alabama Light Grey Glazed





### FINISHED

 Size (mm)
 Code

 1981
 686
 35
 LALAFUMG23

 1981
 762
 35
 LALAFUMG26

 1981
 838
 35
 LALAFUMG29

Add the finishing touch..



Alabama Dark Grey



Alabama Dark Grey Glazed





Vi


FINISHED							
Size (	(mm)		Code				
1981	610	35	LALACIN20				
1981	686	35	LALACIN23				
1981	762	35	LALACIN26				
1981	838	35	LALACIN29				
1981	686	44	LALACIN23FD30 🎍				
1981	762	44	LALACIN26FD30 🎍				

1981 838 44 LALACIN29FD30 🍑

### FINISHED

2
2
2





# URBAN INDUSTRIAL

Combining the cool appeal of the urban landscape with the smooth, stylish lines of modern living.



### **URBAN INDUSTRIAL LAMINATE**

#### Finish:

Finished graphite grey laminate

#### Style:

3 ladder style panels

#### Glazing:

Clear flat safety glass

All glazed doors are constructed with individual panes for added stability

No risk of drilling into glass on glazed door

#### Construction:

Solid framing and lock blocks Robust 9mm solid panels

#### Other:

10mm trimming allowance on bottom rail Suitable for regular door ironmongery Rebated door pairs can be ordered from stock with a short lead time





FINISHED							
Size	(mm)		Code				
1981	610	35	UGRCOS20				
1981	686	35	UGRCOS23				
1981	762	35	UGRCOS26				
1981	838	35	UGRCOS29				

#### Cosmo Grey



Add the finishing touch...

see page 106

Cosmo Grey



Vi

#### FINISHED

| 1981 | 610 | 35 | UGRCOS20G | 1981 | 686 | 35 | UGRCOS23G | 1981 | 762 | 35 | UGRCOS26G | 1981 | 838 | 35 | UGRCOS29G

Vi. View in our Door Visualiser





## **URBAN INDUSTRIAL PAINTED**

#### Finish:

Black or white painted finish

#### Style:

6 industrial style panels

#### Glazing:

Clear flat safety glass

All glazed doors are constructed with individual panes for added stability

No risk of drilling into glass on glazed doors

#### Construction:

Solid framing and lock blocks

Robust 9mm MDF panels for solid doors

#### Other:

10mm trimming allowance on bottom rail Suitable for regular door ironmongery

Rebated door pairs can be ordered from stock with a short lead time



# Add the finishing touch... see page 106





#### Civic Black





FINISHED							
Size	(mm)		Code				
1981	610	35	UCIV20BL				
1981	686	35	UCIV23BL				
1981	762	35	UCIV26BL				
1001	070	75	LICIV/20DI				

## [Vi]

FINIS	HED		
Size	(mm)		Code
1981	610	35	UCIV20GBL
1981	686	35	UCIV23GBL
1981	762	35	UCIV26GBL
1981	838	35	UCIV29GBL

Civic White









FINISHED							
Size	(mm)		Code				
1981	610	35	UCIV20WH				
1981	686	35	UCIV23WH				
1981	762	35	UCIV26WH				
1981	838	35	UCIV29WH				

Vi

Vi

FINIS	HED		
Size	(mm)		Code
1981	610	35	UCIV20GWH
1981	686	35	UCIV23GWH
1981	762	35	UCIV26GWH
1981	838	35	UCIV29GWH



Black or white painted finish

#### Style:

Art deco style panels

#### Glazing:

Clear flat safety glass

City Black is also available with tinted glass All glazed doors are constructed with individual panes for added stability

No risk of drilling into glass on glazed doors

#### Construction:

Solid framing and lock blocks Robust 9mm MDF panels for solid doors

10mm trimming allowance on bottom rail Suitable for regular door ironmongery Rebated door pairs can be ordered from stock with a short lead time





Make a

statement with a pocket door

City Black, @project\_34\_selfbuild



#### City Black

Vi

FINISHED



C	ity I lear	Black Glass	
П			
Н			
Н			
н			-
П			
Н			
П			



City Black



FINIS	SHED		
Size	(mm)		Code
1981	610	35	UCIT20GBI
1981	686	35	UCIT23GBL
1981	762	35	UCIT26GBI
1981	838	35	UCIT29GBI

1981 762 35 UCIT26GGBL

City White

Clear Glass

**FINISHED** 

### City White







ىدى				
FINIS	HED			
Size	(mm)		Code	
1981	610	35	UCIT20WH	
1981	686	35	UCIT23WH	
1981	762	35	UCIT26WH	
1021	272	35	LICIT29WH	

## Vi

	FINIS	HED		
ode	Size	(mm)		Code
CIT20WH	1981	610	35	UCIT20GWH
CIT23WH	1981	686	35	UCIT23GWH
CIT26WH	1981	762	35	UCIT26GWH
CIT29WH	1981	838	35	UCIT29GWH









Black or white painted finish

Style:

5 Ladder style panels

Glazing:

Clear flat safety glass

All glazed doors are constructed with individual panes for added stability

No risk of drilling into glass on glazed doors Construction:

Solid framing and lock blocks

Robust 9mm MDF panels for solid doors

Other:

10mm trimming allowance on bottom rail Suitable for regular door ironmongery Rebated door pairs can be ordered from stock with a short lead time



Metro Black Clear Glass



Metro White



#### Metro Black







Metro White



FINIS	HED		
Size	(mm)		Code
1981	610	35	UMET20BL
1981	686	35	UMET23BL
1981	762	35	UMET26BL
1981	838	35	UMET29BL

Vi

a pocket door system

Vi

FINIS	HED		
Size	(mm)		Code
1981	610	35	UMET20GBL
1981	686	35	UMET23GBL
1981	762	35	UMET26GBL
1981	838	35	UMET29GBL

Vi

			1 11 11 41 4			
m)		Code	Size	(mm)		Code
10	35	UMET20GBL	1981	610	35	UMET20WH
86	35	UMET23GBL	1981	686	35	UMET23WH
62	35	UMET26GBL	1981	762	35	UMET26WH
38	35	UMET29GBL	1981	838	35	UMET29WH

Vi

FINIS	SHED		
Size	(mm)		Code
1981	610	35	UMET20GWI
1981	686	35	UMET23GWH
1981	762	35	UMET26GWH
1981	838	35	UMET29GWH





### **URBAN INDUSTRIAL PAINTED**

#### Finish:

Black or white painted finish

#### Style:

10 industrial style panels

#### Glazing:

Clear flat safety glass

All glazed doors are constructed with individual panes for added stability

No risk of drilling into glass on glazed doors **Construction**:

Solid framing and lock blocks

Robust 9mm MDF panels for solid doors

#### Other

10mm trimming allowance on bottom rail Suitable for regular door ironmongery Rebated door pairs can be ordered from stock with a short lead time





Plaza Black







Add the finishing touch... see page 106



Vi

| Size (mm) | Code | 1981 | 610 | 35 | UPLA20BL | 1981 | 686 | 35 | UPLA23BL | 1981 | 762 | 35 | UPLA26BL | 1981 | 838 | 35 | UPLA29BL |

[Vi]

FINIS	HED			FINI
Size	(mm)		Code	Size
1981	610	35	UPLA20GBL	1981
1981	686	35	UPLA23GBL	1981
1981	762	35	UPLA26GBL	1981
1981	838	35	UPLA29GBL	1981

	FINIS	HED			
	Size	(mm)		Code	
)GBL	1981	610	35	UPLA20WH	
GBL	1981	686	35	UPLA23WH	
GBL	1981	762	35	UPLA26WH	
GBL	1981	838	35	UPLA29WH	




NIS	HED		
ze	(mm)		Code
81	610	35	UPLA20GWH
81	686	35	UPLA23GWF
81	762	35	UPLA26GWH
01	070	7.5	LIDL A 20CM/L

View in our

T: 01283 554197 Contents Page

Vi



## OAK CONTEMPORARY

#### Finish:

Finished oak veneer with real wood grooves

#### Style:

5 ladder style panels

#### Glazing:

Emral/Bela: clear flat safety glass with raised beading

Medina: clear diamond cut safety glass with raised beading

#### Construction:

Solid core construction

#### Other:

Certifire FD30 Fire doors



Add the finishing touch... see page 106



### Tigris Oak











Size (	mm)		Code
1981	533	35	OISI19
1981	610	35	OISI20
1981	686	35	OISI23
1981	762	35	OISI26
1981	838	35	OISI29
2040	626	40	OISI626
2040	726	40	OISI726
2040	826	40	OISI826
1981	533	44	OISI19FD30
1981	610	44	OISI20FD30
1981	686	44	OISI23FD30
1981	762	44	OISI26FD30
1981	838	44	OISI29FD30
2040	726	44	OISI726FD3
2040	826	44	OISI826FD3
2040	926	44	OISI926FD3
Rebat	ed do	or p	airs available
from s	stock	for 3	35mm

Timber veneers are a natural material and variations in the

colour and graining should be

representative only.

expected. Colours depicted are



#### Emral Oak





FINIS	SHED		
Size	(mm)		Code
1981	686	35	OEMR23
1981	762	35	OEMR26
1981	838	35	OEMR29
1981	686	44	OEMR23FD30
1981	762	44	OEMR26FD30
1981	838	44	OEMR29FD30

#### Medina





to order.

FINIS	HED		
Size (	mm)		Code
1981	686	35	OMED23G
1981	762	35	OMED26G
1981	838	35	OMED29G
2040	626	40	OMED626G
2040	726	40	OMED726G
2040	826	40	OMED826G
Rebat	ed do	or p	airs available
from:	stock	for 3	55mm
686/7	62/8	38mı	m sizes.
Glazo	d fira	doo	re are available







FINISHED					
Size	(mm)		Code		
981	610	35	OBEL20		
981	686	35	OBEL23		
981	762	35	OBEL26		
981	838	35	OBEL29		

Bespoke options



Option for PAS 24, see page 116

37



## OAK CONTEMPORARY



Finished oak veneer with MDF grooves

#### Style:

3 ladder style panels

#### Glazing:

Clear flat safety glass with flush beading

#### Construction:

Semi-solid core construction Bi-fold: solid core construction

#### Other:

FD30 Fire doors

All fire doors are solid core construction



Add the finishing touch... see page 106



#### Mistral Oak









statement with a pocket door

Timber veneers are a natural material and variations in the colour and graining should be

expected. Colours depicted are representative only.

Mistral Oak Glazed

FINIS	HED		
Size (	mm)		Code
1981	533	35	OMIS19
1981	610	35	OMIS20
1981	686	35	OMIS23
1981	762	35	OMIS26
1981	838	35	OMIS29
2040	526	40	OMIS526
2040	626	40	OMIS626
2040	726	40	OMIS726
2040	826	40	OMIS826
1981	610	44	OMIS20FD30
1981	686	44	OMIS23FD30
1981	762	44	OMIS26FD30
1981	838	44	OMIS29FD30
2040	726	44	OMIS726FD30
2040	826	44	OMIS826FD30
2040	926	44	OMIS926FD30



Mistral Oak Glazed



Mistral Oak Bi-fold



Bi-folds are easy to install into existing flush linings (without door stop). Supplied ready hinged with pivots, brackets and a sliding track. Please note that the actual bi-fold supplied is slightly smaller than the door size listed, to accommodate tracking.





Size (	mm)		Code
981	686	35	OMIS23G
981	762	35	OMIS26G
981	838	35	OMIS29G
2040	626	40	OMIS626G
2040	726	40	OMIS726G
040	826	40	OMIS826G
Slaze	d fire	doo	rs with
aised	bead	ding	available
oro	lor		

 FINISHED

 Size (mm)
 Code

 1981
 762
 35
 OMISBF26

Mistral Oak Bi-fold is also available in White, see page 79.



View in our Door Visualiser

Option for PAS 24, see page 116





39



Unfinished oak veneer with real wood grooves

#### Style:

7 ladder style panels

#### Glazing:

Clear flat safety glass with raised beading

#### Construction:

Solid core construction

#### Other:

♣ FD30 Fire doors



Add the finishing touch...



Finished available to order

. Bespoke options

VI View in our Door Visualiser

@ Option for PAS 24, see page 116

#### Palomino





1981 686 44 OPAL23FD30 0 1981 762 44 OPAL26FD30 0 1981 838 44 OPAL29FD30 d


UNFINISHED" 
 Size (mm)
 Code

 1981 686 35 OPAL23G

 1981 762 35 OPAL26G

 1981 838 35 OPAL29G
 Glazed fire doors available to order wth clear flat glass.







Ostria

Finished oak veneer

#### Style:

Sirocco: Grooved into MDF with alternate horizontal and vertical veneers

Ostria: horizontal veneers with vertical stiles Chartwell/Blenheim: dark wood inlay Clementine/Spencer: walnut inlay

#### Glazing:

Sirocco & Ostria: clear flat safety glass with flush beading

Blenheim & Spencer: clear flat safety glass with raised beading

Blenheim FD30: is clear flat fire glass

#### Construction:

Semi-solid core construction apart from Clementine & Spencer which are solid core

#### Other:

- Certifire FD30 Fire doors
- ♣ FD30 Fire doors

All fire doors are solid core construction



Bespoke options Option for PAS 24, see page 116

#### Sirocco

FINISHED

Size (mm)

1981 610 35 OSIR20

1981 686 35 OSIR23

1981 762 35 OSIR26

1981 838 35 OSIR29

1981 686 44 OSIR23FD30 🌢

1981 762 44 OSIR26FD30 🌢

1981 838 44 OSIR29FD30 🍑





FINISHED

to order.

Code

1981 686 35 OSIR23G

1981 762 35 OSIR26G

1981 838 35 OSIR29G

Glazed fire doors with

raised beading available



representative only.





Ostria Glazed

Sirocco

FINISHED

Size (mm)

to order.

Code

1981 686 35 OOST23G

1981 762 35 OOST26G

1981 838 35 OOST29G

Glazed fire doors with

T: 01283 554197

raised beading available





1981 838 35 CCHA29

1981 686 44 CCHA23FD30 d

1981 762 44 CCHA26FD30 d

1981 838 44 CCHA29FD30 0

FINISHED

Size (mm)

1981 686 35 CBLE23

1981 762 35 CBLE26

1981 838 35 CBLE29

1981 762 44 CBLE26FD30G 🍑

1981 838 44 CBLE29FD30G

Blenheim

FINISHED

Size (mm)

1981 533 35 CCLE19

1981 533 35 CCLEI9 1981 610 35 CCLE20 1981 686 35 CCLE23 1981 762 35 CCLE26 1981 838 35 CCLE29



FINISHED 1981 686 35 CSPE23 1981 762 35 CSPE26 1981 838 35 CSPE29 Glazed fire doors available to order. 1981 686 44 CCLE23FD30 d 1981 762 44 CCLE26FD30 è

1981 762 44 OOST26FD30 🌢

1981 838 44 OOST29FD30 •



Unfinished & finished oak veneer

#### Style:

Grooved cottage style centre panel

1 Light: clear flat safety glass with etched lines 1 Light FD30: clear fire glass with etched lines and raised beading

#### Construction:

Solid core construction

#### Other:

18mm long edge lippings

#### ♦ FD30 Fire doors

Rebated door pairs can be ordered from stock (not fire doors) with a short lead time.

#### Thames Oak







The grooved centre Clear glass with panel is full door thickness





Thames Oak is

also available in White, see page 73.

etched lines



UNFIN	NISHE	D		FINIS	HED		
Size (	mm)		Code	Size (	mm)		Code
1981	457	35	OTHA16	1981	457	35	VOTHA16
1981	533	35	OTHA19	1981	533	35	VOTHA19
1981	610	35	OTHA20	1981	610	35	VOTHA20
1981	686	35	OTHA23	1981	686	35	VOTHA23
1981	711	35	OTHA24	1981	711	35	VOTHA24
1981	762	35	OTHA26	1981	762	35	VOTHA26
1981	838	35	OTHA29	1981	838	35	VOTHA29
2040	626	40	OTHA626	2040	626	40	VOTHA626
2040	726	40	OTHA726	2040	726	40	VOTHA726
2040	826	40	OTHA826	2040	826	40	VOTHA826
2040	926	40	OTHA926	2040	926	40	VOTHA926
1981	610	44	OTHA20FD30	1981	610	44	VOTHA20FD30
1981	686	44	OTHA23FD30	1981	686	44	VOTHA23FD30
1981	762	44	OTHA26FD30	1981	762	44	VOTHA26FD30
1981	838	44	OTHA29FD30	1981	838	44	VOTHA29FD30
2040	726	44	OTHA726FD30 🍑	2040	726	44	VOTHA726FD30
2040	826	44	OTHA826FD30 🍑	2040	826	44	VOTHA826FD30
2040	926	44	OTHA926FD30 🍑	2040	926	44	VOTHA926FD30



Thames Oak 1 Light (shown finished)



Thames Oak 1 Light FD30






UNFI	VISHE	D		UN	FII	NISHE	D,	
Size (	mm)		Code	Siz	e (	mm)		Code
1981	610	35	OTHA1L20*	198	1	686	44	OTHA1L23FD30
1981	686	35	OTHA1L23	198	1	726	44	OTHA1L26FD30
1981	762	35	OTHA1L26	198	1	838	44	OTHA1L29FD30
1981	838	35	OTHA1L29					
2040	626	40	OTHA1L626					
2040	726	40	OTHA1L726					
2040	826	40	OTHA1L826					
FINIS	HED			*	F	inish	ed a	vailable
1981	686	35	VOTHA1L23		to	o ord	er	
1981	762	35	VOTHA1L26	<b>©</b>	В	espo	ke d	options
1981	838	35	V0THA1L29					
2040	626	40	VOTHA1L626	VI	V	iew i	n ot	ır Door Visualiser
2040	726	40	VOTHA1L726	(₺)	С	ntior	n for	PAS 24,
2040	826	40	VOTHA1L826			ee pa		

45





Unfinished & finished oak veneer Style:

Grooved cottage style panels

#### Glazing:

6 Light: clear flat safety glass 1/2 light: clear flat safety glass with etched lines

#### Construction:

Solid core construction

#### Other:

18mm long edge lippings Rebated door pairs can be ordered from stock (not bi-folds) with a short lead time.



#### Thames Oak 6 Light



2040 726 40 OTHA6L726\*

2040 826 40 OTHA6L826\*

1981 686 35 VOTHA6L23

1981 762 35 VOTHA6L26 1981 838 35 VOTHA6L29

UNFINISHE	D	UNFINI
Size (mm)	Code	Size (m
1981 686	35 OTHA6L23	1981 6
1981 762	35 OTHA6L26	1981 7
1981 838	35 OTHA6L29	1981 8
2040 626	40 OTHA6L626	

UNFI	NISHE	D	
Size (	(mm)		Code
1981	686	35	OTHAVL23
1981	762	35	OTHAVL26
1981	838	35	0THAVL29
FINIS	HED		
1981	686	35	VOTHAVL23
1981	762	35	VOTHAVL26
1981	838	35	VOTHAVL29

### Thames Oak



### Thames Oak Bi-fold



UNFINISHED\* Size (mm) Code 1981 762 35 OTHABF26 Bi-folds are easy to install into existing flush linings (without door stop). Supplied ready hinged with pivots, brackets and a sliding track. Please note that the actual bi-fold supplied is slightly smaller than the door size listed, to accommodate tracking.

www.jbkind.com

#### Finish:

Prefinished oak veneer

#### Style:

Full length vertical grooves

#### Glazing:

Clear flat safety glass with raised beading

#### Construction:

Solid core construction

#### Other:

Certifire FD30 Fire doors



Add the finishing touch...

see page 106



Timber veneers are a natural material and variations in the colour and graining should be expected. Colours depicted are representative only.

\* Finished available to order

. Bespoke options

#### Cherwell



Cherwell Glazed



1981 838 35 VOCHE29 1981 686 44 VOCHE23FD30 🍑

1981 762 44 VOCHE26FD30 è 1981 838 44 VOCHE29FD30 🍑

FINISHED

Size (mm) Code 1981 610 35 VOCHE20

1981 686 35 VOCHE23

1981 762 35 VOCHE26

**Contents Page** 



Panelled doors: finished oak veneer Ledged: unfinished oak veneer

#### Style:

Natural knotty appearance 4 Panel/DX: recessed flat panels Ledged: individual planks fixed with ledges

#### Glazing:

4 Panel: clear flat safety glass DX: opaque flat safety glass

### Construction:

Solid core construction

Rustic Oak DX





#### Rustic Oak 4 Panel



#### Rustic Oak 4 Panel Glazed



### Vi,

FINISHED					
Size	(mm)		Code		
1981	610	35	RODX20		
1981	686	35	RODX23		
1981	762	35	RODX26		
1981	838	35	RODX29		

#### Rustic Oak DX Glazed



Finished available to

Vi View in our Door Visualiser

### Rustic Oak Ledged

Size (mm) Code 1981 610 35 RO4P20

1981 686 35 RO4P23 1981 762 35 RO4P26 1981 838 35 RO4P29

FINISHED



### Back view

FINISHED

1981 762 35 RO4P2TL26





If you wish to create a Ledged and Braced style, the Braces are available separately.

Size (mm) Code 1981 762 35 RODXTL26

Note: 40mm thickness = 20mm plank + 20mm ledge

FINISHED



UNFINISHED \*

1981 686 40 ROLED23 1981 762 40 ROLED26 1981 838 40 ROLED29 LEDGED BRACE PACK (2 PER PACK) 1000 120 15 ROLEDBRPACK

T: 01283 554197

Timber veneers are a natural

material and variations in the colour and graining should be

representative only.

Rustic Oak Ledged (shown finished)

expected. Colours depicted are



Axis: finished oak veneer Rushmore, Snowdon & Nevis: unfinished oak veneer

#### Style:

Recessed flat panels

#### Glazing:

Clear flat safety glass

#### Construction:

Solid core construction

#### Other:

FD30 Fire doors

Rebated door pairs can be ordered from stock (not fire doors or bi-folds) with a short lead time.



### Add the finishing touch...



Axis Oak is also available

White, see page 87.

1981 610 35 VOAXI20 1981 686 35 VOAXI23 1981 762 35 VOAXI26

1981 838 35 VOAXI29 1981 686 44 VOAXI23FD30 4 1981 762 44 VOAXI26FD30 4 1981 838 44 VOAXI29FD3O

Vi FINISHED

#### Axis Oak



Vi, FINISHED

LIMIS	חבט		
Size	(mm)		Code
1981	686	35	VOAXI23G
1981	762	35	VOAXI26G
1981	838	35	VOAXI29G

#### Rushmore Oak





UNFINISHED*					
Size	(mm)		Code		
1981	610	35	ORUS20		
1981	686	35	ORUS23		
1981	762	35	ORUS26		
1981	838	35	ORUS29		
1981	686	44	ORUS23FD30		
1981	762	44	ORUS26FD30		
10.01	272	11	ODLIS20ED30		

Snowdon and Nevis are also

see Montserrat and Cayman on page 93.



is also available
in White, see
page 90.

#### Snowdon





UNFINISHED*						
Size	(mm)		Code			
1981	610	35	OSNO20			
1981	686	35	OSNO23			
1981	762	35	OSNO26			
1981	838	35	OSNO29			
1981	686	44	OSNO23FD30	)		
1981	762	44	OSNO26FD30	)		
1981	838	44	OSNO29FD30	)		

#### Snowdon Bi-fold



listed, to accommodate tracking.

# Nevis






UNFINISHED*	UNFINISHED*				
Size (mm) Code	Size (mm)	C			
1981 762 35 OSNOBF26	1981 686 35	0			
Bi-folds are easy to install into	1981 762 35	0			
existing flush linings (without	1981 838 35	0			
door stop). Supplied ready hinged with pivots, brackets and a sliding track. Please note that the actual bi-fold supplied is slightly smaller than the door size	Finished a to order				

1981	(mm) 686	35	Code ONEV23
1981	762		ONEV26
1981	838	35	ONEV29







Unfinished oak veneer

### Style:

Recessed flat panels

#### Glazing:

Clear flat safety glass

Fuji FD30: clear flat fire glass with raised beading

#### Construction:

Solid core construction

#### Other:

FD30 Fire doors

Rebated door pairs can be ordered from stock (not fire doors or bi-folds) with a short lead time.





Bi-folds are easy to install into existing flush linings (without door stop). Supplied ready hinged with pivots, brackets and a sliding track. Please note that the actual bi-fold supplied is slightly smaller than the door size listed, to accommodate tracking.

The Etna and Fuji

White, see Antigua and Tobago on pages 90 & 91.

#### Etna





Vi	

UNFINISHED*						
Size	(mm)		Code			
1981	610	35	OETN20			
1981	686	35	OETN23			
1981	762	35	OETN26			
1981	838	35	OETN29			
1981	686	44	OETN23FD30 🍑			
1981	762	44	OETN26FD30 🍑			
1981	838	44	OETN29FD30 🌢			



UNFINISHED*						
Size	(mm)		Code			
1981	762	35	OETNBF26			

Eiger





UNFI	NISHE	D*		UNF	NISHE	D*	
Size	(mm)		Code	Size	(mm)		Code
1981	610	35	OEIG20	1981	686	35	OMAT23
1981	686	35	OEIG23	1981	762	35	OMAT26
1981	762	35	OEIG26	1981	838	35	OMAT29
1981	838	35	OEIG29				
1981	686	44	OEIG23FD30 🌢				
1981	762	44	OEIG26FD30 🎍				
1981	838	44	OEIG29FD30 🍑				







Vi

UNFINISHED*						
Size	(mm)		Code			
1981	686	35	OFUJ23			
1981	762	35	OFUJ26			
1981	838	35	OFUJ29			

UNFINISHED\* Code

Size (mm) 1981 686 44 OFUJ23FD30 🌢 1981 762 44 OFUJ26FD30 🌢 1981 838 44 OFUJ29FD30 🌢

UNFINISHED\* 1981 762 35 OFUJBF26

Finished available to

Vi View in our Door Visualiser



Unfinished and finished oak veneer

#### Style:

Derwent, Severn & Churnet: flat recessed panels

Trent & Dove: raised shaped panels

#### Glazing:

Severn: clear flat safety glass

Churnet: diamond leaded safety glass

Dove: clear bevelled safety glass

#### Construction:

Solid core construction

#### Other:

♦ FD30 fire doors

Dove Pairs: rebated meeting stiles, left hand open away



Add the finishing touch...

see page 106

UNFINISHED

FINISHED



#### Derwent



Size (mm)	Code			
1981	610	35	ODER20	
1981	686	35	ODER23	
1981	762	35	ODER26	
1981	838	35	ODER29	

2032 813 35 ODER28 1981 686 44 ODER23FD30 🍑 1981 762 44 ODER26FD30 **6** 1981 838 44 ODER29FD30 🌢

UNFINISHED*							
Size	(mm)		Code				
1981	686	35	OSEV23G				
1981	762	35	OSEV26G				
1981	838	35	OSEV29G				

Severn

#### Churnet



UNFI	NISHE		
Size	(mm)		Code
1981	686	35	OCHUDL2
1981	762	35	OCHUDL2
1981	838	35	OCHUDL29

#### Trent



#### Dove



NFINISHED*						
ize	(mm)		Code			
81	610	35	ODOV20			
81	686	35	ODOV23			
81	762	35	ODOV26			
81	838	35	ODOV29			
INIS	HED					
81	762	35	VODOV26			

#### Dove Pairs



UNFINISHED*				
Size	(mm)		Code	
1981	1219	35	ODOV40	
1981	1372	35	ODOV46	
1981	1524	35	ODOV50	

Finished available to order

## OAK CLASSIC

#### Finish:

Unfinished oak veneer

#### Style:

Eden/Darwen: flat panel with decorative

Mersey: raised shaped panels

#### Glazing:

Clear flat safety glass

#### Construction:

Solid core construction

#### Other:

FD30 Fire doors



Add the finishing touch...

see page 106



#### Eden



Eden and Darwen are also available in White, see Jamaica and Trinidad on page 92.

UNFINISHED*					
Size	(mm)		Code		
1981	610	35	OEDE20		
1981	686	35	OEDE23		
1981	762	35	OEDE26		
1981	838	35	OEDE29		
1981	686	44	OEDE23FD30	9	
1981	762	44	OEDE26FD30	3	
1981	838	44	OEDE29FD30	)	

Timber veneers are a natural material and variations in the colour and graining should be expected. Colours depicted are representative only.





Mersey (shown fiinished)

UNFINISHED*					
Size (	(mm)		Code		
1981	686	35	ODAR23G		
1981	762	35	ODAR26G		
1981	838	35	ODAR29G		

#### Mersey



UNFI	UNFINISHED				
Size	(mm)		Code		
1981	610	35	OMER20		
1981	686	35	OMER23		
1981	762	35	OMER26		
1981	838	35	OMER29		
1981	762	44	OMER26FD30		
1981	838	44	OMER29FD30		

UNFINISHED\* (mm) Code 762 35 OHUM26 838 35 OHUM29

Humber

mm)		Code	Size
610	35	OMER20	1981
686	35	OMER23	1981
762	35	OMER26	
838	35	OMER29	
762	44	OMER26FD30	

Finished available to order

57





Finished oak veneer

#### Style:

Raised shaped panels

#### Glazing:

Clear flat safety glass

### Construction:

Solid core construction

#### Other:

FD30 Fire doors



Add the finishing touch... see page 106

FINISHED

1981 533 35 VSO2P19

1981 610 35 VSO2P20

1981 686 35 VSO2P23

1981 762 35 VSO2P26 1981 838 35 VSO2P29

1981 686 44 VSO2P23FD30 🍑 1981 762 44 VSO2P26FD30 🌢

1981 838 44 VSO2P29FD30 🍑

#### Sherwood



FINIS	FINISHED			FINIS	SHED		
Size	(mm)		Code	Size	(mm)		Code
1981	610	35	VSO4P20	1981	610	35	VSO6P20
1981	686	35	VSO4P23	1981	686	35	VSO6P23
1981	762	35	VSO4P26	1981	762	35	VSO6P26
1981	838	35	VSO4P29	1981	838	35	VSO6P29
1981	610	44	VSO4P20FD30 🎍	1981	686	44	VSO6P23FD30
1981	686	44	VSO4P23FD30 🌢	1981	762	44	VSO6P26FD30
1981	762	44	VSO4P26FD30 🍑	1981	838	44	VSO6P29FD30
1981	838	44	VSO4P29FD30 🍑				

#### Grizedale



	FINIS	HED		
	Size	(mm)		Code
	1981	686	35	VSO6L2P23
	1981	762	35	VSO6L2P26
	1981	838	35	VSO6L2P29
<b>A</b>				

#### Charnwood



### Arden




FINISHED 1981 762 35 VSO6L1P26G 1981 838 35 VSO6L1P29G

### Gisburn



Size (mm) 1981 686 35 VSO10L23G 1981 762 35 VSO10L26G 1981 838 35 VSO10L29G



# WALNUT

Stylish and refined, this naturally dark coloured wood brings warmth and a touch of luxury to modern classic interiors.





Finished walnut veneer

#### Style:

5 ladder style panels, grooved into real wood

#### Glazing:

Clear flat safety glass with raised beading

#### Construction:

Solid core construction

#### Other:

Certifire FD30 Fire doors





#### FINISHED

0120	( /		COGC
1981	610	35	WTIG20
1981	686	35	WTIG23
1981	762	35	WTIG26
1981	838	35	WTIG29
1981	686	44	WTIG23F

1981 686 44 WTIG23FD30 4 1981 762 44 WTIG26FD30 4 1981 838 44 WTIG29FD30 4

### Tigris Walnut





Tigris and Emral are available in Oak and White, see pages 37 & 77.



Laminate versions are available in Light Grey, Dark Grey and Ivory, see pages 15 & 17.









LIMI2	HED		
Size (	(mm)		Code
1981	686	35	WEMR23
1981	762	35	WEMR26

1981 838 35 WEMR29 Glazed fire doors available to order.

. Bespoke options

VI View in our Door Visualiser













Finished walnut veneer

#### Style:

3 ladder style panels, grooved into MDF

#### Glazing:

Clear flat safety glass with flush beading

#### Construction:

Semi-solid core construction


#### Other:

FD30 Fire doors

All fire doors are solid core construction



Add the finishing touch... see page 106



#### Mistral Walnut



Mistral Walnut is available in Oak and White, see pages 39 & 79.



FINISHED





#### Mistral Walnut Glazed








FINISHED				
Size (	mm)		Code	
1981	686	35	WMIS23G	
1981	762	35	WMIS26G	
1981	838	35	WMIS29G	
2040	626	40	WMIS626G	
2040	726	40	WMIS726G	
2040	826	40	WMIS826G	
Glazed fire doors with raised beading available to order.				

Bespoke options



Option for PAS 24, see page 116

65



### PAINTED FINISH



Painted mid-grey and oak colour finishes with vertical grain

#### Style:

Pintado Grey: plain flush

Tate & Louvre: 5 horizontal panels, grooved into MDF

#### Glazing:

Clear flat safety glass with raised beading

#### Construction:

Pintado Grey: semi-solid core construction Tate & Louvre: standard core construction

#### Other:

Certifire FD30 Fire doors

All fire doors are solid core construction

If trimming is required the door edges will need retouching. See website for colour match information.



### Pintado Grey











Tate

	М	
FINISHE	D	
Size (mr	n)	Code

FINISHED				
Size	(mm)		Code	
1981	610	35	GTAT20	
1981	686	35	GTAT23	
1981	762	35	GTAT26	
1981	838	35	GTAT29	
1981	610	44	GTAT20FD30	
1981	686	44	GTAT23FD30	
1981	762	44	GTAT26FD30	
1981	838	44	GTAT29FD30	









Make a atement with

ocket door

system

Pintado Grey

FINISHED							
Size (mm)			Code				
1981	610	35	NGPINT20				
1981	686	35	NGPINT23				
1981	762	35	NGPINT26				
1981	838	35	NGPINT29				
1981	610	44	NGPINT20FD30				
1981	686	44	NGPINT23FD30				
1981	762	44	NGPINT26FD30				
1981	838	44	NGPINT29FD30				

Size (mm)			Code			
1981	686	35	NGPINT23G			
1981	762	35	NGPINT26G			
1981	838	35	NGPINT29G			
Glazed fire doors available						
to order.						

	FINIS	HED				
	Size (mm)					
	1981	686	35			
	1981	762	35			
	1981	838	35			
	Glaze	ed fire	doo	r		
30 🍑	to order.					
30 🍑						
30 🍑						
30 🍑						




Code GLOU23 GLOU26 GLOU29 Vi View in our Door Visualiser Option for PAS 24, see rs available page 116

Matching door pairs cannot be guaranteed

T: 01283 554197





White doors are a wonderful way to brighten up your home, perfect for all interior design themes.





White primed

## Style:

Grooved cottage style centre panel

## Glazing

Clear flat safety glass with raised beading

## Construction:


Semi-solid core construction

## Other:

FD30 Fire doors


All fire doors are solid core construction Rebated door pairs can be ordered from stock (not fire doors) with a short lead time.





Add the finishing touch... see page 106





## **NEW** Thames White Half Light



Thames White is available in Oak, see pages 45 & 46.





Size (mm) Code 1981 610 35 LTHA1L20	
1001 610 75 LTUATION	
1901 010 33 LITIAILZO	
1981 686 35 LTHA1L23	
1981 762 35 LTHA1L26	
1981 838 35 LTHA1L29	
2040 626 40 LTHA1L626	
2040 726 40 LTHA1L726	

2040 826 40 LTHA1L826

View in our Door Visualiser

Option for PAS 24, see page 116

73

Make a tement with oocket door Thames White



## WHITE CONTEMPORARY

## Finish:

White primed

## Style:

Fluted door design

## Glazing:

Clear flat safety glass with raised beading

## Construction:

Solid core construction

## Other:

♦ FD30 Fire doors

Rebated door pairs can be ordered from stock (not fire doors) with a short lead time.





## **NEW** Aria White



Add the finishing touch... see page 106





Vi

PRIM	ED			PRIM	ED		
Size (	(mm)		Code	Size	(mm)		Code
1981	610	35	WARI20	1981	610	35	WARI
1981	686	35	WARI23	1981	686	35	WARI
1981	762	35	WARI26	1981	762	35	WARI
1981	838	35	WARI29	1981	838	35	WARI
1981	610	44	WARI20FD30				
1981	686	44	WARI23FD30				
1981	762	44	WARI26FD30 🌢				
1981	838	44	WARI29FD30 🍑				



L IZII-I				
Size	(mm)		Code	
1981	610	35	WARI20G	
1981	686	35	WARI23G	
1981	762	35	WARI26G	
1981	838	35	WARI29G	

Aria is also available in Black, Oak and Grey, see pages 9, 11 & 13..





75

T: 01283 554197 **Contents Page** 



## WHITE CONTEMPORARY

## Finish:

Finished white

## Style:

5 ladder style panels, grooved into MDF

Clear flat safety glass with flush beading

## Construction:

Standard core construction

## Other:

Certifire FD30 Fire doors

All fire doors are solid core construction Rebated door pairs can be ordered from stock (not bi-fold or fire doors) with a short lead time. Contact us for fire door options.



Add the finishing touch...

see page 106



## Tigris White









Laminate versions are available in Light Grey, Dark Grey and Ivory, see pages 15 & 17.







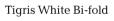


FINIS	HED		
Size	(mm)		Code
1981	610	35	LTIG20
1981	686	35	LTIG23
1981	762	35	LTIG26
1981	838	35	LTIG29
1981	610	44	LTIG20FD30
1981	686	44	LTIG23FD30
1981	762	44	LTIG26FD30
1981	838	44	LTIG29FD30

## Emral White

Emral White







Bi-folds are easy to install into existing flush linings (without door stop). Supplied ready hinged with pivots, brackets and a sliding track. Please note that the actual bi-fold supplied is slightly smaller than the door size listed, to accommodate tracking.





FINIS	HED		
Size	(mm)		Code
1981	686	35	LEMR230
1981	762	35	LEMR260
1981	838	35	LEMR290
Glaze	d fire	doo	rs with rai
bead	ina av	ailab	le to orde

FIN	ISHED		
Siz	e (mm)		Code
198	1 762	35	LTIGBF26

Bespoke options



Option for PAS 24, see page 116

T: 01283 554197 Contents Page



## WHITE CONTEMPORARY

## Finish:

White primed

## Style:

3 ladder style panels, grooved into MDF

## Glazing

Clear flat safety glass with flush beading

## Construction:

Standard core construction

## Other:

FD30 Fire doors

All fire doors are solid core construction FSC® Certified

Rebated door pairs can be ordered from stock (not bi-fold or fire doors) with a short lead time. Contact us for fire door options.



## Mistral White





Mistral White Glazed

Mistral White

Glazed



## Mistral White Bi-fold



Bi-folds are easy to install into existing flush linings (without door stop). Supplied ready hinged with pivots, brackets and a sliding track. Please note that the actual bi-fold supplied is slightly smaller than the door size listed, to accommodate tracking.





è
è
è
<b>O</b>
0 (
0 (



Size (	mm)		Code
1981	686	35	LMIS23G
1981	762	35	LMIS26G
1981	838	35	LMIS29G
2040	626	40	LMIS626G
2040	726	40	LMIS726G
2040	826	40	LMIS826G

11S / 26G 11S826G vith raised to order.

PRIMED

1981 762 35 LMISBF26

Add the finishing touch...
see page 106

Bespoke options

Vi View in our Door Visualiser

Option for PAS 24, see page 116

T: 01283 554197 Contents Page

79





Adelphi/Dominion: white primed Elektra/Lyric/Novello: finished white

## Style:

MDF face with feature grooves

## Glazing:

Dominion: etched flat safety glass with clear rectangular pattern and raised beading

## Construction:

Standard core construction

## Other:

Certifire FD30 Fire doors

FD30 Fire doors

All fire doors are solid core construction FSC® Certified (Adelphi and Dominion only) Rebated door pairs can be ordered from stock (not bi-fold or fire doors) with a short lead time.



Matching door pairs cannot be guaranteed

Bespoke options

## Adelphi



Bi-folds are easy to install into existing flush linings (without door stop). Supplied ready hinged with pivots, brackets and a sliding track. Please note that the actual bi-fold supplied is slightly smaller than the door size listed, to accommodate tracking.



## PRIMED

Size	(mm)		Code	
1981	610	35	LADE20	
1981	686	35	LADE23	
1981	762	35	LADE26	
1981			LADE29	
1981	686	44	LADE23FD30 🍑	
1981	762	44	LADE26FD30 🍑	
1981	838	44	LADE29FD30 🍑	

## PRIMED Size (mm) Code 1981 762 35 LADEBF26

Dominion



М

PRIMED

| Size (mm) | Code | 1981 | 686 | 35 | LDOM23 | 1981 | 762 | 35 | LDOM26 | 1981 | 838 | 35 | LDOM29 | 1981 | 762 | 44 | LDOM26FD30 | 1981 | 1981 | 762 | 44 | LDOM26FD30 | 1981 | 762 | 44 | LDOM26FD30 | 1981 | 762 | 44 | LDOM26FD30 | 1981 | 762 | 762 | 762 | 762 | 762 | 762 | 762 | 762 | 762 | 762 | 762 | 762 | 762 | 762 | 762 | 762 | 762 | 762 | 762 | 762 | 762 | 762 | 762 | 762 | 762 | 762 | 762 | 762 | 762 | 762 | 762 | 762 | 762 | 762 | 762 | 762 | 762 | 762 | 762 | 762 | 762 | 762 | 762 | 762 | 762 | 762 | 762 | 762 | 762 | 762 | 762 | 762 | 762 | 762 | 762 | 762 | 762 | 762 | 762 | 762 | 762 | 762 | 762 | 762 | 762 | 762 | 762 | 762 | 762 | 762 | 762 | 762 | 762 | 762 | 762 | 762 | 762 | 762 | 762 | 762 | 762 | 762 | 762 | 762 | 762 | 762 | 762 | 762 | 762 | 762 | 762 | 762 | 762 | 762 | 762 | 762 | 762 | 762 | 762 | 762 | 762 | 762 | 762 | 762 | 762 | 762 | 762 | 762 | 762 | 762 | 762 | 762 | 762 | 762 | 762 | 762 | 762 | 762 | 762 | 762 | 762 | 762 | 762 | 762 | 762 | 762 | 762 | 762 | 762 | 762 | 762 | 762 | 762 | 762 | 762 | 762 | 762 | 762 | 762 | 762 | 762 | 762 | 762 | 762 | 762 | 762 | 762 | 762 | 762 | 762 | 762 | 762 | 762 | 762 | 762 | 762 | 762 | 762 | 762 | 762 | 762 | 762 | 762 | 762 | 762 | 762 | 762 | 762 | 762 | 762 | 762 | 762 | 762 | 762 | 762 | 762 | 762 | 762 | 762 | 762 | 762 | 762 | 762 | 762 | 762 | 762 | 762 | 762 | 762 | 762 | 762 | 762 | 762 | 762 | 762 | 762 | 762 | 762 | 762 | 762 | 762 | 762 | 762 | 762 | 762 | 762 | 762 | 762 | 762 | 762 | 762 | 762 | 762 | 762 | 762 | 762 | 762 | 762 | 762 | 762 | 762 | 762 | 762 | 762 | 762 | 762 | 762 | 762 | 762 | 762 | 762 | 762 | 762 | 762 | 762 | 762 | 762 | 762 | 762 | 762 | 762 | 762 | 762 | 762 | 762 | 762 | 762 | 762 | 762 | 762 | 762 | 762 | 762 | 762 | 762 | 762 | 762 | 762 | 762 | 762 | 762 | 762 | 762 | 762 | 762 | 762 | 762 | 762 | 762 | 762 | 762 | 762 | 762 | 762 | 762 | 762 | 762 | 762 | 762 | 762 | 762 | 762 | 762 | 762 | 762 | 762 | 762 | 762 | 762 | 762 | 762 | 762 | 762 | 762 | 762 | 762 | 762 | 762 | 762 | 762 | 762 |

1981 838 44 LDOM29FD30 🍑



(O)

Elektra









FINISHED				FINIS	SHED		
Size			Code	Size	(mm)		Code
1981	610	35	LELE20	1981	610	35	LLYR20
1981	686	35	LELE23	1981	686	35	LLYR23
1981	762	35	LELE26	1981	762	35	LLYR26
1981	838	35	LELE29	1981	838	35	LLYR29
1981	686	44	LELE23FD30	1981	686	44	LLYR23FD30
1981	762	44	LELE26FD30	1981	762	44	LLYR26FD30
1981	838	44	LELE29FD30	1981	838	44	LLYR29FD30 🎍

 
 Size (mm)
 Code

 1981
 610
 35
 LNOV20

 1981
 686
 35
 LNOV23

 1981
 762
 35
 LNOV26

 1981
 838
 35
 LNOV29
 1981 762 44 LNOV26FD30 è 1981 838 44 LNOV29FD30 🍑

## WHITE CLASSIC



White primed

## Style:

Flat panels with decorative flush mouldings  $\,$ 

## Glazing:

Clear flat safety glass

Belton Etched: inner etched panel with a clear perimeter

## Construction:

Solid core construction

## Other:

FD30 Fire doors

Rebated door pairs can be ordered from stock (not fire doors) with a short lead time.



Add the finishing touch... see page 106




Vi

PRIMED							
Size (	(mm)		Code				
1981	610	35	SBEL20				
1981	686	35	SBEL23				
1981	762	35	SBEL26				
1981	838	35	SBEL29				
1981	610	44	SBEL20FD30 🍑				
1981	686	44	SBEL23FD30				
1981	762	44	SBEL26FD30				
1981	838	44	SBEL29FD30 🍑				

Belton

## Clear Glazed

Belton



## ۵

## Belton Etched Glazed



PRIMED								
Size	(mm)		Code					
981	610	35	SBEL1L20					
981	686	35	SBEL1L23					
981	762	35	SBEL1L26					
981	838	35	SBEL1L29					

Vi

## Vi

PRIM	ED		
Size	(mm)		Code
1981	686	35	SBEL1LETC23
1981	762	35	SBEL1LETC26
1981	838	35	SBEL1LETC29





## Osborne





Belton (shown painted pale grey)

PRIM	ED		
Size	(mm)		Code
1981	610	35	SOSB20
1981	686	35	SOSB23
1981	762	35	SOSB26
1981	838	35	SOSB29
1981	610	44	SOSB20FD30
1981	686	44	SOSB23FD30
1981	762	44	SOSB26FD30
1981	838	44	SOSB29FD30







White primed

## Style:

Flat panels with decorative flush mouldings

## Glazing:

Clear flat safety glass

## Construction:

Solid core construction

## Other:

♦ FD30 Fire doors

Rebated door pairs can be ordered from stock (not fire doors) with a short lead time.



Add the finishing touch...

see page 106







PRIM	PRIMED					
Size	(mm)		Code			
1981	610	35	SHAR20			
1981	686	35	SHAR23			
1981	762	35	SHAR26			
1981	838	35	SHAR29			
1981	610	44	SHAR20FD30			
1981	686	44	SHAR23FD30			
1981	762	44	SHAR26FD30 🍑			
1981	838	44	SHAR29FD30			



## Catton



PRIMED F					
Size	(mm)		Code	Si	
1981	610	35	SCAT20	19	
1981	686	35	SCAT23	19	
1981	762	35	SCAT26	19	
1981	838	35	SCAT29	19	
1981	610	44	SCAT20FD30		
1981	686	44	SCAT23FD30 🍑		
1981	762	44	SCAT26FD30 🍑		
1981	838	44	SCAT29FD30 🍑		



PRIM	ED		
Size	(mm)		Code
1981	610	35	SCAT3L20
1981	686	35	SCAT3L23
1981	762	35	SCAT3L26
1981	838	35	SCAT3L29



85

T: 01283 554197 **Contents Page** 

Vi





White primed

## Style:

Wide shaker panel design

## Glazing:

Clear flat safety glass

## Construction:

Semi-solid core construction Bi-folds: solid core construction

## Other:

FSC® Certified

Rebated door pairs can be ordered from stock (not fire doors or bi-folds) with a short lead time.



Add the finishing touch... see page 106





## Axis White









Axis White is also available in Oak, see page 51.



Vi

PRIM	PRIMED					
Size	(mm)		Code			
1981	610	35	SAXI20			
1981	686	35	SAXI23			
1981	762	35	SAXI26			
1981	838	35	SAXI29			

Vi
PRIME

PRIM	IED			
Size	(mm)		Code	
1981	686	35	SAXI23G	
1981	762	35	SAXI26G	
1981	838	35	SAXI29G	

PRIM	ED			
Size	(mm)		Code	
1981	762	35	SAXIBF26	

PRIM	Eυ		
Size	(mm)		Code
1981	762	35	SAXIBFG2

Bi-folds are easy to install into existing flush linings (without door stop). Supplied ready hinged with pivots, brackets and a sliding track. Please note that the actual bi-fold supplied is slightly smaller than the door size listed, to accommodate tracking.

Vi View in our Door Visualiser

87 T: 01283 554197 **Contents Page** 





## WHITE SHAKER

## Finish:

White primed

## Style:

Aurora: retro sunshine door

Quartz: geometric hexagonal design

## Glazing:

Aurora: clear or etched flat safety glass

Quartz: clear flat safety glass

## Construction:

Solid core construction

## Other:

FSC® Certified

Rebated door pairs can be ordered from stock with a short lead time

Aurora Etched Glazed is not suitable as a door pair.



see page 106



Size	(mm)		Code
1981	686	35	CAUR23
1981	762	35	CAUR26
1981	838	35	CAUR29

## Aurora



## Aurora Clear





P	R	IM	ΙEΙ	D	
S	iz	е	(n	ım	)

1981 610 35 CAUR20G 1981 686 35 CAUR23G 1981 762 35 CAUR26G

## Aurora **Etched Glazed**



## PRIMED

 Size (mm)
 Code

 1981 686 35 CAUR23ETCG

 1981 762 35 CAUR26ETCG

## Vi View in our Door Visualiser

Add the finishing touch...



## Quartz



PRIN	1ED
Size	(mm)
1981	686

 Size (mm)
 Code

 1981 686 35 CQTZ23

 1981 762 35 CQTZ26

 1981 838 35 CQTZ29

## Quartz Glazed





## PRIMED

Size (mm) Code 1981 686 35 CQTZ23G 1981 762 35 CQTZ26G



White primed

## Style:

Recessed flat panels

## Glazing:

Clear flat safety glass

## Construction:

Solid core construction

## Other:

FD30 Fire doors

FSC® Certified

Rebated door pairs can be ordered from stock (not fire doors or bi-folds) with a short lead time.







## Add the finishing touch... see page 106

Vi

PRIMED



## Rushmore White Glazed



PRIM	ED		
Size	(mm)		Code
981	762	35	CRUSTL26

## Antigua

Vi



Vi

PRIMED

RIM	ED		
ze	(mm)		Code
81	610	35	CANTI20
81	686	35	CANTI23
81	762	35	CANTI26
81	838		CANTI29
81	686		CANTI23FD30
81	762	44	CANTI26FD30
81	838	44	CANTI29FD30

## Tobago



Bi-folds are easy to install into existing flush linings (without door stop). Supplied ready hinged with pivots, brackets and a sliding track. Please note that the actual bi-fold supplied is slightly smaller than the door size listed, to

accommodate tracking.

Tobago FD30 fire door

has raised beading



## Antigua Bi-fold



Tobago Bi-fold



Code CTOBBF26

PRIMED			PRIM	ED	
Size (mn	n)	Code	Size	(mm)	
1981 76	2 35	CANTIBF26	1981	762	35



90 T: 01283 554197 91 www.jbkind.com **Contents Page** 



White primed

## Style:

Recessed flat panels

Jamaica/Trinidad: include decorative muntins

## Glazing:

Clear flat safety glass

## Construction:

Solid core construction

Geo: semi-solid core construction

## Other:

♦ FD30 Fire doors

FSC® Certified

Rebated door pairs can be ordered from stock (not fire doors or bi-folds) with a short lead time.



Add the finishing touch... see page 106



Jamaica, Trinidad, Montserrat and Cayman are also available in Oak, see Eden, Darwen, Snowdon & Nevis on pages 51 & 57.



## Jamaica



PRIM	ED		
Size (	(mm)		Code
1981	610	35	CJAM20
1981	686	35	CJAM23
1981	762	35	CJAM26
1981	838	35	CJAM29
1981	686	44	CJAM23FD30
1981	762	44	CJAM26FD30
1981	838	44	CJAM29FD30 🍑

## Trinidad



PRIM	ED			
Size	(mm)		Code	
1981	686	35	CTRI23	
1981	762	35	CTRI26	
1981	838	35	CTRI29	

## Montserrat



[Vi]	

PRIM	ED		
Size	(mm)		Code
1981	610	35	CMON20
1981	686	35	CMON23
1981	762	35	CMON26
1981	838	35	CMON29
1981	610	44	CMON20FD30
1981	686	44	CMON23FD30
1981	762	44	CMON26FD30
1981	838	44	CMON29FD30 🎍

## Cayman



[Vi]	

Size	(mm)		Code
1981	686	35	CCAY23
1981	762	35	CCAY26
1981	838	35	CCAY29

## Montserrat Bi-fold



PRIMED					
Size (mm)			Code		
1981	762	35	CMONBF26		

Bi-folds are easy to install into existing flush linings (without door stop). Supplied ready hinged with pivots, brackets and a sliding track. Please note that the actual bi-fold supplied is slightly smaller than the door size listed, to accommodate tracking.

PRIMED

Size (mm)

Code

1981 762 35 CCAYBF26

## Geo



Size	(mm)		Code
1981	610	35	SGEO20
1981	686	35	SGEO23
1981	762	35	SGEO26
1981	838	35	SGEO29

PRIM			
Size	(mm)		Code
1981	686	35	SGEO23G
1981	762	35	SGEO26G
1981	838	35	SGEO29G

VI View in our Door Visualiser



## WHITE MOULDED

## Finish:

Cottage: white primed, grained effect Quattro/4 Line Horizontal: white primed, smooth effect

## Style:

Moulded panel

## Glazing:

Clear flat safety glass with flush beading Cottage 1 Light: vertical etched lines

## Construction:

Standard core construction

## Other:

FD30 Fire doors


All fire doors are semi-solid core construction

FSC® Certified

## Add the finishing touch...



## 4 Line Horizontal





## PRIMED SMOOTH Size (mm)

T: 01283 554197

1981	610	35	PAT20
1981	686	35	PAT23
1981	762	35	PAT26
1981	838	35	PAT29
1981	610	44	PAT20FD30 🎍
1981	686	44	PAT23FD30 🍑
1981	762	44	PAT26FD30 🍑
1981	838	44	PAT29FD30 🍑



## PRIMED SMOOTH

Size (	(mm)		Code	
1981	762	35	PAT26G	

Matching door pairs cannot be guaranteed Option for PAS 24, see page 116

## Cottage 5



## Cottage 1 Light





PRIM	PRIMED GRAINED					
Size	(mm)		Code			
1981	610	35	MCOT520			
1981	686	35	MCOT523			
1981	762	35	MCOT526			
1981	838	35	MCOT529			
1981	610	44	MCOT520FD30			
1981	686	44	MCOT523FD30			
1981	762	44	MCOT526FD30 🍑			
1981	838	44	MCOT529FD30 🍑			

## Quattro





PRIMED GRAINED Size (mm)

1981 610 35 MCOT51L20 1981 686 35 MCOT51L23 1981 762 35 MCOT51L26 1981 838 35 MCOT51L29






PRIM	PRIMED SMOOTH					
Size	(mm)		Code			
1981	610	35	QUA20			
1981	686	35	QUA23			
1981	711	35	QUA24			
1981	762	35	QUA26			
1981	838	35	QUA29			
1981	610	44	QUA20FD30 🍑			
1981	686	44	QUA23FD30			
1981	762	44	QUA26FD30			
1981	838	44	QUA29FD30			

PRIMED SMOOTH Size (mm) 1981 686 35 QUA4L23 1981 762 35 QUA4L26

1981 838 35 QUA4L29

(mm)		Code
610	35	QUA20
686	35	QUA23
711	35	QUA24
762	35	QUA26
838	35	QUA29
610	44	QUA20FD30
686	44	QUA23FD30 🍑
762	44	QUA26FD30
070	11	OLIV SOED SO 🍑

**Contents Page** 



White primed grained and smooth effect

## Style:

Moulded panel

## Glazing:

Andorra: etched with clear rectangular pattern

Canterbury 2 Light & Bi-fold:

Grained: etched flat safety glass with clear diamond pattern lines and flush beading

Smooth: clear flat safety glass with flush beading

Canterbury 2 Light FD30: Clear flat fire glass with raised beading

## Construction:

Standard core construction

## Other:

FD30 Fire doors

All fire doors are semi-solid core construction apart from Canterbury 2 Light FD30 which is solid FSC® Certified

PRIMED GRAIN			ED
Size (	mm)		Code
1981	610	35	CAP20
1981	686	35	CAP23
1981	762	35	CAP26
1981	838	35	CAP29
2040	726	40	CAP726
2040	826	40	CAP826
1981	610	44	CAP20FD30
1981	686	44	CAP23FD30
1981	762	44	CAP26FD30
1981	838	44	CAP29FD30
2040	726	44	CAP726FD30 🍑
2040	826	44	CAP826FD30 🍑
2040	926	44	CAP926FD30 🍑

## Caprice



## Canterbury



PRIMI	ED GF	RAIN	ED	
1981	610	35	CAN20	
1981	686	35	CAN23	
1981	711	35	CAN24	
1981	762	35	CAN26	
1981	838	35	CAN29	
2032	813	35	CAN28	
2040	626	40	CAN626	
2040	726	40	CAN726	
2040	826	40	CAN826	
1981	610	44	CANHH20 🍑	
1981	686	44	CANHH23 🍑	
1981	762	44	CANHH26	
1981	838	44	CANHH29 🍑	
2032	813	44	CANHH28	

## 2040 726 44 CANHH726 2040 826 44 CANHH826 2040 926 44 CANHH926 PRIMED SMOOTH

Size (	mm)		Code
1981	610	35	SMCAN20
1981	686	35	SMCAN23
1981	762	35	SMCAN26
1981	838	35	SMCAN29
1981	610	44	SMCANHH20
1981	686	44	SMCANHH23
1981	711	44	SMCANHH24
1981	762	44	SMCANHH26
1981	838	44	SMCANHH29
2032	813	44	SMCANHH28

T: 01283 554197

## Canterbury 2 panel



Canterbury Bi-fold

PRIM	IED GI	RAIN	ED 2 PAN	EL	PRIM	ED GF	RAIN	ED
Size	(mm)		Code		Size	(mm)		Co
1981	457	35	CAN16		1981	762	44	CA
1981	533	35	CAN19		1981	838	44	CA
2040	526	40	CAN526					

## Add the finishing touch... see page 106

Canterbury

2 Light FD30





PRIMED GRAINED				
Size	(mm)		Code	
1981	610	35	CANBF20	
1981	762	35	CANBF26	

## ETCHED GLASS m) Code 62 44 CANGL26FD30 **4** 38 44 CANGL29FD30 **4**

Size (	mm)		Code
1981	686	35	CANGL23
1981	762	35	CANGL26
1981	838	35	CANGL29
2032	813	35	CANGL28
2040	726	40	CANGL72

## PRIMED SMOOTH

CLEA	AR GL	ASS	
1981	686	35	SMCANGLC23
1981	762	35	SMCANGLC26
1981	838	35	SMCANGLC29

## Canterbury 2 Light



Grained

2 Light: Smooth with clear glass



## Canterbury

Glazed Bi-fold



PRIMED GRAINED					
Size	(mm)		Code		
1981	762	35	CANBFGLT26		



## IMPORTANT:

Moulded panel doors are vulnerable to high humidity. Make sure plasterwork etc. has been allowed to dry out sufficiently before storing or fitting the doors in new or refurbished homes.

1981 838 35 CAPAND29



White primed grained and smooth effect

## Style:

Moulded panel

## Glazing:

Faro: clear flat safety glass with flush beading Decima: clear bevelled safety glass with brushed chrome camings and raised perimeter beading Classique: clear flat safety glass with flush beading

## Construction:

Standard core construction

## Other:

FD30 Fire doors

All fire doors are semi-solid core construction, apart from Faro which is solid

FSC® Certified

Classique 6 Light Pairs: rebated meeting stiles, right hand open away

Add the finishing touch...



## Faro

Faro FD30 has clear flat fire glass with

etched lines and

raised perimeter beading.



	ij			
7		٦		
			П	
	-			
		1		
		1		

PRIMED GRAINED							
Size	(mm)		Code				
1981	686	35	CAPFAR23				
1981	762	35	CAPFAR26				
1981	838	35	CAPFAR29				
1981	762	44	CAPFAR26FD30 🎍				
1981	838	44	CAPFAR29FD30 🎍				



1981 686 35 CCAPDEC23 1981 762 35 CCAPDEC26

1981 838 35 CCAPDEC29

## Grained



## Colonist

Colonist

PRIMED GRAINED

1981 610 35 COL20 1981 686 35 COL23 1981 711 35 COL24 1981 762 35 COL26

1981 838 35 COL29

2032 813 35 COL28

2040 626 40 COL626

2040 726 40 COL726

2040 826 40 COL826 1981 610 44 COLHH20 d 1981 686 44 COLHH23 1981 762 44 COLHH26 1981 838 44 COLHH29 2032 813 44 COLHH28 2040 726 44 COLHH726 2040 826 44 COLHH826 2040 926 44 COLHH926

PRIMED SMOOTH

1981 610 35 SMCOL20 1981 686 35 SMCOL23

1981 762 35 SMCOL26

1981 838 35 SMCOL29 2032 813 35 SMCOL28

1981 686 44 SMCOLHH23

1981 762 44 SMCOLHH26 •

1981 838 44 SMCOLHH29

2032 813 44 SMCOLHH28



PRIM	ED GF	RAIN	ED 3 PANEL
Size (	(mm)		Code
1981	457	35	COL16
1981	533	35	COL19
2040	526	40	COL526
PRIM	ED SN	100	TH 3 PANEL
1981	457	35	SMCOL16
1981	533	35	SMCOL19

## Classique



PRIME	D GF	RAIN	ED
Size (	mm)		Code
1981	533	35	CLA19
1981	610	35	CLA20
1981	686	35	CLA23
1981	711	35	CLA24
1981	762	35	CLA26
1981	838	35	CLA29
2032	813	35	CLA28
2040	726	40	CLA726
2040	826	40	CLA826
1981	686	44	CLAHH23 🍑
1981	762	44	CLAHH26
1981	838	44	CLAHH29 🍑

## Classique 6 Light



PRIMED GRAINED 
 Size (mm)
 Code

 1981
 686
 35
 CLAGLS23

 1981
 762
 35
 CLAGLS26

 1981
 838
 35
 CLAGLS29

 2032
 813
 35
 CLAGLS28

## Classique Bi-fold



PRIMED GRAINED 1981 610 35 CLABF20 1981 762 35 CLABF26

## Colonist Bi-fold



PRIMED GRAINED						
Size	(mm)		Code			
1981	762	35	COLBF26			
1981	914	35	COLBF30			

## Classique 6 Light Pairs



PRIMED GRAINED 1981 1220 35 CLAGLSPR40 Bi-folds are easy to install into existing flush linings (without door stop). Supplied ready hinged with pivots, brackets and a sliding track. Please note that the actual bi-fold supplied is slightly smaller than the door size listed, to accommodate tracking.

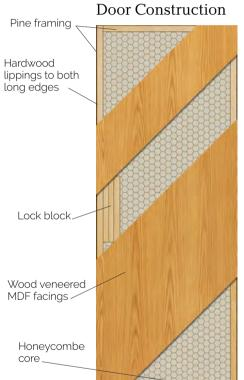


# STAFF ROOM **VENEERED FLUSH** Flexible door solutions for commercial and residential environments.

## What makes our Veneered Flush range great value?

Constructed with a full timber frame (unlike alternatives on the market) both our standard and FD30 veneered flush doors are manufactured to a higher standard, plus they are priced more competitively.

## Veneered Flush Standard



Veneered Flush FD30 **◊** Fire Door Construction





Option for PAS 24 fire resistant flat entrance door sets, see pages 116-117

## **©** Bespoke options:

FD30 glazing service, special sizes and alternative veneers are available to order. See our in-house FD30 Door Glazing video at www.youtube.com/c/JBKindLtd





Fully finished real wood veneers

## Style:

Flush with a vertical grain

## Glazing:

FD30 Glazing Service

## Construction:

Standard core (solid core for FD30) Full timber framed construction

## Other:

Certifire FD30 Fire doors





Option for PAS 24 fire resistant flat entrance door sets, see pages 116-117







Ash



Walnut





	7	2
<b>O</b> _m	Ú	Ð

FINISHED	
Size (mm)	Code
1981 x 610 x 35	MOAK201
1981 x 686 x 35	MOAK231
1981 x 762 x 35	MOAK261
1981 x 838 x 35	MOAK291
2040 x 726 x 40	MOAK726
2040 x 826 x 40	MOAK826
1981 x 610 x 44	KOAK202
1981 x 686 x 44	KOAK232
1981 x 762 x 44	KOAK262
1981 x 838 x 44	KOAK292
1981 x 915 x 44	KOAK302
2032 x 813 x 44	KOAK282
2040 x 626 x 44	KOAK626
2040 x 726 x 44	KOAK726
2040 x 826 x 44	KOAK826
2040 x 926 x 44	KOAK926



1981 x 762 x 35 MASH261 1981 x 838 x 35 MASH291 1981 x 610 x 44 KASH202 1981 x 686 x 44 KASH232 1981 x 762 x 44 KASH262 1981 x 838 x 44 KASH292 1981 x 915 x 44 KASH302 2 1981 x 915 x 44 KASH302 2 2032 x 813 x 44 KASH282 2 2040 x 726 x 44 KASH726 3 2040 x 826 x 44 KASH826 3 2040 x 926 x 44 KASH926 3

FINISHED		FINISHED	
Size (mm)	Code	Size (mm)	Code
1981 x 610 x 35	MWAL201	1981 x 686 x 44	KBEE232
1981 x 686 x 35	MWAL231	1981 x 762 x 44	KBEE262
1981 x 762 x 35	MWAL261	1981 x 838 x 44	KBEE292
1981 x 838 x 35	MWAL291	2040 x 826 x 44	KBEE826
1981 x 686 x 44	KWAL232	2040 x 926 x 44	KBEE926
1981 x 762 x 44	KWAL262		
1981 x 838 x 44	KWAL292		

1
11
VI.

FINISHED	
Size (mm)	Code
1981 x 381 x 35	MSAP131
1981 x 457 x 35	MSAP161
1981 x 533 x 35	MSAP191
1981 x 610 x 35	MSAP201
1981 x 686 x 35	MSAP231
1981 x 711 x 35	MSAP241
1981 x 762 x 35	MSAP261
1981 x 838 x 35	MSAP291
1981 x 915 x 35	MSAP301
2032 x 813 x 35	MSAP281
2040 x 726 x 40	MSAP726
2040 x 826 x 40	MSAP826
2040 x 926 x 40	MSAP926
1981 x 610 x 44	KSAP202
1981 x 686 x 44	KSAP232
1981 x 762 x 44	KSAP262
1981 x 838 x 44	KSAP292 🎍
1981 x 915 x 44	KSAP302
2032 x 813 x 44	KSAP282
2040 x 726 x 44	KSAP726
2040 x 826 x 44	KSAP826
2040 x 926 x 44	KSAP926

Bespoke options

Option for PAS 24, see page 116

## INTERNAL FLUSH FOR PAINT

Finish:

Unfinished ready for painting

Style:

Flush paint grade

Glazing:

FD30 Glazing Service

Glazed Openings: FD30 wired glass (clear fire glass available to order)

Standard core (solid/tube core for FD30)

Other:

Certifire FD30 Fire doors



## Paint Grade Flush Trade Value Plus+





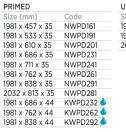
UNFINISHED			
Size (mm)	Code	Size (mm)	Code
1981 x 381 x 35	NPLY131	1981 x 457 x 44	KINT162 🎐
1981 x 457 x 35	NPLY161	1981 x 533 x 44	KINT192 🎍
1981 x 533 x 35	NPLY191	1981 x 610 x 44	KINT202
1981 x 610 x 35	NPLY201	1981 x 686 x 44	KINT232 🎍
1981 x 686 x 35	NPLY231	1981 x 711 x 44	KINT242 🍑
1981 x 711 x 35	NPLY241	1981 x 762 x 44	KINT262 🍑
1981 x 762 x 35	NPLY261	1981 x 838 x 44	KINT292 🍑
1981 x 838 x 35	NPLY291	1981 x 915 x 44	KINT302
1981 x 915 x 35	NPLY301	2032 x 813 x 44	KINT282 🍑
2032 x 813 x 35	NPLY281	2040 x 526 x 44	KINT526 🍑
2040 x 526 x 40	NPLY526	2040 x 626 x 44	KINT626 🎍
2040 x 626 x 40	NPLY626	2040 x 726 x 44	KINT726 🍑
2040 x 726 x 40	NPLY726	2040 x 826 x 44	KINT826 삳
2040 x 826 x 40	NPLY826	2040 x 926 x 44	KINT926 🍑
2040 x 926 x 40	NPLY926		



Flush



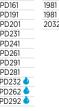




Paint Grade Flush Interior FD30 1 Glazed Opening









Interior FD30 2 Glazed Openings

Paint Grade Flush

Option for PAS 24

fire resistant flat

entrance door sets,





1981 x 762 x 44	KINTT6G26
1981 x 838 x 44	KINTT6G29
2040 x 926 x 44	KINTT6G926

Bespoke options

Option for PAS 24, see page 116

## **FD30 GLAZING SERVICE**



## Glazed FD30 & Part M (mobility) compliant options

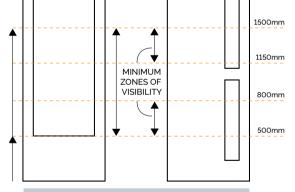
Any of our Warringtonfire Certifire certificated flush door designs can be adapted into an apertured fire door. Our in-house service is prompt and economical, guaranteeing correct assembly. Flush doors with FD30 apertures must be supplied ready glazed to comply with our Certifire certification. Aperture cutting by a third party may invalidate the original door certification.

## Part M Mobility

Type 1G

Building Regulations Part M dictates the requirements for glazed doors in specific locations. The diagram offers general guidance but for specific information, please check the Building Regulations.

Type 8G



Do you need FD30 glazing? Call us for details on Tel: 01283 554197







Type 12G

Type 11G



More aperture dimensions are available, please contact us with your requirements.

# **DOOR HANDLE PACKS** Choose a style to suit your doors and interior

## **Everything you need in one box**

Our handle packs are available in a variety of finishes and styles - from knurled black, smooth light and dark grey satin, to contemporary chrome and stainless steel providing an affordable and quality range of designs.



New designs for 2024

## What's in the box?

All of our handle packs come with a pair of lever handles and three quality ball bearing hinges. Standard latch packs include a mortice latch and strike plate. Privacy latch packs come with a privacy latch, bathroom turn and release and strike plate.

## Standard latch pack

## Privacy latch pack





Please note: Black door handles are supplied with matching black hinges and face plates.

## Fire door hinges

The hinges supplied in our latch packs are not suitable for use with fire doors.

Satin stainless steel fire hinges x 3 SSBHFD30 Matt black fire hinges x 3





## **NEW** Arlington Black

Knurled matt black



## Phoenix Black

Black powder coated soft touch



## Raven Black Matt black



## **NEW** Atlanta

Satin and polished chrome



## **NEW** Miami

Satin and polished chrome



## **NEW** Arlington Satin

Knurled satin stainless steel



## Phoenix Satin

Satin stainless steel



## Raven Polished

Polished stainless steel



## **NEW** Detroit

Satin stainless steel



## 10 Year Guarantee There's a 10 year parts and mechanism guarantee with YEAR all our handle packs.

## Boston

Satin and polished chrome



## Portland

Satin and polished stainless steel



## Austin Dark Grey

Satin dark grey with polished chrome



## Denver Dark Grev

Satin dark grey with polished chrome



## Houston Dark Grey

Satin dark grey with polished chrome



## Dallas

Satin and polished chrome



## Seattle

Satin and polished chrome



## **Austin Light Grey**

Satin light grey with polished chrome



## Denver Light Grey

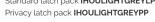
Satin light grey with polished chrome



## **Houston Light Grey**

Satin light grey with polished chrome









**DOOR** 

easy to install

A pocket door system that enables doors to slide conveniently into a wall cavity and save space whilst looking incredibly stylish.

## **Key features:**

- Easy to install\* rigid frame, supplied pre-assembled.
- Fitted in half the time of other brands.
- · Designed for stud and plasterboard.
- · Door is fitted after all installation and decoration has been completed, avoiding any potential damage to the door.
- · Door choice can be changed in the future without structural alteration to the wall.
- · Gives a finished wall thickness of 125mm.
- · Suits door thickness 35mm.
- · Maximum door weight 80Kg.
- · Compatible sliding door hardware available.
- · Available in single and double format.

\*We always recommend using a professional fitter.

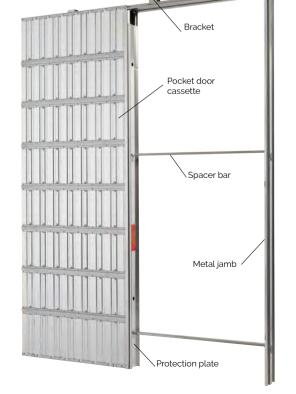




## **Pocket door cassette:**

The cassette structure is made from galvanised steel, with the sides formed from single pieces of pressed steel which is corrugated for complete stability. Transverse ribs fixed to the corrugations further re-enforce the structure and allow fixing of plasterboard direct to the cassette. The internal pocket cavity is protected by a cover during installation. Spacer bars are fixed between the cassette and jamb during installation to ensure the structure remains square.



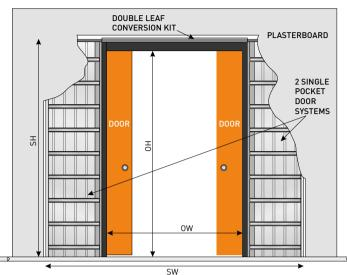


110 T: 01283 554197 www.jbkind.com **Contents Page** 

## **Single Pocket Door**

# PLASTERBOARD SINGLE POCKET DOOR SYSTEM

## **Double Pocket Door**



## Single and Double Pocket Door - Size Guide

	r Size ⁄idual)	Clear Opening Size (walkthrough area)		Structural Opening Size of the Unit		Finished Wall Thickness		
		Single	Double		Single	Double		
Width mm	Height mm	Width (OW)	Width (OW)	Height (OH)	Width (SW)	Width (SW)	Height (SH)	mm
686	1981	650	1300	1970	1425	2742	2075	125
762	1981	740	1500	1970	1625	3142	2075	125
838	1981	800	1600	1970	1725	3342	2075	125
915	1981	890	1800	1970	1925	3742	2075	125

## Single Pocket Door System

Code	Door Size		Code	Door Size	
(mm)	Width	Height	(mm)	Width	Heigh
POCSYSSGL686	686	1981	DBLLEAFKIT686	686	1981
POCSYSSGL762	762	1981	DBLLEAFKIT762	762	1981
POCSYSSGL838	838	1981	DBLLEAFKIT838	838	1981
POCSYSSGL915	915	1981	DBLLEAFKIT915	915	1981

**Double Pocket Door** 

Conversion Kit\*

**IMPORTANT INFORMATION: \*For a double pocket door** you will need to purchase two single pocket door systems and a double leaf conversion kit. eg. 2 x POCSYSSGL686 and 1 x DBLLEAFKIT686

## How to order a Pocket Door System: Your step by step guide

## Step 1

## **Single or Double Pocket Door System**

Use our size guide tables to check your requirements. For a double pocket door, you will need to purchase two single pocket door systems and a double leaf conversion kit.

## Step 2

## Choose your door design

Most of our door designs are suitable for use as pocket doors. However, doors that have raised mouldings and 44mm fire doors are not suitable. Please get in touch if in doubt.

## Step 3

## Timber accessory kits

The pocket door system cannot be installed without an accessory kit. Choose from either white primed

or varnished oak, available in both single and double kits.

## Step 4

## **Door Grooving**

The bottom edge of the door will need to be grooved to fit in the floor guide of a pocket system.

If required, our in-house joinery workshop can pre-groove your doors prior to delivery, for a small charge.

## Step 5

## Optional accessories

Automatic Door Closer: is a self-closing system that enables the door to glide into place automatically after being opened.

Soft-close damper unit: applies a brake making sure that the door moves slowly and smoothly to a close.

## Step 6

## Door furniture

Choose from either a bathroom privacy lock or flush door pull.

## Step 7

## Finding a JB Kind door supplier

Take a look at the Where to Buy section on our website for details of our suppliers.

Once you've chosen a place to purchase from, then just hand over all of your requirements and your doors and pocket systems should be with you in no time!

If you do have any questions, our expert JB Kind team is on hand to help you out, just call 01283 554197 or email info@jbkind.com

## **Pocket Door System Accessories**



## Flush Door Pull Pack

Includes: 2 circular flush pulls and a round finger pull for the door edge

Code	Finish
CIRCPULL	satin stainless steel
MBCIRCPULL	matt black





## Flush Bathroom Door Pack

Includes: turn and release, flush latch, adjustable keep (not shown) and finger pull

Code	Finish
CIRCBATHLOCK	satin stainless steel
MBCIRCBATHLOCK	matt black

## **Timber Accessory Kits**

Available in either white primed or varnished oak, Accessory Kits are required to complete pocket door installation.



## Single pocket door kit (shown in oak)

Includes:  $2 \times \text{cover}$  moulds with brush seals, header cover and jamb with seals

Code	Oak Varnished
SGLVOAC	single pocket door kit
DBLVOAC	double pocket door kit



## Double pocket door kit (shown as white primed)


Includes: 4 x cover moulds with brush seals and 2 x header covers

Code	White Primed
SGLWPRIAC	single pocket door kit
DBLWPRIAC	double pocket door kit

112 <u>www.jbkind.com</u> T: 01283 554197 <u>Contents Page</u> 113

## OUR SERVICES

Need to know more about any of our services or wish to order? Call 01283 554197 or email info@jbkind.com



## **Bespoke Options**

Whether you're self-building, renovating your home, purchasing for a development project or you're an interior design expert, you'll want to take a look at JB Kind's bespoke options. The versatility of our bespoke service is ideal for those special requirements.

Many of our door designs have bespoke options available.

Look out for the icon adjacent to product images.

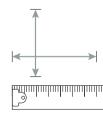
## Make your mark

Perhaps you love one of the designs from our Door Collection but would prefer it in a different timber veneer or painted finish, or maybe you would like to create a style that is completely unique and different?



## Rebated door pairs

A number of door designs held within our stock ranges are suitable for rebating with a short lead time, through our in-house joinery workshop. Please refer to individual product pages.



## Made to measure

There are a wide range of standard door sizes available, however, sometimes you just cannot avoid an awkwardly sized door opening. Many of the doors from our collection can be produced to order as a special size.



## ///

## Bespoke glazing

Whether you prefer a full glazed panel or smaller apertures, there are so many options for a glazed door. Clear, bevelled, diamond cut and etched are some of the most popular glazing types. Let us know what you would like to achieve and we'll advise on the options.



## Fire doors

JB Kind can supply bespoke fire doors, in a wide range of solid and glazed options. Supported by the appropriate accreditations, you can be safe and stylish.

114 <u>www.jbkind.com</u> T: 01283 554197 <u>Contents Page</u> 11

## **PAS 24 Security Doorsets**

## Fully compliant PAS 24 fire resistant flat entrance door sets

We hold our own PAS 24 Enhanced Security and Certifire certification, having developed and tested a fully compliant door leaf. You can be assured that your doorsets will be manufactured to the highest quality - observing and adhering to the most recent performance and legislative requirements.







## **Everything is covered with our PAS 24 Security Fire Doorsets**

- PAS 24 Enhanced Security
- Certifire approved 30 minute fire doors
- Acoustic rated
- Smoke control tested
- Fully assembled flat entrance doorsets
- Certified ironmongery with optional extras
- Flexible design and finish options
- Standard and bespoke sizes
- Matching interior doorsets

PAS 24 FD30











## **Door Design Options**

Choose from a wide range of door designs, a selection of which are shown here:



More design options are available.

If you have an enquiry or would like to find out more about JB Kind's PAS 24 Security and/or Internal Doorset services please visit jbkind.com or contact our Sales team on 01283 554197 or info@jbkind.com.

116 T: 01283 554197 www.jbkind.com **Contents Page** 

# **CHOOSING YOUR DOORS** A guide to choosing your ideal doors

## Responsible Suppliers

## FSC® Certified chain of custody door supplier

We hold our own FSC® chain of custody certification for certain doors within our collection. Chain of custody certification ensures that the systems within our business allow us to track the door from the day we buy it, through to the day we deliver it.

Wherever you see FSC® Certified within a product description that door has been produced from certified materials and other controlled sources.



## **Fire Doors**

As responsible suppliers of fire resistant doors, we ensure that all of our FD30 doors have been tested in accordance with either the British BS476 pt22 or European EN1634-1:2000 standards.

All of our fire doors have a Fire Test Assessment report which is available upon request and outlines in detail exactly what you can and can't do when fitting any door. All glazed fire doors are fitted with fire-rated glass.

**FD30 fire door pairs:** please note that not all FD30 fire doors offered within this brochure are certificated for use as pairs. Please contact us for more information.

For more information on fire doors, including details on Glazed Fire Doors & Part M (Mobility) visibility requirements, log on to <a href="mailto:jbkind.com">jbkind.com</a> or call **01283 554197.** 

## Finding your fire doors

Look out for the oo oo icons that are adjacent to product codes throughout the brochure.

## **Certificated Fire Doors**

Fire doors certificated by Warringtonfire are identified by Certifire FD30 Fire doors. JB Kind's membership of the BWF Fire Door Alliance Scheme supports the promotion of third party certification.





## **Certifications & Memberships**

Our dedication to meeting the highest standards for our customers is illustrated by our continuous achievement of

the UK quality standard to the ISO9001 accreditation and our affiliation to the British Woodworking Federation (BWF)





## Guarantee

We are proud of the quality of our products and use the best materials, manufacturing processes and control systems to ensure a high quality of workmanship. For more information on our product guarantees, please visit jbkind.com

118 <u>www.jbkind.com</u> T: 01283 554197 <u>Contents Page</u> 1

## Things to consider

## **Finish**

Choosing new internal doors involves making a decision on whether they come fully finished or primed/unfinished ready for a top coat of paint or varnish.



Finished

## Door style

Do you know your flush, from your cottage to your panelled? We recommend choosing your favourite style, as it will help narrow down your search.




## **Core construction**

Unfinished

Doors vary in construction and the typical compositions are: **Solid** – a solid centre made from wood-based timber components. Semi-solid – both solid and cellular components

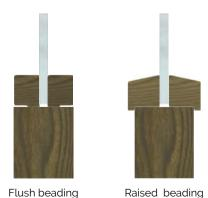
Primed

Standard - a cellular, hollow core that is lighter in weight



## Glazing beads

Many glazed doors have beading (mouldings) that surround the glass panes, sometimes these are flush or raised. We confirm the beading types in our product details.



Raised beading

## How to measure up

To make sure you purchase the right door sizes, take the following measurements.

Door width: measure the top, middle and bottom of the door frame. The widest measurement determines the width of the door.

Door height: measure inside the vertical side of the frame. The longest length determines the height required. Remember to make allowance for any floor covering and fitting tolerances (normally 2-3mm on long edges and top edge).

NB. You can plane door edges slightly to reduce the size. If required, please call us for details of the lipping size.

## Door size conversion chart:

A little help if you need to work out the metric and imperial equivalent for door sizes.

## **Height & Width**

Metric (mm)	Imperial (inches)	Imperial (feet & inches)
1981 x 457	78" x 18"	6'6" x 1'6"
1981 x 533	78" x 21"	6'6" x 1'9"
1981 x 610	78" x 24"	6'6" x 2'0"
1981 x 686	78" x 27"	6'6" x 2'3"
1981 x 711	78" x 28"	6'6" x 2'4"
1981 x 762	78" x 30"	6'6" x 2'6"
1981 x 838	78" x 33"	6'6" x 2'9"
1981 x 915	78" x 36"	6'6" x 3'0"
1981 x 1067	78" x 42"	6'6" x 3'6"
1981 x 1168	78" x 46"	6'6" x 3'10"
1981 x 1220	78" x 48"	6'6" x 4'0"
1981 x 1372	78" x 54"	6'6" x 4'6"
1981 x 1524	78" x 60"	6'6" x 5'0"
2032 x 813	80" x 32"	6'8" x 2'8"
2134 x 915	84" x 36"	7'0" x 3'0"
2040 x 526	80¼" x 20 <sup>11</sup> ⁄16"	6'8¼" x 1'8 <sup>11</sup> ⁄16"
2040 x 626	80¼ x 24 <sup>5</sup> ⁄8"	6′8¼" x 2′0⁵⁄s"
2040 x 726	80¼ x 285⁄8"	6′8¼" x 2′4⁵⁄⁄ε"
2040 x 826	80¼ x 32½"	6'8¼" x 2'8½"
2040 x 926	80¼" x 36¾"	6′8¼" x 3′0 <sup>7</sup> /16"

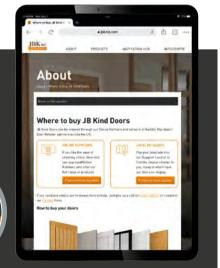
## Where to buy

We do not sell doors direct, instead all our doors can be ordered from approved Online Partners and Builders Merchants / Door Retailer partners across the UK.

Visit the Where to Buy section on jbkind.com or contact us for details of your closest retailer.



Find your nearest retailer at jbkind.com/about/where-to-buy



## **Come and See Our Doors**



With more than 70 doors on display, as well as a double pocket door system and rebated door pair, we welcome visitors from across the UK.

Based in South Derbyshire, conveniently located 10 minutes from the M42, we offer exclusive access to our visitors, on an appointment only basis, Monday to Friday.

We also have supplier partners across the UK with our doors on display, please contact us for details of your closest showroom.

## **BOOK TODAY...**

Please call 01283 554197 to make an appointment or complete our online request form.



Or view our Virtual Showroom tour at jbkind.com/about/door-showroom

## **Get Inspired...**


## **Real home inspiration**

Follow us on instagram for inspirational homes, self builds and renovation projects, news and much more.

See our doors in #realhomes and don't forget to share photos of your projects by tagging us in at #ibkinddoors.









# LAMIN LIBRARY WHITE CLASSIC URBAN INDUST

## Brochures, trends and more

Visit jbkind.com to find lots more information to help you make your door choices. Including information on finishes, sizes and the latest interior trends.

Plus, there are product focus brochures, FAQs, how to advice, videos and our bespoke services are all available for you to browse through.



View our brochures at jbkind.com/brochure

122 <u>www.jbkind.com</u> T: 01283 554197 <u>Contents Page</u> 13

## **Essential Door Care & Maintenance Advice**

The principal enemy of timber doors is excess exposure to moisture or dryness. Having left our custody, we have no control over the conditions to which they are subjected and to avoid any subsequent cause for disappointment, we strongly advise the following advice is heeded. If suitable care and treatment is not taken to prevent the free passage of moisture either into or out of the wooden door, stresses within timber may be released resulting in movement or distortions such as swelling, shrinking. warping, splitting, twisting or even discolouration. We are unable to accept any liability for any failings where they have arisen due to the free passage of moisture.

## Storage

Upon receipt, check your doors carefully for condition and suitability, as claims made later may not be considered. Please store doors laid flat, fully supported off the floor with at least three full width bearers of the same dimension in a dry fully ventilated area, with protective packaging intact. Doors supplied unfinished should be thoroughly sealed on all faces and edges prior to the commencement of any ioinery work, although first sizing them may be to advantage. We recommend that veneered doors are sealed using Manns Extra Tough Interior Varnish or Manns Door oil

## Wood finishes

There are numerous brands on the market and we fear many are formulated to achieve a low market price rather than quality. We have tested Manns Extra Tough Interior Varnish and Manns Door Oil which have produced excellent results. For this reason we strongly recommend the use of one of these two finishes to help protect the guarantee. Either of these two finishes will provide a lasting seal between component parts. Good quality solvent or acrylic finishes may be used, but check they are suitable for use with timber laminates or veneers. Follow the treatment manufacturer's instructions carefully and avoid over applying the treatment, particularly the first coat.

We recommend keeping a copy of the claims made for the product in the event it fails to perform. It is vital all finishing systems are applied equally to both sides and edges at the same time. Rapid changes in ambient moisture are extremely detrimental especially when unbalanced.

Natural oils such as Danish oil, tung oil and linseed oil are not suitable for use with any of our products. These solutions are penetrating oils and are not suitable for use with veneered doors. The application of a base coat stain or paint primer alone is not deemed to form a seal. Failures related to treatment will be assessed based on their application and the claims made by their manufacturer.

## Installation

Check the door for suitability prior to commencing work. Claims made later may not be considered. When trimming doors, reduce them equally and not excessively from the top and bottom for height, to the hanging edge only for the width, if minimal, but equally with the meeting edge if a greater amount is necessary.

Recesses for hinges (3 No. 75mm internal, 3 No. 100mm external) and mortises for latch/ locks etc. should be cut to the minimum recommended sizes. Panel door rail joints will be significantly weakened if mortises are located there. On completion remove doors, taking off all ironmongery and treat every cut/untreated surface liberally with a number of coats of an appropriate treatment before finally refitting. Remember to pay attention to all edges of your door, particularly any exposed end grain where the propensity for moisture is much greater.

## Installation - Fire doors

When fitting our FD30 fire doors, please note that there are strict limitations about how much they can be trimmed and these must not be exceeded. Ironmongery used in the installation of fire doors must be strictly in accordance with the door's certification and appropriate for use with a fire door

## Internal door specific

We strongly advise against the installation of all types of timber doors into a building with recent plastered or screeded areas. Wet sites with enclosed unheated buildings represent extremely detrimental environments and must be thoroughly dry, without condensation, before doors are introduced. Even our Finished doors should not be exposed to inappropriate damp site conditions.

## External door specific

Even in times past, it was never advisable or intended that timber entrance doors be fully exposed to the worst elements of our climate. even if well coated. A South / South Westerly elevation is the worst direction for the prevailing weather and exposure to the hottest sun which can seriously degrade external doors.

We recommend they are set back from the front face of the building or covered by a canopy or porch way projecting not less than about 1.5m, regardless of elevation. Always fit with a suitable weatherboard regardless of frame cill type fitted, to prevent droplets of moisture hanging from the door bottom.

Future maintenance is most important to retain good appearance over many years and we recommend washing down with warm water and detergent every two to three years

## **Quality standards**

All external and internal doors are supplied in accordance with BS EN 942:2007 "Timber in Joinery General Classification of Timber Quality", BS 5278:1976/EN25:1975 "Doors measurement of Dimensions and of Defects of Squareness of Door Leaves" and BS EN 951:1999 "Door leaves. Method for measurement of height, width thickness and squareness".

Any claims against warranty relating to manufacture will be assessed strictly in accordance with the criteria contained within.

Any claims against warranty relating to storage, handling or installation of any of our doors will be assessed against guidelines contained within BS8000 part 5:1990 and British Standard Code of Practice CP151, JB Kind Terms and Conditions of Trading apply.

To comply with building regulations all our pre-glazed doors meet the requirements of the British standards

## IMPORTANT

Wood is a natural material and variations in colour and graining should be expected. Note: With door pairs we cannot guarantee an exact

## For a perfect finish...

Applying a quality finish to your internal doors ensures their long term appearance and performance.

We recommend the following finishing products that have been tested on our unfinished oak internal doors with excellent results

Please refer to www.wood-finishesdirect.com for more information and to purchase these products directly.

All-in-one solvent based, hard wax oil that dries to a natural, clear matt finish.





Clear, water based acrylic varnish that is ideal for wooden doors.



## Door Visualiser

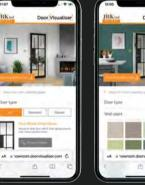
## Making it easier to choose your doors

The Door Visualiser is the UK's first online door visualisation tool and it's exclusive to JB Kind!

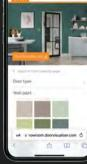
This innovative tool will help you try out more than 70 of our most popular door designs in a choice of room settings. Tweak each room style to suit your own personal taste by changing the wall colours and flooring, then save and share your favourite pictures.

The perfect way to try before you buy!

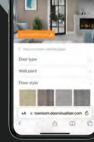




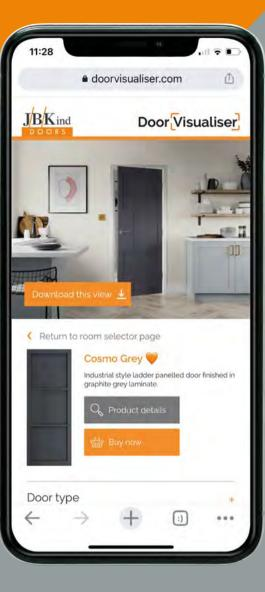




Paint the walls



Change the flooring



Scan the QR code and start choosing your new doors





124 www.jbkind.com



Follow our doors

f  $\bigcirc$  P  $\times$  in

JB Kind Limited
Portal Place, Astron Business Park,
Hearthcote Road, Swadlincote,
Derbyshire DE11 9DW
T: 01283 554197
E: info@jbkind.com

