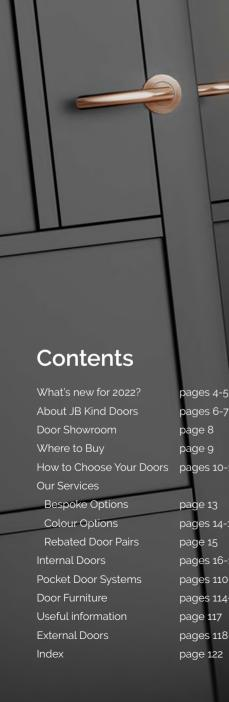
DOOR COLLECTION 2022 Statistics of BK ind

OORS

D

www.jbkind.com

. 0.



DAK

LAMINATES

PAINTED FINISH

WHITE

DOOR HANDLE PACKS

EXTRE

Welcome

Our 2022 Door Collection includes all the designs you've come to know and trust, plus some exciting new door styles too!

Our incredibly popular Urban Industrial range has expanded (p16-25), thanks to its ubercontemporary style, robust construction and value for money. Whether you choose them in black or white, the new Civic and Plaza door designs are perfect for the modern home.

If you're looking for something a little different our striking new Quartz design (p95) really does have the wow factor - or keep things modern and simple with our new 4 Line Horizontal (p105).

Whatever your style and budget, from spacesaving pocket door systems to easy-to-maintain Laminate doors, we'll have the door solution to suit your needs.

This brochure has clickable links to help you find what


pages 6-7 page 8 page 9 How to Choose Your Doors pages 10-11 page 13 pages 14-15 page 15 pages 16-109 pages 110-113 pages 114-116 page 117 pages 118-121 page 122

Architects, Specifiers and Designers

Our dynamic door designs offer undeniable value as well as compliance with a wide range of UK and European industry standards.

From fire protection and thermal insulation to renewable resources and disabled access, you can rely on JB Kind to provide the quality standards you need. We have recognised third party accreditation from schemes such as Certifire and FSC® chain of custody.

If you have any questions or need some expert advice, don't hesitate to call us on 01283 554197.



Urban Industrial







See pages 78-109



Laminate Doors

See pages 62-71

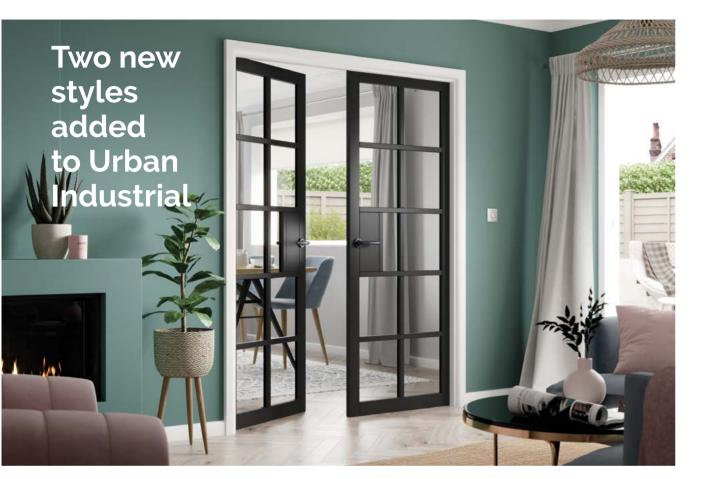
Oak Doors

See pages 26-55





What's new for 2022?





4 Line Horizontal

We've kept it simple with our new 4 Line Horizontal door.

Its contemporary style offers an excellent quality, entry level smooth moulded skin door. Primed and ready for painting with matching glazed and FD30 fire door options too. See page 105.

Chic and creative - the Quartz!

The Quartz's striking hexagonal design oozes complex creativity with a classy yet laid back labyrinthian design.

Choose from solid and glazed options that are ready primed, waiting for your choice of paint finish. See page 95.



Door Visualiser

Pop over to our brand new Door Visualiser, the first ever online visualisation tool just for internal doors

Have fun trying out our most popular door designs

in a choice of three contemporary room settings.

Tweak the room style to suit your own personal

taste by changing the wall colours and flooring. Save and share your favourite pictures to help

Inspiration Hub

perfect place to help inspire your door choice and spark some creativity!

There are real life case studies, customer inspired project images, a large lifestyle gallery as well as the latest trends and tips.



View our Inspiration Hub at jbkind.com/inspiration



JRBAN INDUSTRIAI

AMINATES

PAINTED FINISH

T: 01283 554197

Coming soon...

that is exclusive to JB Kind!

inspire your door choice.

Helping you #chooseyourdoors

Industrial style inspired interiors are

the latest go to trend in home design.

Linking functional industrial elements with comfortable modern living to

Our Urban Industrial range has seen unprecedented demand which is why

we've added 8 new design options to this uber-contemporary door collection.

The new 6 panel Civic and 10 panel

Plaza designs, like our existing industrial interior doors, benefit from robust

guality construction and are available

pre-finished in both black and white.

See pages 18-21.

create the perfect home!

URBAN INDUSTRIAL

WALNUT

AMINATES

PAINTED FINISH

We've a rich heritage in timber products





Over 150 years and we're still going strong!

JB Kind's business has always diversified and moved with the times, including manufacturing goods for the military during both World Wars and more recently timber pallets.

In 1983, JB Kind introduced a new line of business, a door division! Offering a new and innovative approach to supplying affordable, guality door designs proved so successful, the business turned exclusively to doors in 2007 and we haven't looked back since!



Today, we offer more than just doors

At our purpose built head office and distribution centre in Derbyshire, we offer a number of different door related products and services.

Whether you require tailor made bespoke doors in a different design or size, pre-assembled internal doorsets or a professional spray paint finish service in any colour you like - we can help.

Space saving pocket door systems that are easy to install and an attractive selection of handle packs that include everything you need to fit a door, are also available.

In-house Joinery service

Our team of experienced joiners offer a range of services related to door installation. These include, glazing FD30 fire doors and rebating doors into pairs.

Certifications & Memberships

Our dedication to meeting the highest standards for our customers is illustrated by our continuous achievement of the UK quality standard to the ISO9001 accreditation. In addition, we are affiliated to the British Woodworking Federation (BWF) and Timber Research and Development Association (TRADA) which together set the industry standards for the supply of wood products into the UK.

Look for FSC[®] certified products

FSC[®] Certified chain of custody door supplier

We hold our own FSC[®] chain of custody certification for certain doors within our collection. Chain of custody certification ensures that the systems within our business allow us to track the door from the day we buy it, through to the day we deliver it. Wherever you see FSC® Certified within a product description that door has been produced from certified materials and other controlled sources.



Like to know more about our history? Visit jbkind.com/about/history







FSC

FSC[®] C01321

URBAN INDUSTRIAL

DAK

NTED F



URBAN INDUSTRIAI

DAK

AMINATES

PAINTED FINISH

Get Inspired...

The history of JB Kind

EXTREI

The largest display of JB Kind doors in the UK

At our showroom we welcome visitors from across the UK to view the largest range of JB Kind doors in the country.

From architects and specifiers, to developers, self builders and renovators. we offer exclusive access to the showroom, Monday to Friday on an appointment only basis.

Based in Swadlincote, South Derbyshire, JB Kind's showroom is conveniently

located just 10 minutes from either junction 11 or 13 on the M42.

You will be able to view more than 70 doors on display from our latest and most popular door ranges, as well as a double pocket door system, a working bi-fold door and rebated door pair.

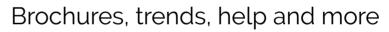
We have many partners throughout the UK with our doors on display, so please consult us for the closest to you or visit our online Supplier Locator.

> View our Virtual Showroom tour at -b jbkind.com/about/door-showroom

BOOK TODAY... Please call 01283 554197







Visit jbkind.com to find lots more information to help you make your door choices. Including information on finishes, sizes and the latest interior trends.

APPROVED

JBK ind

Plus, there are product focus brochures, FAQs. How to advice and videos and our bespoke services are all available for you to browse through.



Ready to buy?

We don't sell doors direct, instead all our doors can be ordered from Builders Merchants and Door Retailer partners across the UK, as well as via our approved Online Partners.

Just go to the Where to Buy section on jbkind.com and search our Supplier Locator to find your closest retailer, as well as links to our Online Partners.



T: 01283 554197

Find your nearest retailer at jbkind.com/about/where-to-buy



in 🕞

Follow us on social media for inspirational

Social media

 \mathbf{O}

0

Did vou know

URBAN INDUSTRIAL

WALNUT

AMINATES

AINTED FINISH

www.jbkind.com

How to choose your doors



Measuring up

To make sure you purchase the right door sizes, take the following measurements.

Door width: measure the top,

middle and bottom of the door frame. The widest measurement determines the width of the door. Door height: measure inside the vertical side of the frame. The longest length determines the height required. Remember to make allowance for any floor covering and fitting tolerances (normally 2-3mm on long edges and top edge).

NB. You can plane door edges slightly to reduce the size. If required, please call us for details of the lipping size.



Door size conversion chart:

A little help if you need to work out the metric and imperial equivalent for door sizes.

Height & Width	I
----------------	---

neight a whith		
Metric (mm)	Imperial (inches)	Imperial (feet & inches)
1981 x 457	78" x 18"	6'6" x 1'6"
1981 x 533	78" x 21"	6'6" x 1'9"
1981 x 610	78" x 24"	6'6" x 2'0"
1981 x 686	78" x 27"	6'6" x 2'3"
1981 x 711	78" x 28"	6'6" x 2'4"
1981 x 762	78" x 30"	6'6" x 2'6"
1981 x 838	78" x 33"	6'6" x 2'9"
1981 x 915	78" x 36"	6'6" x 3'0"
1981 x 1067	78" x 42"	6'6" x 3'6"
1981 x 1168	78" x 46"	6'6" x 3'10"
1981 x 1220	78" x 48"	6'6" x 4'0"
1981 x 1372	78" x 54"	6'6" x 4'6"
1981 x 1524	78" x 60"	6'6" x 5'0"
2032 x 813	80" x 32"	6'8" x 2'8"
2134 x 915	84" x 36"	7'0" x 3'0"
2040 x 526	80¼" x 20 ¹¹ /16"	6'8¼" x 1'8 ¹¹ ⁄16"
2040 x 626	80¼ x 245∕́́́́́8"	6'8¼" x 2'05⁄8"
2040 x 726	80¼ x 285∕́s"	6'8¼" x 2'45⁄8"
2040 x 826	80¼ x 32½"	6'8¼" x 2'8½"
2040 x 926	80¼" x 36 ⁷ /16"	6'8¼" x 3'0 ⁷ /16'

STEP 1

Choose your preferred door style

Browse through and select your favourite door designs, colours and finishes. Not forgetting, a matching glazed partner, should you wish to add some extra light.

STEP 2

Check the sizes available

If one of our standard door sizes does not fit your requirements, check if a special size can be ordered through our Bs Bespoke Options service, page 12.

STEP 3

Consider how the doors will be fitted

- Do you need any door pairs? If so, take a look at our Door Pair rebating service page 15.
- Would a Pocket Door System help create some extra space? Ideal for renovation and new build projects, see pages 110-113.
- Will you require any fire doors? Most of our door designs offer an FD30 fire door option. See below.
- Ensuites, wardrobes and cupboards often require a space saving solution. Consider a matching bi-fold option, pocket door system or invest in some sliding door tracking.

Fire Doors

Fire doors are a serious business, and that's why we invest our time, energy and money to ensure that we have one of the most comprehensive, and certified, collections of fire doors in the UK.

As responsible suppliers of fire resistant doors, we ensure that all of our FD30 doors have been tested in accordance with either the British BS476 pt22 or European EN1634-1:2000 standards. All of our fire doors have a Fire Test Assessment report which is available upon request and outlines in detail exactly what you can and can't do when fitting any particular door. All fire doors are glazed with fire-rated glass.

FD30 fire door pairs: please note that not all FD30 fire doors offered within this brochure are certificated for use as pairs. Please contact us for more information.

For more information on fire doors, including details on Glazed Fire Doors & Part M (Mobility) visibility requirements, log on to jbkind.com or call 01283 554197.

STEP 4

Pick the right handle

A stylish handle really does finish off a door. Take a look at our Door Handle Packs. pages 114-116, supplied with everything you need to fit a door.

STEP 5



JB Kind's doors can be purchased through Builders Merchants and Door Retailer partners across the UK, any of which will be happy to provide a quote. Either call us on 01283 554197 for details of your local supplier or visit our online Supplier Locator at jbkind.com.

Alternatively you can Buy Online via one of our approved Online Partners and your doors will just be a click away.

EXTERNAL EXTREME

Finding your fire doors

Look out for the e or e icons that are adjacent to product codes throughout the brochure.

For a more detailed breakdown of the fire door options by range. See our online 'At a Glance Guide' that shows the standard stock and bespoke options for both solid and glazed FD30 fire doors, at jbkind.com/info-centre/ fire-doors

Certificated Fire Doors

Fire doors certificated by Warringtonfire are identified by Certifire FD30 Fire door. JB Kind's membership of the BWF Fire Door Alliance Scheme supports the promotion of third party certification.



AMINATES

AINTED FINISH

T: 01283 554197



PAINTED FIN

Need to know more about any of our services or wish to order? Call 01283 554197 or email info@jbkind.com

Bs Bespoke Options

Whether you're self-building, renovating your home, purchasing for a development project or you're an interior design expert, you'll want to take a look at JB Kind's bespoke options. The versatility of our bespoke service is ideal for those special requirements.

Many of our door designs have bespoke options available. Look out for the Bs icon adjacent to product images.





Make your mark

Perhaps you love one of the designs from our Door Collection but would prefer it in a different timber veneer or painted finish, or maybe you would like to create a style that is completely unique and different?





jbkind.com/products/bespoke-door-options

Made to

There are a wide range of standard door sizes available, however, sometimes you just cannot avoid an awkwardly sized door opening. Many of the doors from our collection can be produced to order as a special size.



Bespoke glazing

Whether you prefer a full glazed panel or smaller apertures, there are so many options for a glazed door. Clear, bevelled, diamond cut and etched are some of the most popular glazing types. Let us know what you would like to achieve and we'll advise on the options.



Fire doors

JB Kind can supply bespoke fire doors, in a wide range of solid and glazed options. Supported by the appropriate accreditations, you can be safe and stylish.

JRBAN INDUSTRIAI

WALNUT

LAMINATES

PAINTED FINISH

measure



Grey

Anthracite

7016

RAL

Quattro in

Colour Options Paint Service

All the colours of the spectrum

Bring colour to your home and make a style statement by painting your doors any colour you like!

Painting doors can be fiddly and time consuming, so let us take the hassle away and arrange for your doors to be professionally spray painted prior to delivery. All you have to do is tell us your preferred RAL Classic colour and we will do the rest.

Our White Classic and White Moulded door ranges are suitable for this service – look out for the 🎇 icon as you browse through the brochure.

BENEFITS

Save time

URBAN INDUSTRIAI

DAK

WALNUT

AMINATES

PAINTED FINISH

Ë

DOOR

EXTREN

EXTERNAL

14

No need to prepare (de-nib/sand) doors prior to painting and paint several coats on each side, allowing for drying time too!

Perfect finish Cost saving Eliminate the cost of Spray painting gives a smooth factory finish purchasing paint and equipment, plus labour without brush marks if you employ someone or uneven coverage. to do the job for you.

Beige Grey 7030 Stone Grey 1019 in RAL in RAL Glazed Ripple (

Colour choice

You really can have any colour on the RAL Classic spectrum. Even if you would like to paint your doors a shade of white, we will ensure they have the perfect finish.

Most popular RAL colours

The RAL Classic colour chart offers many different shades, so you should be able to find your perfect hue. As a guide, here are some of our customers favourites and you'll see that shades with a grey undertone are currently very popular.





6004 Blue Green

7003 Moss Grev 7016 Anthracite Grev



5008 Grey Blue





5011 Steel Blue 9005 Jet Black

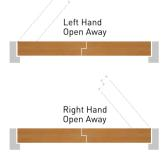
Note: Our painting service typically takes 3-4 weeks including delivery. Touch up kits are available to order. Colours shown are representative only. Please be aware that the appearance of RAL colours can vary depending on the absorbency level of the door face. Subject to terms and conditions.



Rebated Door Pairs

If you would like to fit a first-class door pair, we would recommend considering Rebated Meeting Stiles. Rebating means removing a section along the vertical edge of each door where they meet to allow them to fit snugly together, eliminating the small gap that you would see with square meeting stiles (two doors fitted side by side).

A number of door designs held within our stock ranges are suitable for rebating with a short lead time (see table below). This service is offered through our in-house joinery workshop. If your preferred door type is not listed, please check if our Bespoke Options service is available, as they could be made to order.



Do Ran Urb Oak Oak Oak Oak Wal Wh Wh Wh Wh



ors that can be re	bated into a pair from stock
nge	Door Designs
ban Industrial	All door designs
k Contemporary	Tigris Oak & Medina (sizes: 686 & 762mm)
ık Classic	Dove Pairs (ready rebated)
ık Shaker	All door designs (except fire doors & bi-folds)
ık Cottage	Thames + glazed partners (except fire doors & bi-fold)
alnut	Axis
hite Classic	All door designs (except fire doors)
hite Contemporary	All door designs (except Ripple)
	Contact us for fire door options
hite Shaker	All door designs (except fire doors & bi-folds)
hite Moulded	Classique 6 Light Pairs (ready rebated)

I LAMINATES W.

URBAN INDUSTRIAL

URBAN INDUSTRIAL

OAK

WALNUT

LAMINATES

PAINTED FINISH

WHITE

DOOR HANDLE PACKS

EXTERNAL EXTREME

Combining the cool appeal of the urban landscape with the stylish lines of modern living





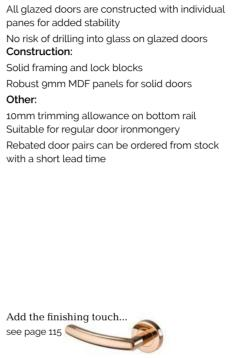
	1		÷		-		
-FINIS	HED		PRE-	FINISI	HED		
(mm)		Code	Size	(mm)		Code	
610	35	UCIV20WH	1981	610	35	UCIV20G	W
686	35	UCIV23WH	1981	686	35	UCIV23G	WH
762	35	UCIV26WH	1981	762	35	UCIV26G	W
838	35	UCIV29WH	1981	838	35	UCIV29G	W

		₩C arG		c Black ss
			t	
			I	
FINISH	Code	FINISH		Code



hite	C
_	

PRE-	FINIS	HED		PRE-	FINIS	HED	
Size	(mm)		Code	Size	(mm)		Code
1981	610	35	UCIV20WH	1981	610	35	UCIV20GWH
1981	686	35	UCIV23WH	1981	686	35	UCIV23GWH
1981	762	35	UCIV26WH	1981	762	35	UCIV26GWH
1981	838	35	UCIV29WH	1981	838	35	UCIV29GWH





T: 01283 554197



Finish:

Style:

Glazing:

Black or white painted finish

6 industrial style panels

Clear flat safety glass

URBAN INDUSTRIAL

OAK

WALNUT

LAMINATES

PAINTED FINISH

WHITE

DOOR HANDLE PACKS

EXTERNAL EXTREME

Civic Black Clear Glass

Add the finishing touch. see page 115 🤇

URBAN INDUSTRIAI

OAK

WALNUT

_AMINATES

PAINTED FINISH

DOOR HANDLE PACKS

EXTERNAL EXTREME

WHITE



Finish:

Black or white painted finish

Style:

10 industrial style panels

Glazing:

Clear flat safety glass All glazed doors are constructed with individual panes for added stability

No risk of drilling into glass on glazed doors Construction:

Solid framing and lock blocks Robust 9mm MDF panels for solid doors Other:

10mm trimming allowance on bottom rail Suitable for regular door ironmongery Rebated door pairs can be ordered from stock with a short lead time



NEW Plaza Black



1981 838 35 UPLA29GBL

Add the finishing touch
see page 115





NEW Plaza White

NEW Plaza

White			Cle	ar C	alas	SS	
-	in,	-	1				
-							
					Ť		-
	L						
	ļ			I.	-	_	-
	h			-			
	1		ľ				
	1				1		
	1						
	Ì						
	1						
				EINIC			
PRE-FINISI Size (mm)		Code		FINIS			
Size (mm)		Code	Size	(mm)		Code	POGW
	35	UPLA20WH	Size 1981	(mm)	35		
Size (mm) 1981 610	35		Size	(mm) 610	35 35	Code UPLA2	3GW



City Black Tinted Glass

PRE-FINISHED

City White

Clear Glass

Size (mm) Code 1981 762 35 UCIT26GGBL



Finish:

Black or white painted finish

City Black

PRE-FINISHED

 Size (mm)
 Code

 1981
 610
 35
 UCIT20BL

 1981
 686
 35
 UCIT23BL

 1981
 762
 35
 UCIT26BL

1981 838 35 UCIT29BL

Style:

Art deco style panels **Glazing**:

Clear flat safety glass

City Black is also available with tinted glass All glazed doors are constructed with individual panes for added stability

No risk of drilling into glass on glazed doors

Construction:

Solid framing and lock blocks Robust gmm MDF panels for solid doors **Other:**

10mm trimming allowance on bottom rail Suitable for regular door ironmongery Rebated door pairs can be ordered from stock with a short lead time

Add the finishing touch... see page 115



City White Clear Glass

T: 01283 554197

system ee page 110
 PRE-FINISHED
 Code

 Size (mm)
 Code

 1981
 610
 35

 1981
 686
 35

 1981
 686
 35

 1981
 62
 35

 1981
 762
 35

 1981
 686
 35
 UCIT23GBL

 1981
 762
 35
 UCIT26GBL

 1981
 838
 35
 UCIT29GBL

City Black

Clear Glass







PRE-FINISHED		PRE-	FINIS	HED	
Size (mm)	Code	Size	(mm)		Code
1981 610 35	UCIT20WH	1981	610	35	UCIT20GWH
1981 686 35	UCIT23WH	1981	686	35	UCIT23GWH
1981 762 35	UCIT26WH	1981	762	35	UCIT26GWH
1981 838 35	UCIT29WH	1981	838	35	UCIT29GWH

Contraction of the local division

City Black, @project_34_selfbuild

DOOR HANDLE PACKS WHITE

EXTREME

EXTERNAL

URBAN INDUSTRIAL

OAK

WALNUT

LAMINATES

PAINTED FINIS

Martin Contra



lake a system ee page 110

Finish:

Black or white painted finish

Style:

Ladder style panels

Glazing:


Metro Black

Clear flat safety glass All glazed doors are constructed with

individual panes for added stability No risk of drilling into glass on glazed doors Construction:

Solid framing and lock blocks Robust 9mm MDF panels for solid doors Other:

10mm trimming allowance on bottom rail Suitable for regular door ironmongery Rebated door pairs can be ordered from stock with a short lead time



Metro Black

Clear Glass

PRE-FINISHED

 Size (mm)
 Code

 1981
 610
 35
 UMET20GBL

 1981
 686
 35
 UMET23GBL

 1981
 762
 35
 UMET23GBL

1981 838 35 UMET29GBL









Clear Glass PRE-FINISHED
 Size (mm)
 Code

 1981
 610
 35
 UMET20GWH

 1981
 686
 35
 UMET23GWH

 1981
 762
 35
 UMET26GWH

Metro White PRE-FINISHED
 Size (mm)
 Code

 1981
 610
 35
 UMET20WH

 1981
 686
 35
 UMET23WH

 1981
 762
 35
 UMET26WH
 1981 838 35 UMET29WH 1981 838 35 UMET29GWH

 Size (mm)
 Code

 1981
 610
 35
 UMET20BL

 1981
 686
 35
 UMET23BL

1981 762 35 UMET26BL

1981 838 35 UMET29BL

PRE-FINISHED

JRBAN INDUSTRIAL

OAK

WALNUT

LAMINATES

PAINTED FINISH

DOOR HANDLE PACKS

EXTERNAL EXTREME

Oak gives a beautiful, natural feel to any room. This versatile, timeless wood looks stunning whether you go for a contemporary or traditional design. URBAN INDUSTRIAL

WALNUT

LAMINATES

OAK CONTEMPORARY

URBAN INDUSTRIAI

OAK

WALNUT

LAMINATES

PAINTED FINISH

WHITE

DOOR HANDLE PACKS

EXTERNAL EXTREME




Finish: Pre-finished oak veneer with real wood grooves Style: 5 ladder style panels Glazing: Emral/Bela: Clear flat safety glass with raised beading Medina: Clear diamond cut safety glass with raised beading Other: Certifire FD30 Fire doors



Tigris Oak



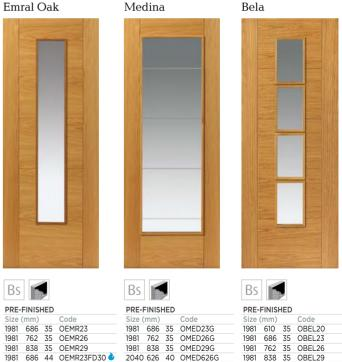




Emral Oak Medina

1981 762 44 OEMR26FD30

1981 838 44 OEMR29FD30



2040 726 40 OMED726G

2040 826 40 OMED826G

from stock for 35mm

to order.

686/762/838mm sizes.

Rebated door pairs available Glazed fire doors are available Bespoke options

Solid core construction

T: 01283 554197

from stock for 35mm

Bs S PRE-FINISHED Size (mm)

Code

 1981
 533
 35
 OISI19

 1981
 610
 35
 OISI20

 1981
 686
 35
 OISI23

 1981
 762
 35
 OISI26

 1981
 838
 35
 OISI29

 2040
 626
 40
 OISI626

2040 826 40 OISI826 2040 726 40 OISI726 2040 826 40 OISI826

1981 533 44 OISI19FD30

1981 610 44 OISI20FD30

 1981
 762
 44
 OISI2SI D30

 1981
 838
 44
 OISI29FD30

2040 726 44 OISI726FD30

2040 826 44 OISI826FD30 2

2040 926 44 OISI926FD30 2

Rebated door pairs available

610/686/762/838mm sizes.

URBAN INDUSTRIAL

OAK

WALNUT

LAMINATES

PAINTED FINISH

WHITE

OAK CONTEMPORARY



OAK

WALNUT

LAMINATES

WHITE

DOOR HANDLE PACKS

Finish: Pre-finished oak veneer with MDF grooves Style: 3 ladder style panels Glazing: Clear flat safety glass with flush beading Other: FD30 Fire doors (solid core construction)













Mistral Oak

Glazed



PRE-FINISHED

Code

Size (mm)

	100	1		
PRE-F	INIS	HED		
Size (mm)		Code	
1981	686	35	OMIS23G	
1981	762	35	OMIS26G	
1981	838	35	OMIS29G	
2040	626	40	OMIS626G	
2040	726	40	OMIS726G	
2040	826	40	OMIS826G	
Glaze	d fire	doo	rs with	
raised	l bead	ding	available	
to ord	ler.			

Bespoke options Solid core construction Semi-solid core construction







Mistral Oak Bi-fold is

1981 762 35 OMISBF26 see page 87.



T: 01283 554197

Bs 🗣

Size (mm)

PRE-FINISHED

Code

1981 838 44 OMIS29FD30 🌢

2040 726 44 OMIS726FD30

2040 826 44 OMIS826FD30

2040 926 44 OMIS926FD30 🤌

PAINTED FINISH

WHITE

DOOR HANDLE PACKS

EXTERNAL EXTREME



OAK CONTEMPORARY

Square cut grooves

Palomino Glazed

Finish: Unfinished oak veneer with real oak grooves Style: 7 ladder style panels Glazing: Clear safety glass with raised beading Other: ♦ FD30 Fire doors



BS UNFINISHED*	BS SUNFINISHED*
Size (mm) Code	Size (mm) Code
1981 610 35 OPAL20	1981 686 35 OPAL23G
1981 686 35 OPAL23	1981 762 35 OPAL26G
1981 762 35 OPAL26	1981 838 35 OPAL29G
1981 838 35 OPAL29	Glazed fire doors available
1981 610 44 OPAL20FD30 🤌	to order wth clear flat glass.
1981 686 44 OPAL23FD30 🤌	
1981 762 44 OPAL26FD30 🤚	
1981 838 44 OPAL29FD30 🥹	

Palomino

- Pre-finished available to order
 Bs Bespoke options
- Solid core construction



T: 01283 554197

URBAN INDUSTRIAL

OAK

WALNUT



OAK

WALNUT

LAMINATES

PAINTED FINISH

WHITE

DOOR HANDLE PACKS

EXTERNAL EXTREME



Ostria




Finish: Pre-finished oak veneer
Style:
Sirocco: Grooved into MDF with alternate horizontal and vertical veneers
Ostria: Horizontal veneers with vertical stiles
Glazing:
Clear flat safety glass with flush beading
Other:
Certifire FD30 Fire doors
🕹 FD30 Fire doors
All fire doors are solid core construction

Add the finishing touch... see page 116



Sirocco

Sirocco



T: 01283 554197

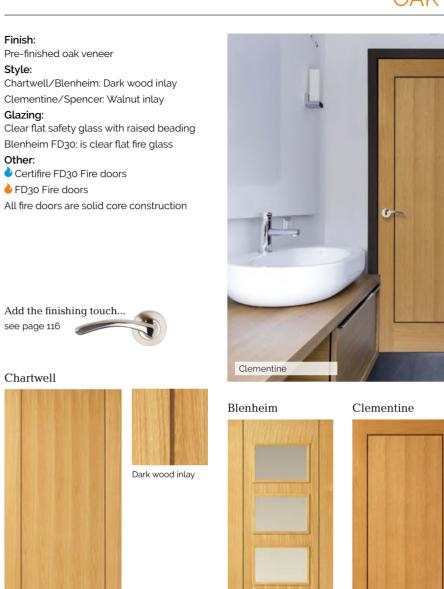
Bs Bespoke options

Semi-solid core construction

35











Walnut inlay



Add the finishing touch.. see page 116

Chartwell

·L ··· 4:

Make a

a pocket door

system

Timber veneers are a natural

material and variations in the

representative only.

colour and graining should be expected. Colours depicted are

URBAN INDUSTRIAL

OAK

WALNUT

LAMINATES

PAINTED FINISH

WHITE

DOOR HANDLE PACKS

EXTERNAL EXTREME

Blenheim

-



PRE-FINISHED Size (mm) Code
 Size (mm)
 Code

 1981
 533
 35
 CCHA19

 1981
 610
 35
 CCHA20

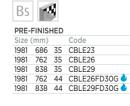
 1981
 686
 35
 CCHA23
 1981 762 35 CCHA26 1981 838 35 CCHA29
 1981
 686
 44
 CCHA23FD30
 1981
 762
 44
 CCHA26FD30
 1981
 981
 838
 44
 CCHA29FD30
 1981
 236
 1981
 236
 1981
 236
 1981
 236
 1981
 236
 1981
 246
 1981
 236
 1981
 236
 247
 248
 247
 248
 248
 248
 248
 248
 248
 248
 248
 248
 248
 248
 248
 248
 248
 248
 248
 248
 248
 248
 248
 248
 248
 248
 248
 248
 248
 248
 248
 248
 248
 248
 248
 248
 248
 248
 248
 248
 248
 248
 248
 248
 248
 248
 248
 248
 248
 248
 248
 248
 248
 248
 248
 248
 248
 248
 248
 248
 248
 248
 248
 248
 248
 248
 <th

Bespoke options Solid core construction Semi-solid core construction

T: 01283 554197

37





 1981
 686
 44
 CCLE23FD30
 6

 1981
 762
 44
 CCLE26FD30
 6

 1981
 762
 44
 CCLE29FD30
 6

 1981
 838
 44
 CCLE29FD30
 6






PAINTED FINISH

WHITE

DOOR HANDLE PACKS

EXTERNAL EXTREME

OAK CLASSIC



Finish:	Trent	Dove	Dove Pairs
Unfinished and pre-finished			and the second
oak veneer			
Style:			
Raised shaped panels			
Glazing:			
Clear bevelled safety glass			
Other:			
실 FD30 Fire doors			
Pairs: rebated meeting stiles,			
left hand open away			8X 17/8 8X
		The second second second	UN DISTANCE AND UN DISTANCE
	The second se		
UNFINISHED			A summer of the second s
Size (mm) Code 1981 457 35 OTRE16			
1981 457 55 OTRE16			
1981 610 35 OTRE20V			
1981 686 35 OTRE23v 1981 762 35 OTRE26v		UNFINISHED*	UNFINISHED*
1981 838 35 OTRE29v		Size (mm) Code	Size (mm) Code
2032 813 35 OTRE28 1981 686 44 OTRE23FD30y	Anna and an and an	1981 610 35 ODOV20	1981 1219 35 ODOV40
1981 686 44 OTRE25FD30V	N. Frankling M.	1981 686 35 ODOV23 1981 762 35 ODOV26v	1981 1372 35 ODOV46 1981 1524 35 ODOV50
1981 838 44 OTRE29FD30v 실	15-5-	1981 838 35 ODOV29	

Finish:	Derwent	Severn	C
Unfinished oak veneer Style: Flat recessed panels Glazing: Severn: Clear flat safety glass			
Churnet: Diamond leaded safety glass Other: IFD30 fire doors			
 Pre-finished size available from stock Pre-finished available to order Solid core construction 			
UNFINISHED* Size (mm) Code 1981 610 35 ODER20 1981 666 35 ODER23 1981 762 35 ODER26 1981 828 35 ODER29 2032 813 35 ODER28 1981 686 44 ODER28F030 1981 762 44 ODER26F030 1981 838 44 ODER29FD30		Size (mm) Code 1981 686 35 OSEV23G 1981 762 35 OSEV26G 1981 838 35 OSEV29G	





OAK CLASSIC

Dean

URBAN INDUSTRIAI

OAK

WALNUT

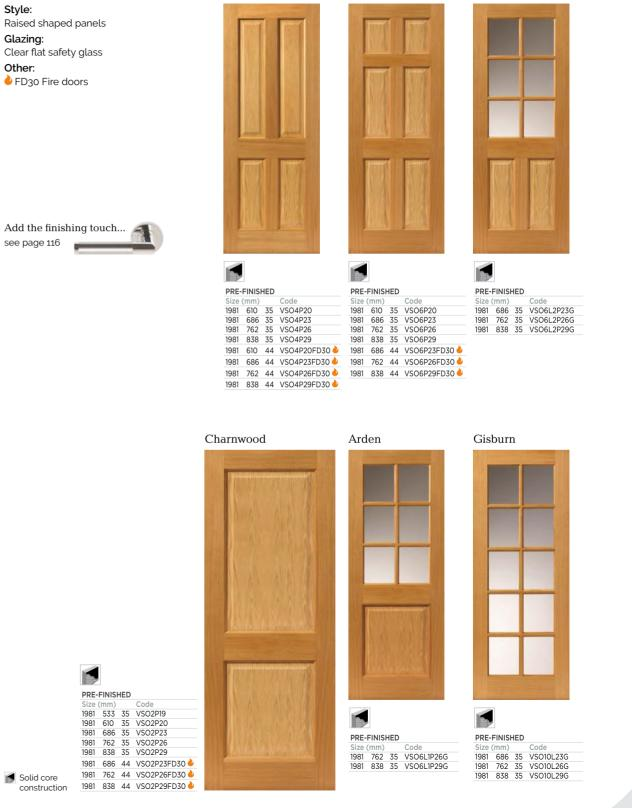
LAMINATES

PAINTED FINISH

WHITE

DOOR HANDLE PACKS

EXTERNAL EXTREME



Grizedale

T: 01283 554197

construction

Solid core

Finish:

Style:

Glazing:

Other:

♦ FD30 Fire doors

see page 116

Pre-finished oak veneer

Sherwood

OAK CLASSIC

URBAN INDUSTRIA

OAK

WALNUT

LAMINATES

PAINTED FINISH

WHITE

DOOR HANDLE PACKS

EXTERNAL EXTREME

43



Eden

Finish:

Style:

muntins

Glazing:

Other:

Timber veneers are a natural material and variations in the colour and graining should be

expected. Colours depicted are

representative only.

Unfinished oak veneer

Clear flat safety glass

Add the finishing touch ..

FD30 Fire doors

see page 116

Mersey: Raised shaped panels

Eden/Darwen: Flat panel with decorative



	Humber
	UNFINISHED*
Code	Size (mm) Code
OMER20	1981 762 35 OHUM26
OMER23	1981 838 35 OHUM29
OMEDOC	

* Pre-finished available to order

Solid core construction

	1			
			1	
	F	1		

T: 01283 554197	



URBAN INDUSTRIAL

LAMINATES

Darwen (shown fiinished)



OAK

WALNUT

LAMINATES

PAINTED FINISH

WHITE

DOOR HANDLE PACKS

EXTERNAL EXTREME



0

T: 01283 554197

URBAN INDUSTRIAL

OAK

WALNUT

LAMINATES

PAINTED FINISH

WHITE

Make a statement with a pocket door system see page 110

Axis Oak Glazed

Ľ

OAK SHAKER

JRBAN INDUST

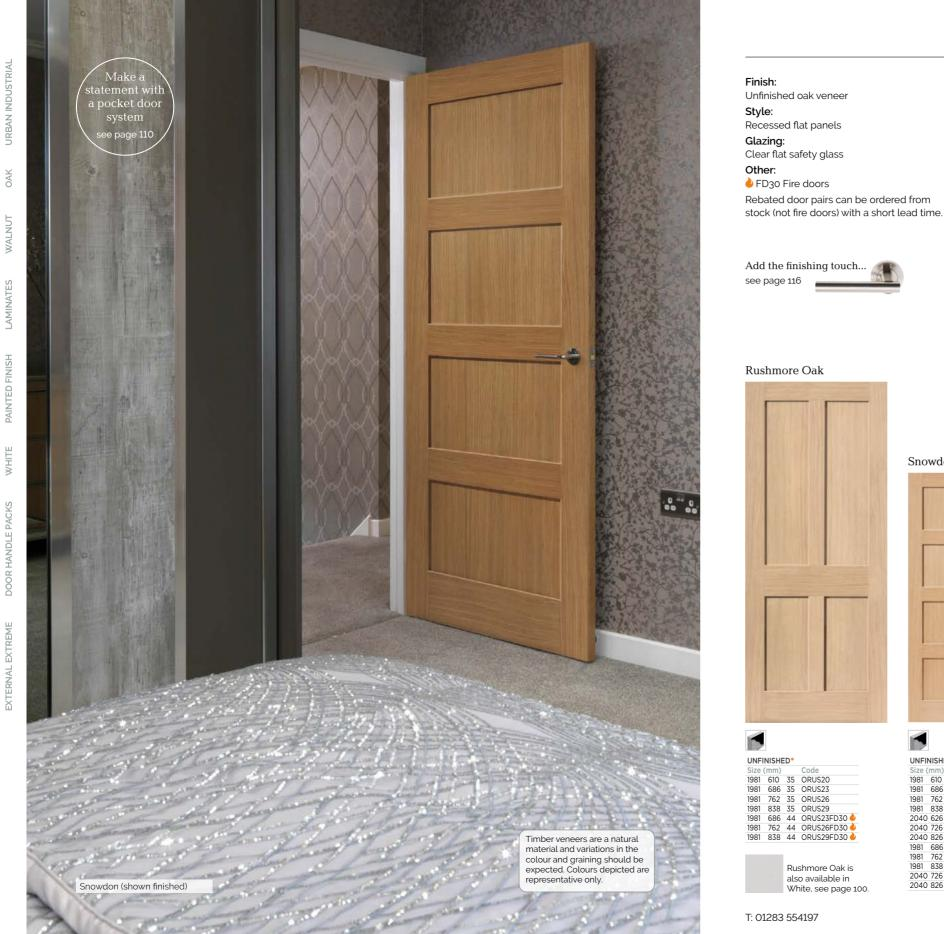
WALNUT

LAMINATES

PAINTED FINISH

DOOR HANDLE PACKS

EXTERNAL EXTREME



= Rushmore Oak (shown finished) Snowdon Bi-fold Nevis



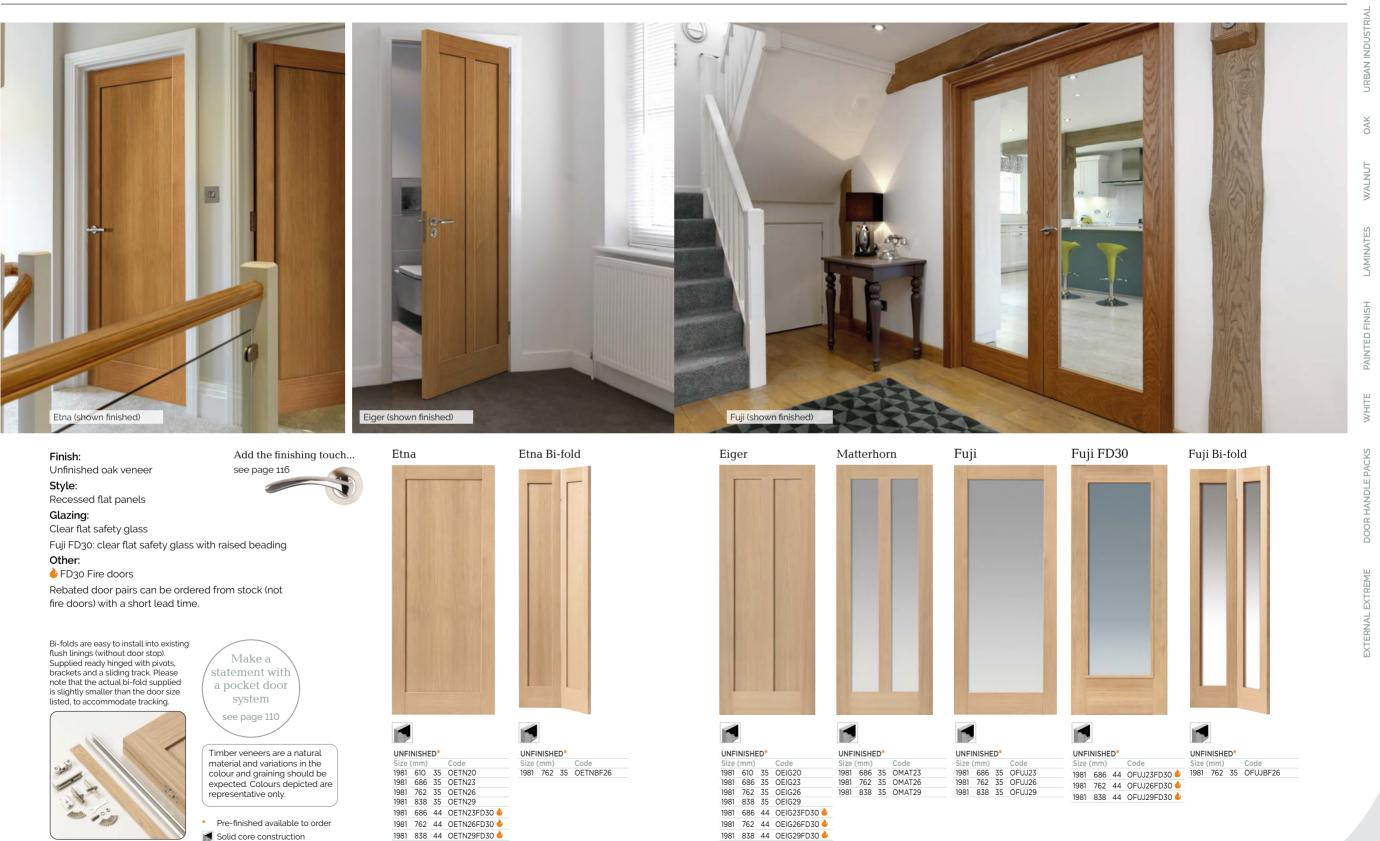
01282	554197	
01202	224131	

also available in

White, see page 100.

Solid core construction

OAK SHAKER



48

URBAN INDUSTRIAL

DAK

LAMINATES

PAINTED FINISH

WHITE

PACKS

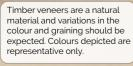
DOOR HANDLE

EXTERNAL EXTREME

T: 01283 554197

OAK COTTAGE





URBAN INDUSTRIAL

OAK

WALNUT

LAMINATES

PAINTED FINISH

WHITE

DOOR HANDLE PACKS

EXTERNAL EXTREME



Grooved panels are full door thickness Glazing: 1 Light: Clear flat safety glass with etched lines 1 Light FD30: clear fire glass with etched lines and raised beading Other: 18mm long edge lippings FD30 Fire doors Rebated door pairs can be ordered from stock (not fire doors) with a short lead time. Thames see page 115 panel is full door thickness Bs S UNFINISHED PRE-FINISHED Code Size (mm) Size (mm) Code Size (mm) Code 1981 457 35 OTHA16 1981 533 35 OTHA19 1981 457 35 VOTHA16 1981 533 35 VOTHA19 1981 610 35 OTHA20 1981 610 35 VOTHA20 1981 686 35 OTHA23 1981 686 35 VOTHA23 1981 711 35 VOTHA24 1981 711 35 OTHA24 1981 762 35 OTHA26 1981 762 35 VOTHA26 1981 838 35 OTHA29 1981 838 35 VOTHA29 2040 626 40 OTHA626 2040 626 40 VOTHA626 2040 726 40 OTHA726 2040 726 40 VOTHA726 2040 826 40 OTHA826 2040 926 40 OTHA926 2040 826 40 VOTHA826 2040 926 40 VOTHA926 1981 610 44 OTHA20FD30 1981 686 44 OTHA23FD30 1981 610 44 VOTHA20FD30

1981 762 44 OTHA26FD30 🤌

1981 838 44 OTHA29FD30

2040 726 44 OTHA726FD30

2040 826 44 OTHA826FD30

2040 926 44 OTHA926FD30

T: 01283 554197

1981 686 44 VOTHA23FD30

1981 762 44 VOTHA26FD30

1981 838 44 VOTHA29FD30

2040 726 44 VOTHA726FD30

2040 826 44 VOTHA826FD30


2040 926 44 VOTHA926FD30

Finish:

Style:

Unfinished & pre-finished oak veneer






UNFINISHED		UNFINISHED*
Size (mm)	Code	Size (mm) Code
1981 686 35	OTHA1L23	1981 686 44 OTHA1L23FD30
1981 762 35	OTHA1L26	1981 726 44 OTHA1L26FD30
1981 838 35	OTHA1L29	1981 838 44 OTHA1L29FD30 🥹
2040 626 40	OTHA1L626	
2040 726 40	OTHA1L726	
	OTHA1L826	
PRE-FINISHED		
1981 686 35	VOTHA1L23	
1981 762 35	VOTHA1L26	Bs Bespoke ontions
1981 838 35	VOTHA1L29	
2040 626 40	VOTHA1L626	 Pre-finished available
2040 726 40	VOTHA1L726	to order
2040 826 40	VOTHA1L826	Solid core construction

Thames 1 Light

FD30

51

OAK COTTAGE



ŝ DOOR HANDLE PACI

EXTERNAL EXTREME

1/2 light: Clear flat safety glass

Other: 18mm long edge lippings Rebated door pairs can be ordered from stock (not fire doors) with a short lead time.

Finish:

veneer

Style:

thickness

Glazing:

with etched lines

Unfinished & pre-finished oak

Grooved panels are full door

6 Light: Clear flat safety glass

Thames 6 Light	Thames 1/2 Light	Thames Bi-fold
	UNFINISHED	UNFINISHED*
	Size (mm) Code	Size (mm) Code
	1981 686 35 OTHAVL23	1981 762 35 OTHABF
	1981 762 35 OTHAVL26	Easy to install into existin
	1981 838 35 OTHAVL29	(without door stop). Sup
	PRE-FINISHED	with pivots, brackets and
	1981 686 35 VOTHAVL23	Please note that the doo
	1981 762 35 VOTHAVL26	listed and that the actual
	1981 838 35 VOTHAVL29	is slightly smaller to acco

	Ш		

SHED nm) Code 762 35 OTHABF26 o install into existing flush linings ut door stop). Supplied ready hinged ivots, brackets and a sliding track. note that the door opening size is listed and that the actual bi-fold supplied is slightly smaller to accommodate tracking.

Finish:
Prefinished oak veneer
Style:
Full length vertical grooves
Glazing:
Clear flat safety glass with raised beading
Other:
Certifire FD30 Fire doors

Add the finishing touch ... see page 116

Timber veneers are a natural material and variations in the colour and graining should be expected. Colours depicted are representative only.


Bespoke options

* Pre-finished available to order Solid core construction



Cherwell Cherwell Glazed Bs 🚺 PRE-FINISHED Size (mm) Code 1981 686 35 VOCHE23G 1981 762 35 VOCHE26G 1981 838 35 VOCHE29G Glazed fire doors available to order.

T: 01283 554197



OAK

WALNUT

LAMINATES

PAINTED FINISH

WHITE

DOOR HANDLE PACKS

EXTERNAL EXTREME

OAK COTTAGE

Finish: Panelled doors: Pre-finished oak veneer Ledged: Unfinished oak Style: Natural knotty appearance 4 Panel/DX: recessed flat panels Ledged: individual planks fixed with ledges

Glazing: 4 Panel: Clear flat safety glass DX: Opaque flat safety glass

Rustic Oak

DX Glazed





Solid core construction

Rustic Oak DX



PRE-FINISHED

 Size (mm)
 Code

 1981
 762
 35
 RO4P2TL26

- AR I	THAT WAT		
The sea of the	and the second		
		ļ	

PRE-FINISHED					PRE-FINISHED				
Size	(mm)		Code		Size ((mm)		Code	
1981	610	35	RODX20		1981	762	35	RODXTL	26
1981	686	35	RODX23						
1981	762	35	RODX26						
1981	838	35	RODX29						



If you wish to create a Ledged and Braced style, the Braces are available separately.

> Note: 40mm thickness = 20mm plank + 20mm ledge



WHITE

PRE-FINISHED

Front view

 Size (mm)
 Code

 1981
 610
 35
 RO4P20

1981 686 35 RO4P23
 1981
 762
 35
 RO4P26

 1981
 838
 35
 RO4P29

Rustic Oak Ledged

Walnut doors are stylish and refined. This naturally dark-coloured wood brings warmth and a touch of luxury to modern classic interiors.

URBAN INDUSTRIAL

OAK



URBAN INDUSTR

OAK

WALNUT


LAMINATES

PAINTED FINISH


WHITE

DOOR HANDLE PACKS

EXTERNAL EXTREME







T: 01283 554197

Solid core construction

Semi-solid core construction

Bs

PRE-FINISHED

 Size (mm)
 Code

 1981
 610
 35
 WTIG20

 1981
 686
 35
 WTIG23

 1981
 762
 35
 WTIG26

 1981
 838
 35
 WTIG27

Bespoke options

Code

Size (mm)

Finish:

Style:

real wood

Glazing:

Other:

see page 116

Tigris Walnut

Pre-finished Walnut veneer

Certifire FD30 Fire doors FD30 Fire doors

Add the finishing touch...

All fire doors are solid core construction

URBAN INDUSTRI

WHITE





Axis Walnut Glazed



PRE-	FINIS	HED	
Size	(mm)		Code
1981	686	35	VWAXI23G
1981	762	35	VWAXI26G
1981	838	35	VWAXI29G

Pre-finished Walnut veneer Style: Fernor/Franquette: Flush horizontal grained veneer Lara/Parisienne: 5 horizontal grained panels grooved into real wood Glazing: Clear flat safety glass with raised beading Other: Certifire FD30 Fire doors

Finish:

All fire doors are solid core construction

Fernor

F

-				
Bs	×.	8	Μ	Bs
PRE-I	FINIS	HED		PRE-F
Size ((mm)		Code	Size (
1981	610	35	WFER20	1981
1981	686	35	WFER23	1981
1981	762	35	WFER26	1981
1981	838	35	WFER29	Glaze
1981	610	44	WFER20FD30 🌛	to ord
1981	686	44	WFER23FD30 🌛	
1981	762	44	WFER26FD30 실	
1981	838	44	WFER29FD30	

CO. ASSA		
Franquette	Lara	Parisienne
State of the		
*	Sec. Star	
	t and	
BS M PRE-FINISHED	BS M PRE-FINISHED	BS S A
ize (mm) Code	Size (mm) Code	Size (mm) C
981 686 35 WFRA23	1981 610 35 WLAR20	1981 686 35 V
981 762 35 WFRA26	1981 686 35 WLAR23	1981 762 35 V
981 838 35 WFRA29	1981 762 35 WLAR26	1981 838 35 V
Blazed fire doors available	1981 838 35 WLAR29	Glazed fire doors
o order.	1981 610 44 WLAR20FD30	to order.
	1981 686 44 WLAR25FD30	
	1981 762 44 WLAR20FD30	

M E-FINISHED e (mm) Code 1 686 35 WPAR23 1 762 35 WPAR26 1 838 35 WPAR29 zed fire doors available

URBAN INDUSTRIAL

OAK

WALNUT

LAMINATES

PAINTED FINISH

WHITE

DOOR HANDLE PACKS

EXTERNAL EXTREME



URBAN INDUSTRI

OAK

WALNUT

LAMINATES

PAINTED FINISH

WHITE

DOOR HANDLE PACKS

EXTERNAL EXTREME





1981 610 44 IVOTIG20FD30 🌢

1981 686 44 IVOTIG23FD30 🌢

1981 762 44 IVOTIG26FD30 🌢

1981 838 44 IVOTIG29FD30 è

💕 Semi-solid core

construction

		7
	-	
-	1	E ()
	E	



Tigris Ivory

-8				-4]
PRE-	FINIS	HED		PRE-	FII
Size	(mm)		Code	Size	(m
1981	610	35	LAVTIG20	1981	6
1981	686	35	LAVTIG23	1981	7
1981	762	35	LAVTIG26	1981	8
1981	838	35	LAVTIG29		
1981	610	44	LAVTIG20FD30		
10.01	686	11			

	-				
PRE-FINISHED					
Size	(mm)		Code		
1981	686	35	LAVTIG		
1981	762	35	LAVTIG		
1981	838	35	LAVTIG		
	Size 1981 1981	Size (mm) 1981 686 1981 762	PRE-FINISHED Size (mm) 1981 686 35 1981 762 35 1981 838 35		

PRE-	FINIS	HED	
Size	(mm)		Code
1981	686	35	LAVTIG23
1981	762	35	LAVTIG26
1981	838	35	LAVTIG29
	Size 1981 1981	Size (mm) 1981 686 1981 762	PRE-FINISHED Size (mm) 1981 686 35 1981 762 35 1981 838 35

Size	(mm)		Code
1981	686	35	LAVT
1981	762	35	LAVT
1981	838	35	LAVT
	Size 1981 1981	Size (mm) 1981 686 1981 762	PRE-FINISHED Size (mm) 1981 686 35 1981 762 35 1981 838 35

1981	686	35	LAVTIG23	1981	762	3
1981	762	35	LAVTIG26	1981	838	3
			LAVTIG29			
1981	610	44	LAVTIG20FD30 🄶			
1981	686	44	LAVTIG23FD30 실			
1981	762	44	LAVTIG26FD30 è			
1981	838	44	LAVTIG29FD30			



	1981	686	35	LAV
	1981	762	35	LAV
	1981	838	35	LAV
D30 🤶				
D30 실				
70				

T: 01283 554197

Finish:

Style:

Glazing:

Other:

coloured wood effect

FD30 Fire doors

match information.

see page 116

Tigris Lava

031

885

and a second and a second a se

statement with a pocket door system

see page 110

Add the finishing touch...

light (Ivory) coloured grooves

Pre-finished laminate with grey and ivory

5 ladder style panels with grey (Lava) and

Clear flat safety glass with raised beading

All fire doors are solid core construction If trimming is required the door edges will need retouching. See website for colour

LAMINATES

PAINTED

Tigris Lava



Pre-finished laminate with dark grey coloured wood effect 5 ladder style panels with dark grey coloured grooves

Glazing: Clear flat safety glass with raised beading Other:

FD30 Fire doors

Finish:

Style:

All fire doors are solid core construction

If trimming is required the door edges will need retouching. See website for colour match information.





-8 PRE-FINISHED
 Size (mm)
 Code

 1981
 686
 35
 CINTIG23G

 1981
 762
 35
 CINTIG26G

 1981
 838
 35
 CINTIG29G

Tigris is also available in Oak, Walnut, Lava, lvory and White, see pages 29, 59, 65 & 85.

Semi-solid core construction



T: 01283 554197

WHITE

DOOR HANDLE PACKS

URBAN INDUSTRI

OAK

URBAN INDUSTRI

OAK

WALNUT

LAMINATES

PAINTED FINISH

WHITE

DOOR HANDLE PACKS





Hudson Glazed



PRE-F	INIS	IED		PRE-FINISHED	
Size (mm)		Code	Size (mm) Code	
1981	610	35	LHUD20	1981 686 35 LHUDG23	
1981	686	35	LHUD23	1981 762 35 LHUDG26	
1981	762	35	LHUD26	1981 838 35 LHUDG29	
1981	838	35	LHUD29	2040 626 40 LHUDG626	
2040	626	40	LHUD626	2040 726 40 LHUDG726	
2040	726	40	LHUD726	2040 826 40 LHUDG826	
2040	826	40	LHUD826		
1981	610	44	LHUD20FD30 실		
1981	686	44	LHUD23FD30 실		
1981	762	44	LHUD26FD30 🔶		
1981	838	44	LHUD29FD30 🤌		
2040	626	44	LHUD626FD30 실		
2040	726	44	LHUD726FD30 실		
2040	826	44	LHUD826FD30 🄶	Semi-solid core	
2040	926	44	LHUD926FD30 실	construction	





		1520				
-1						
PRE-F	INISH	IED		PRE-F	INIS	HED
Size (I	mm)		Code	Size (mm)	
1981	610	35	LHUD20	1981	686	35
1981	686	35	LHUD23	1981	762	35
1981	762	35	LHUD26	1981	838	35
1981	838	35	LHUD29	2040	626	40
2040	626	40	LHUD626	2040	726	40
2040	726	40	LHUD726	2040	826	40
2040	826	40	LHUD826			
1981	610	44	LHUD20FD30			
1981	686	44	LHUD23FD30 실			
1981	762	44	LHUD26FD30 실			
1981	838	44	LHUD29FD30 실			
2040	626	44	LHUD626FD30 실			
2040	726	44	1 HUD726ED30			

lines and raised beading Hudson: Clear flat safety glass with raised beading Other:

♦ FD30 Fire doors

Finish:

Style:

Glazing:

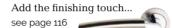
All fire doors are solid core construction

Pre-finished laminate with grey (Colorado) and oak (Hudson) coloured wood effect

Colorado: Clear flat safety glass with etched

Grooved cottage style central panel

If trimming is required the door edges will need retouching. See website for colour match information.



Colorado



Colorado Glazed

-8 PRE-FINISHED

 Size (mm)
 Code

 1981
 686
 35
 LCOL023G

 1981
 762
 35
 LCOL026G

 1981
 838
 35
 LCOL029G

-8 PRE-FINISHED

Size ((mm)		Code
1981	610	35	LCOLO20
1981	686	35	LCOLO23
1981	762	35	LCOLO26
1981	838	35	LCOLO29
1981	610	44	LCOLO20FD30
1981	686	44	LCOLO23FD30 실
1981	762	44	LCOLO26FD30 🤌
1981	838	44	LCOLO29FD30 è

T: 01283 554197



Colorado

DOOR HANDLE PACKS EXTERNAL EXTREME

URBAN INDUSTRIAL


OAK

WALNUT

LAMINATES

PAINTED FINISH

WHITE



Style: Central panel is slightly recessed Glazing:

Clear flat safety glass with raised beading **Other**:

FD30 Fire doors All fire doors are solid core construction

If trimming is required the door edges will need retouching. See website for colour match information.



 PRE-FINISHED
 Code

 Size (mm)
 Code

 1981
 610
 35
 LALAFUM20

 1981
 686
 35
 LALAFUM23

 1981
 762
 35
 LALAFUM26

 1981
 838
 35
 LALAFUM29

 1981
 686
 44
 LALAFUM23FD30

 1981
 762
 44
 LALAFUM26FD30

1981 838 44 LALAFUM29FD30 실

Semi-solid core construction



www.jbkind.com

T: 01283 554197

-18

PRE-FINISHED

 Size (mm)
 Code

 1981
 610
 35
 LALACIN20

 1981
 686
 35
 LALACIN23

 1981
 762
 35
 LALACIN26

1981 838 35 LALACIN29

1981 686 44 LALACIN23FD30 🌢

1981 762 44 LALACIN26FD30

1981 838 44 LALACIN29FD30 è



URBAN INDUSTR

OAK

WALNUT

LAMINATES

EXTERNAL EXTREME



PAINTED FINISH

JRBAN INDUSTRI

OAK

WALNUT

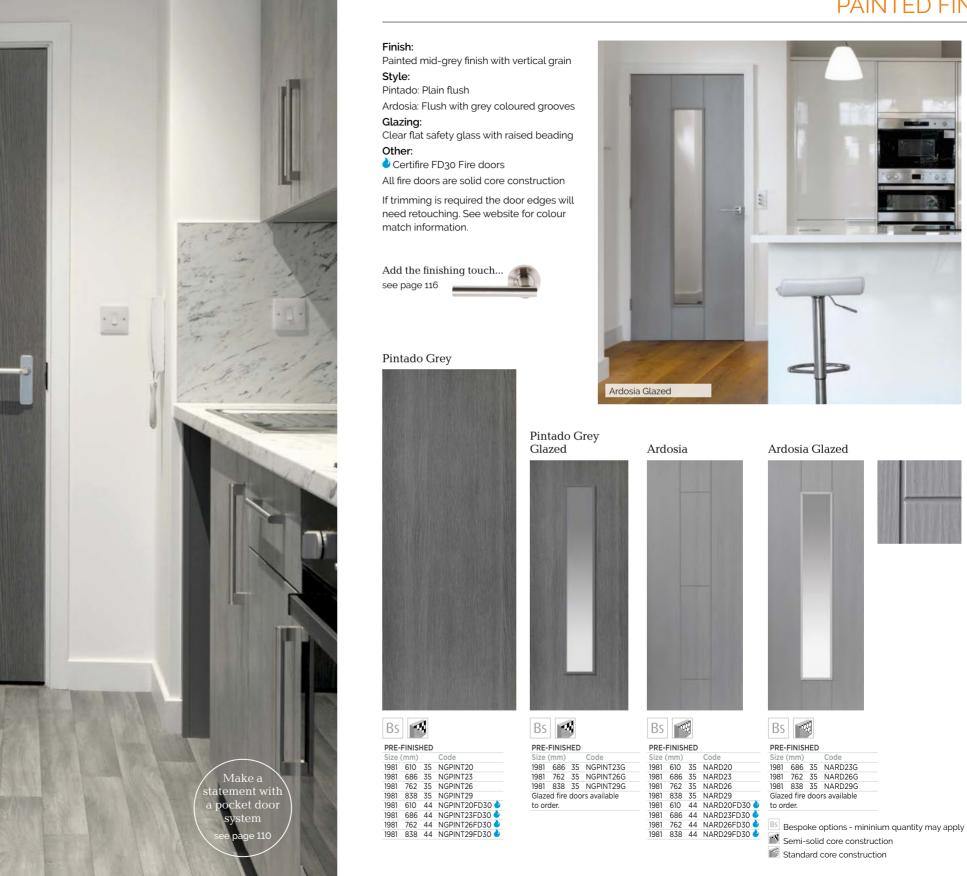
LAMINATES

PAINTED FINISH

ΞĘ

DOOR HANDLE PACKS

EXTERNAL EXTREME



URBAN INDUSTRIAL

OAK

WALNUT

LAMINATES

PAINTED FINISH

WHITE

DOOR HANDLE PACKS

EXTERNAL EXTREME

Pintado Grey



M



URBAN INDUSTRIAL

OAK

WALNUT

LAMINATES

URBAN INDUSTRIAL



White doors are wonderful for encouraging light into your home and are the perfect complement for all interior design themes.

PAINTED FINISH

WHITE

DOOR HANDLE PACKS

EXTERNAL EXTREME





the second se				WINL CL
	Finish White primed Style: Flat panels with decorative flush mouldings Glazing:	Belton	Belton Clear Glazed	Belton Etched Glazed
	Clear flat safety glass Belton Etched: inner etched panel with a clear perimeter Other:			
	Rebated door pairs can be ordered from stock (not fire doors) with a short lead time. Add the finishing touch			
	see page 116			
	Osborne	Vertical Code 1981 686 35 SBEL20 1981 686 35 SBEL23 1981 762 35 SBEL26 1981 838 35 SBEL29 1981 686 44 SBEL29FD30 1981 686 44 SBEL20FD30 1981 762 44 SBEL22FD30 1981 762 44 SBEL29FD30 1981 762 44 SBEL29FD30	PRIMED Size (mm) Code 1981 610 35 SBELIL20 1981 686 35 SBELIL23 1981 762 35 SBELIL26 1981 838 35 SBELIL29	PRIMED Size (mm) Code 1981 686 35 SBEL1LETC23 1981 762 35 SBEL1LETC26 1981 838 35 SBEL1LETC29
				Colour Options Service
Paint Scencic s a different colour? y and arrange for your doors s a different colour? y and arrange for your doors s uitable for this service - ontact us with your preferred	Image: Size (mm) Code 1981 610 35 SOSB20 1981 62 35 SOSB23 1981 762 35 SOSB26	t		
ce and we'll do the rest! mation.	1981 838 35 SOSB29 1981 610 44 SOSB20FD30 ♦ 1981 686 44 SOSB23FD30 ♦ 1981 762 44 SOSB26FD30 ♦ 1981 838 44 SOSB29FD30 ♦ T: O1283 554197	Belton		Ŋ

EXTERNAL EXTREME DOOR HANDLE PACKS WHITE

URBAN INDUSTRIAI

OAK

WALNUT

LAMINATES

PAINTED FINISH

WHITE CLASSIC



Finish White primed
Style:
Flat panels with decorative flush mouldings
Glazing: Clear flat safety glass
Other:
FD30 Fire doors
FSC [®] Certified
Rebated door pairs can be ordered from stock (not fire doors) with a short lead time.



Hardwick





PRIM	ED		
Size	(mm)		Code
1981	610	35	SHAR20
1981	686	35	SHAR23
1981	762	35	SHAR26
1981	838	35	SHAR29
1981	610	44	SHAR20FD30
1981	686	44	SHAR23FD30
1981	762	44	SHAR26FD30
1981	838	44	SHAR29FD30



Catton Catton Glazed



EXTERNAL EXTREME

Colour Options Service

URBAN INDUSTRIAI

OAK

WALNUT

LAMINATES

T: 01283 554197

URBAN INDUSTRIAL

OAK

WALNUT

LAMINATES

Make a statement with a pocket door system see page 110 Catton





URBAN INDUSTRIAL

OAK

WALNUT

LAMINATES

PAINTED FINISH

WHITE

DOOR HANDLE PACKS

EXTERNAL EXTREME

Style: 5 ladder style panels, grooved into MDF Glazing: Clear flat safety glass with flush beading Other:

Certifire FD30 Fire doors

Finish:

Pre-finished white

All fire doors are solid core construction Rebated door pairs can be ordered from stock (not bi-fold or fire doors) with a short lead time. Contact us for fire door options.



Tigris White





Size (mm)

Emral White

Emral White



PRE-FINISHED Code Code Size (mm)
 Size (mm)
 Code

 1981
 686
 35
 LEMR23G

 1981
 762
 35
 LEMR26G

 1981
 838
 35
 LEMR29G
 1981 762 35 LTIGBF26 Glazed fire doors with raised beading available to order.

Bs Bespoke options

Standard core construction

T: 01283 554197



Bi-folds are easy to install into existing flush linings (without door stop). Supplied ready hinged with pivots,

brackets and a sliding track. Please note that the actual bi-fold supplied is slightly smaller than the door size listed, to accommodate tracking.




OAK WALNUT LAMINATES

PAINTED FINISH

WHITE

URBAN INDUSTRIAI



WHITE CONTEMPORARY





Bi-folds are easy to install into existing flush linings (without door stop). Supplied ready hinged with pivots, brackets and a sliding track. Please note that the actual bi-fold supplied is slightly smaller than the door size listed, to accommodate tracking.



URBAN INDUSTRI.

OAK

WALNUT

LAMINATES

PAINTED FINISH

WHITE

Mistral White is

also available in

Oak and Walnut,

see pages 31 & 59.

Bs 🐨

PRIMED

Size (mm)

Code

 Size (mm)
 Code

 1981
 686
 35
 LMIS23G

 1981
 762
 35
 LMIS26G

 1981
 838
 35
 LMIS29G

2040 626 40 LMIS626G 2040 726 40 LMIS726G

2040 826 40 LMIS826G Glazed fire doors with raised

beading available to order.

-03

PRIMED

Size (mm)

Code

1981 762 35 LMISBF26 Mistral White Bi-fold is also

Bespoke options

Standard core construction

available in Oak, see page 31.

T: 01283 554197

Bs 🖼

PRIMED

Size (mm)

Code

 Size (min)
 Code

 1981
 610
 35
 LMIS20

 1981
 686
 35
 LMIS23

 1981
 762
 35
 LMIS26

 1981
 838
 35
 LMIS29

 2040
 526
 40
 LMIS29

2040 626 40 LMIS626 2040 726 40 LMIS726

2040 826 40 LMIS826

1981 686 44 LMIS23FD30 🌢

1981 762 44 LMIS26FD30 è 1981 838 44 LMIS29FD30 2040 726 44 LMIS726FD30 4

2040 826 44 LMIS826FD30

2040 926 44 LMIS926FD30 è

Finish: White primed Style:

Glazing:

Other:

♦ FD30 Fire doors

Add the finishing touch...

FSC[®] Certified


see page 115

Mistral White

87

WHITE CONTEMPORARY

Ripple



ŝ

(Phoenix) beading Other: ♦ FD30 Fire doors

Finish: White primed Style:

Glazing:

All fire doors are solid core construction, apart from Ripple which are semi-solid

Barbican: Etched flat safety glass with clear rectangular

Clear flat safety glass with flush (Ripple) and raised

Apollo/Barbican: MDF face with ladder style feature grooves Savoy/Phoenix: Grooved cottage style central panel

FSC[®] Certified

Bespoke options

Ripple: Textured effect

pattern and raised beading

Rebated door pairs can be ordered from stock (not Ripple or fire doors) with a short lead time. Contact us for fire door options.



Standard core construction


Bs 🕅 PRIMED Size (mm) Code 1981 610 35 LAPO20 1981 686 35 LAPO23 1981 762 35 LAPO26 1981 762 33 LAPO26 1981 838 35 LAPO29 1981 610 44 LAPO20FD30 1981 686 44 LAPO23FD30 Semi-solid core construction
 1981
 680
 44
 LAPO23F D30

 1981
 762
 44
 LAPO26FD30

 1981
 838
 44
 LAPO29FD30
 Barbican

Apollo







Ripple

DOOR HANDLE PACKS

EXTERNAL EXTREME



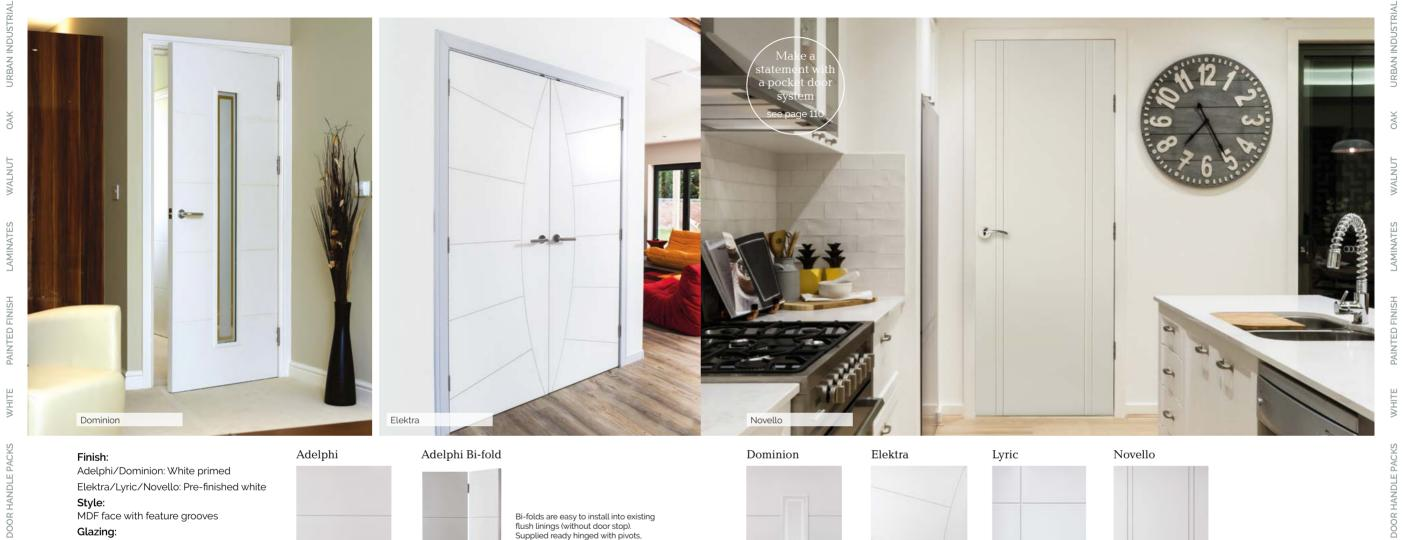
1981 838 44 LBAR29FD30 🤌

T: 01283 554197

1981 686 44 LSAV20FD30 1981 686 44 LSAV23FD30 1981 762 44 LSAV26FD30

1981 838 44 LSAV29FD30 🤌

WHITE CONTEMPORARY



	Finish:	Adelphi	Adelphi Bi-fold
п 5	Adelphi/Dominion: White primed		
Č L	Elektra/Lyric/Novello: Pre-finished white		
	Style: MDF face with feature grooves		Bi-fi
_	Glazing: Dominion: Etched flat safety glass with clear rectangular pattern and raised beading		flus Sup brac noto
	Other:		liste
ž.	Certifire FD30 Fire doors		
	FD30 Fire doors		
EXIEKNAL FAIKEME	All fire doors are solid core construction		
	FSC® Certified (Adelphi and Dominion only)		
<u>i</u>	Rebated door pairs can be ordered from		
	stock (not bi-fold or fire doors) with a short lead time.		
	Add the finishing touch	Bs 🙀 M	
		PRIMED	PRIMED
		Size (mm) Code 1981 610 35 LADE20	Size (mm) Code 1981 762 35 LADEBF26
		1981 686 35 LADE23	1301 702 33 EADEDI 20
	M	1981 762 35 LADE26 1981 838 35 LADE29	
	Matching door pairs cannot be guaranteed	1981 838 35 LADE29 1981 686 44 LADE23FD30	
	Bs Bespoke options	1981 762 44 LADE26FD30 è	
	Standard core construction	1981 838 44 LADE29FD30 🤌	
90			

EXTERNAL EXTREME

		Novello	1.0
lelphi Bi-fold		Dominion	Elektra
	Bi-folds are easy to install into existing flush linings (without door stop). Supplied ready hinged with pivots, brackets and a sliding track. Please		
	note that the actual bi-fold supplied is slightly smaller than the door size listed, to accommodate tracking.		
H		M	Bs 💕
MED e (mm) Code 1 762 35 LADEBF26		PRIMED Size (mm) Code 1981<686	PRE-FINISHEI Size (mm) 1981 610 33 1981 686 33 1981 762 33

Dominion	Elektra	Lyric	Novello
M	Bs 🚳	Bs 🚳	Bs 🛒
PRIMED Size (mm) Code	PRE-FINISHED Size (mm) Code	PRE-FINISHED Size (mm) Code	PRE-FINISHED Size (mm) Code
1981 686 35 LDOM23	1981 610 35 LELE20	1981 610 35 LLYR20	1981 610 35 LNOV20
1981 762 35 LDOM26	1981 686 35 LELE23	1981 686 35 LLYR23	1981 686 35 LNOV23
1981 838 35 LDOM29 1981 762 44 LDOM26FD30	1981 762 35 LELE26 1981 838 35 LELE29	1981 762 35 LLYR26 1981 838 35 LLYR29	1981 762 35 LNOV26 1981 838 35 LNOV29
1981 762 44 LDOM26FD30	1981 686 44 LELE23FD30	1981 686 44 LLYR23FD30	1981 762 44 LNOV26FD30
	1981 762 44 LELE26FD30 🌢	1981 762 44 LLYR26FD30 è	1981 838 44 LNOV29FD30 🌙
	1981 838 44 LELE29FD30 삳	1981 838 44 LLYR29FD30 🌢	



DOOR HANDLE PACKS

EXTERNAL EXTREME

T: 01283 554197







Finish: White primed Style: Wide shaker panel desi Axis Ripple: Textured rip Glazing: Clear flat safety glass Other: ● FD30 Fire doors All fire doors are solid or FSC® Certified Rebated door pairs can (not fire doors or bi-fold Add the finishing touch see page 116	ple effect centre panel ore construction be ordered from stock s) with a short lead time.	Axis White Bi-fold	
Axis White			
	Axis White Glazed	Axis White Ripple	Axis White
	-54		

Semi-solid core construction



panel

T: 01283 554197

pages 45 & 60.

-8

WHITE SHAKER

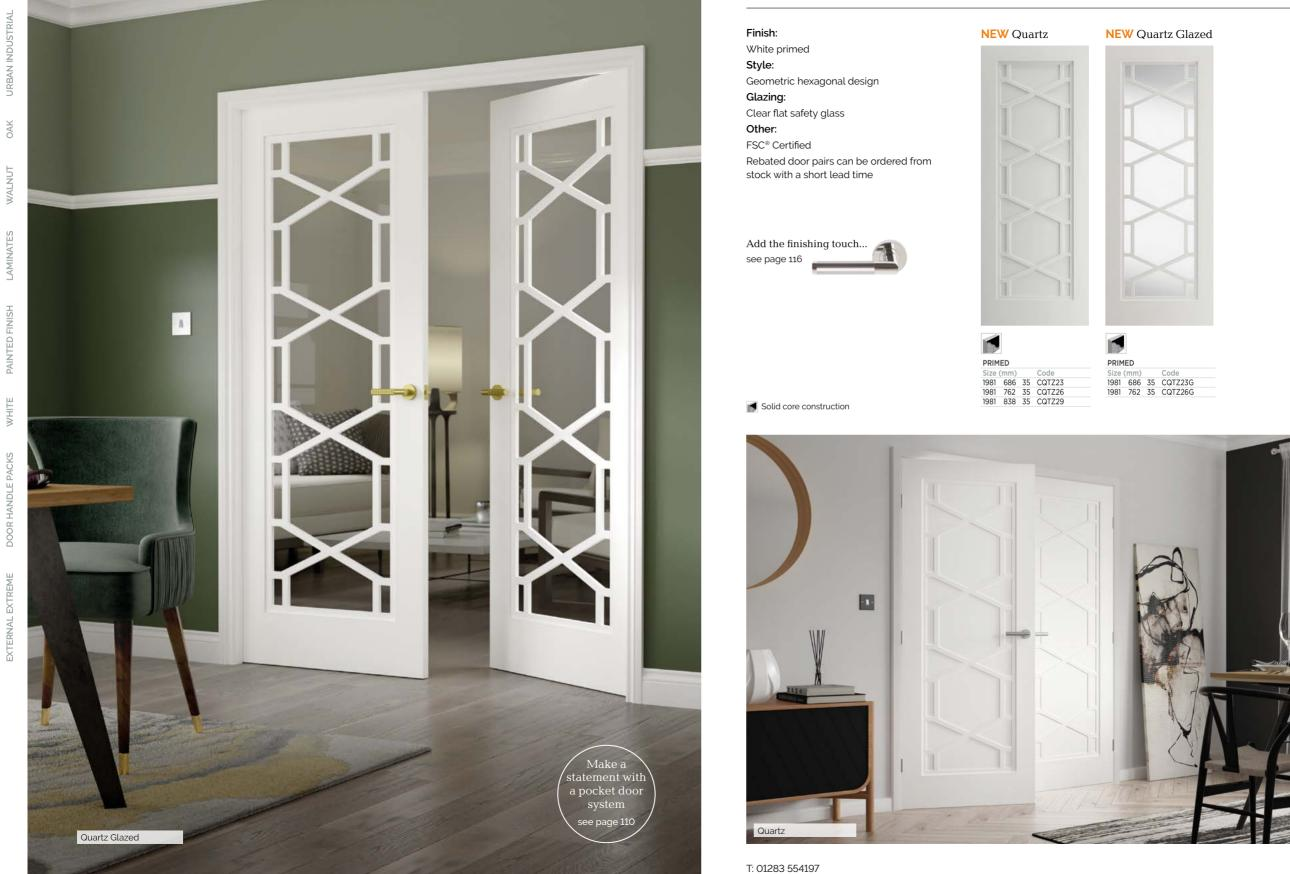
PAINTED FINISH WHITE DOOR HANDLE PACKS EXTERNAL EXTREME

URBAN INDUSTRIAL

OAK

WALNUT

LAMINATES



URBAN INDUSTRIAI

OAK

WALNUT





Finish: White primed Style: Retro sunshine door Glazing: Clear or etched flat safety glass Other: FSC® Certified Rebated door pairs can be ordered from stock with a short lead time.

Aurora Etched Glazed is not suitable

URBAN INDUSTRIAL

OAK

WALNUT

LAMINATES

PAINTED FINISH

WHITE

DOOR HANDLE PACKS

EXTERNAL EXTREME

A HEVA HPUZIS

Aurora Clear Glazed

Add the finishing touch... see page 116

Aurora

· E -

as a door pair.



 PRIMED

 Size (mm)
 Code

 1981
 686
 35
 CAUR23


 1981
 762
 35
 CAUR26

 1981
 838
 35
 CAUR29

Aurora Etched Glazed

Aurora Clear

Glazed



Aurora

Etched Glazed



 PRIMED

 Size (mm)
 Code

 1981
 686
 35
 CAUR23ETCG

 1981
 762
 35
 CAUR26ETCG

Solid core construction

T: 01283 554197

URBAN INDUSTRIAI

OAK

WALNUT


LAMINATES

PAINTED FINISH

WHITE

DOOR HANDLE PACKS

EXTERNAL EXTREME



Geo

see page 116

Finish: White primed Style:

Glazing:

Other:

Recessed flat panels

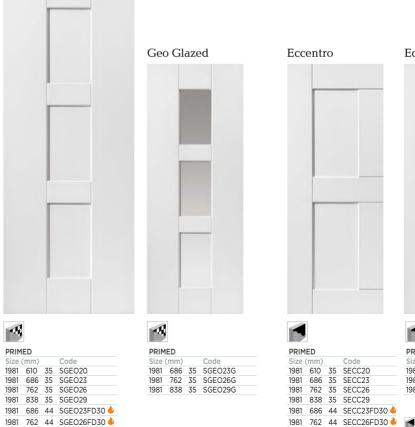
Clear flat safety glass

FD30 Fire doors

FSC[®] Certified

Eccentro fire doors are solid core construction, Geo are semi-solid

Add the finishing touch...



Eccentro Eccentro Glazed	
PRIMED PRIMED	
Size (mm) Code Size (mm) Code	
1981 610 35 SECC20 1981 686 35 SECC23G	
1981 686 35 SECC23 1981 762 35 SECC26G	
1981 762 35 SECC26 1981 838 35 SECC29G	
1981 838 35 SECC29	
1981 686 44 SECC23FD30	
1981 762 44 SECC26FD30 Solid core construction	۱

1981 838 44 SECC29FD30 🎍 \overline as Semi-solid core construction

T: 01283 554197

1981 838 44 SGEO29FD30 è

-

PRIMED


URBAN INDUSTRIAL

OAK

WALNUT

LAMINATES





100

Finish:

	Rushmore White	Rushmore White Glazed	Barbados	Dominica
ls ss				ш
n s or rt				Μ.
	PRIMED	PRIMED	PRIMED	PRIMED
	Size (mm) Code	Size (mm) Code	Size (mm) Code	Size (mm) Code
	1981 610 35 CRUS20	1981 762 35 CRUSTL26	1981 610 35 CBAR20	1981 686 35 CDOMI23
	1981 686 35 CRUS23		1981 686 35 CBAR23	1981 762 35 CDOMI26
	1981 762 35 CRUS26	Duchmoro	1981 762 35 CBAR26	1981 838 35 CDOMI29
	1981 838 35 CRUS29	Rushmore	1981 838 35 CBAR29	
	1981 686 44 CRUS23FD30	White is also	1981 686 44 CBAR23FD30	
	1981 762 44 CRUS26FD30	available in Oak,	1981 762 44 CBAR26FD30	
	1981 838 44 CRUS29FD30 실	see page 47.	1981 838 44 CBAR29FD30 🤳	





Solid core construction

T: 01283 554197

101



Cayman

Montserrat



PRIMED PRIMED Size (mm) Code Size (mm) Code
 Size (mm)
 Code

 1981
 610
 35
 CMON20

 1981
 686
 35
 CMON23

 1981
 762
 35
 CMON26

 1981
 838
 35
 CMON26

 1981
 610
 44
 CMON20FD30

 1981
 644
 CMON23FD30
 1981

 1981
 762
 44
 CMON26FD30

 1981
 838
 44
 CMON29FD30

 Size (mm)
 Code

 1981
 686
 35
 CCAY23

 1981
 762
 35
 CCAY26

 1981
 838
 35
 CCAY29
 Montserrat Bi-fold Cayman Bi-fold PRIMED PRIMED
 Size (mm)
 Code

 1981
 762
 35
 CCAYBF26
 Size (mm) Code 1981 762 35 CMONBF26

Bi-folds are easy to install into existing flush linings (without door stop). Supplied ready hinged with pivots, brackets and a sliding track. Please note that the actual bi-fold supplied is slightly smaller than the door size listed, to accommodate tracking.

Finish:		
White primed		
Style:		
Recessed flat pane	ls	
Jamaica/Trinidad: i	ncludes decorative muntins.	
Glazing:		
Clear flat safety gla	SS	
Other:		
FD30 Fire doors		
FSC [®] Certified		
Rebated door pairs	can be ordered from stock (not	
fire doors or bi-fold	s) with a short lead time.	
Add the finishing t see page 116	ouch	
Jamaica		



Solid core construction

Size	(mm)		Code
1981	610	35	CJAM20
1981	686	35	CJAM23
1981	762	35	CJAM26
1981	838	35	CJAM29
1981	686	44	CJAM23FD30 실
1981	762	44	CJAM26FD30 실
1981	838	44	CJAM29FD30 실

T: 01283 554197



103



LAMINATES PAINTED FINISH WHITE DOOR HANDLE PACKS

EXTERNAL EXTREME

Make a

Jamaica

URBAN INDUSTRIAL

OAK

WALNUT

3.

0

WHITE MOULDED





Finish: Cottage: White primed, grained effect Quattro/4 Line Horizontal: White primed, smooth effect Style: Moulded panel Glazing: Clear flat safety glass with flush beading Cottage 1 Light: clear with etched lines Other: ♦ FD30 Fire doors All fire doors are semi-solid core construction FSC[®] Certified Add the finishing touch. see page 116

Colour Options Paint Service

Looking to paint your doors a different colour? Let us take the hassle away and arrange for your doors to be professionally spray painted. Our White Moulded doors are suitable for this service – look out for the 🎇 icon. Contact us with your preferred RAL Classic colour reference and we'll do the rest! See page 14 for more information.

NEW 4 Line Horizontal

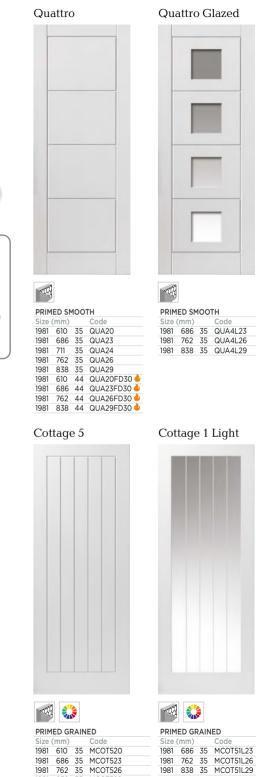
> **NEW** 4 Line Horizontal Glazed 000 ED SMOOTH

141 H		1.40
PRIMED SMOO	DTH	PRIMED SMOOTH
Size (mm)	Code	Size (mm) Code
1981 610 35	PAT20	1981 762 35 PAT26G
1981 686 35	PAT23	
1981 762 35	PAT26	
1981 838 35	PAT29	
1981 610 44	PAT20FD30 실	Standard core cor
1981 686 44	PAT23FD30 실	Standard core cor

			FAIZOFD30	Standard core construction
1981	686	44	PAT23FD30 🤶	Standard core construction
10.01	760	4.4	PAT26FD30	Colour Options Service (not suitable
				Colour Options Service (not suitable
1981	838	44	PAT29FD30 è	for smooth finish doors)

T: 01283 554197

-02



1981 838 35 MCOT529 1981 610 44 MCOT520FD30

1981 686 44 MCOT523FD30 🌢

1981 762 44 MCOT526FD30

1981 838 44 MCOT529FD30

JRBAN INDUSTRI

DAK

WALNUT

WHITE MOULDED

URBAN INDUSTRIAL

OAK

WALNUT

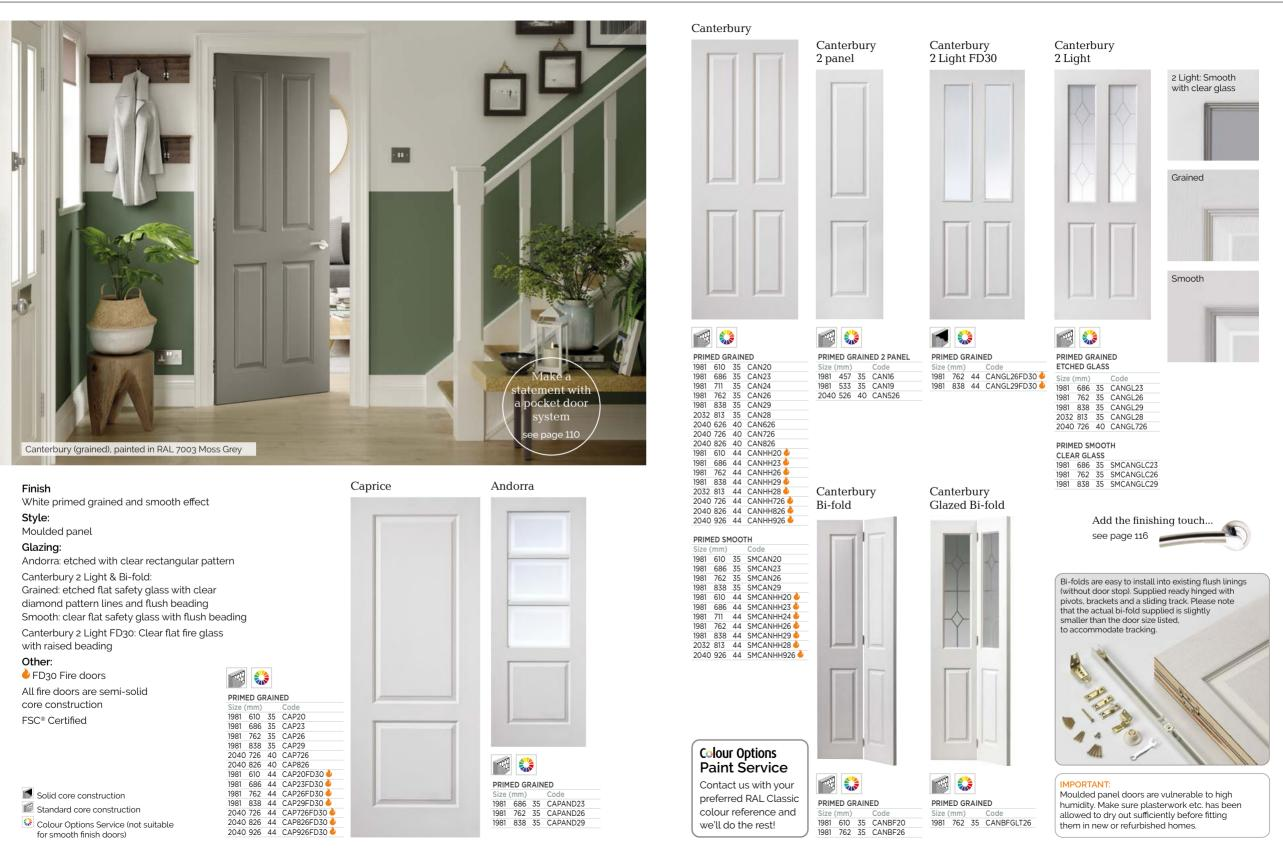
LAMINATES

PAINTED FINISH

WHITE

DOOR HANDLE PACKS

EXTERNAL EXTREME



URBAN INDUSTRI

OAK

WALNUT

LAMINATES

PAINTED FINISH

Щ

S

WHITE MOULDED

URBAN INDUSTRIAL

DAK

WALNUT

LAMINATES

PAINTED FINISH

WHITE

DOOR HANDLE PACKS

EXTERNAL EXTREME



URBAN INDUSTRIAI

OAK

WALNUT

LAMINATES

PAINTED FINISH

WHITE

S

DAK



Clever, space saving solution that is easy to install.

A pocket door system that enables doors to slide conveniently into a wall cavity and save space whilst looking incredibly stylish.

Easy to install* with a rigid frame, our pocket door systems are supplied pre-assembled so that they can be fitted in half the time of other brands.

Available for both single and double door situations in a selection of sizes, almost all of JB Kind's internal doors are suitable for use as a pocket door. You can also choose from a selection of pocket door accessories too!

Key features:

- Easy to install* rigid frame, supplied pre-assembled
- Fitted in half the time of other brands
- Designed for stud and plasterboard
- Door is fitted after all installation and decoration has been completed, avoiding any potential damage to your door.
- Door choice can be changed in the future without structural alteration to the wall.
- Compatible sliding door hardware available
- Available in single and double format

*We always recommend using a professional fitter.

Pocket door cassette:

The cassette structure is made from 0.5mm galvanised steel, with the sides formed from single pieces of pressed steel which is corrugated for complete stability. Transverse ribs fixed to the corrugations further re-inforce the structure and allow fixing of plasterboard direct to the cassette. The internal pocket cavity is protected by a cover during installation.

Spacer bars:

Twin spacer bars are supplied that are fixed between the cassette and jamb during installation to ensure the structure remains square.

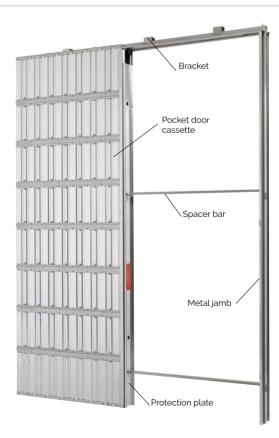
Specifications:

T: 01283 554197

Suits door thickness 35mm with a maximum door weight 80Kg.



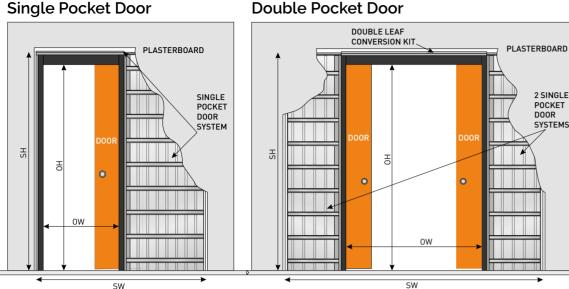




JRBAN INDUSTRIA

AMINATES

PAINTED FINISH



Single and Double Pocket Door - Size Guide

Code	Finished Wall Thickness		ctural Op e of the l			ar Openir Ikthrougł		r Size /idual)	
(mm) POCSYSS			Double	Single		Double			
POCSYSS		Height	Width	Width	Height	Width	Width	Height	
POCSYSS	mm	(SH)	(SW)	(SW)	(OH)	(OW)	(OW)	mm	nm
POCSYSS	125	2075	2742	1425	1970	1300	650	1981	586
* F	125	2075	3142	1625	1970	1500	740	1981	762
*For a do single po	125	2075	3342	1725	1970	1600	800	1981	338
eq. 2 x P	125	2075	3742	1925	1970	1800	890	1981	915

Single Pocket Double Pocket Door Door System Conversion Kit* Door Size Single Door Size Code (mm) Width Height Width Heigh

SYSSGL686	686	1981		DBLLEAFKIT686	686	1981
SYSSGL762	762	1981		DBLLEAFKIT762	762	1981
SYSSGL838	838	1981		DBLLEAFKIT838	838	1981
SYSSGL915	915	1981		DBLLEAFKIT915	915	1981
r a double p	ocket	door yo	bu v	vill need to pur	chase	two

le pocket door systems and a double leaf conversion kit. x POCSYSSGL686 and 1 x DBLLEAFKIT686


Additional Accessories



ACLOSER Automatic door closer DBI SIMOP Double simultaneous operator CIRCPULL Flush Door Pull Pack (satin stainless steel, includes 2 circular flush pulls and a round finger pull for the door edge) CIRCBATHLOCK Bathroom Door Hook Lock Pack (satin stainless steel includes turn and release, hook latch, adjustable keep and finger pull)

Timber Accessory Kits

Available in either white primed or varnished oak, Accessory Kits are required to complete pocket door installation.



Single pocket door kit (shown in oak)

Includes: 2 x cover moulds with brush seals, header cover and jamb with seals Code Oak Varnished SGLVOAC single pocket door kit DBLVOAC double pocket door kit

seals and 2 x header covers Code White Primed SGLWPRIAC single pocket door kit DBLWPRIAC double pocket door kit

Includes: 4 x cover moulds with brush

Double pocket door kit

(shown as white primed)



How to order a Pocket Door System: Your step by step guide

STEP 1

Single or Double Pocket Door System Use our size guide tables to check your requirements. For a double pocket door, you will need to purchase two single pocket door systems and a double leaf conversion kit.

STEP 2

Choose your door design

The majority of our door designs are suitable for use as pocket doors. However, some doors that have raised mouldings and 44mm fire doors are not suitable. Please get in touch if you're in any doubt.

STEP 3

Timber accessory kits

You will need an accessory kit as the pocket door system cannot be installed without one. Choose from either white primed or varnished oak, available for both single and double options.

STEP 4

Door Grooving The bottom edge of the door will need to be grooved to fit in the floor guide of a pocket system.

If required, our in-house joinery workshop can pre-groove your doors prior to delivery, for a small charge.

STEP 5

Optional accessories

Automatic Door Closer: is a self-closing system that enables the door to glide into place automatically after being opened.

Double simultaneous operator: enables a double pocket door to open and close simultaneously.

Soft-close damper unit: applies a brake making sure that the door moves slowly and smoothly to a close.

STEP 6

Door furniture

Choose from either a bathroom privacy lock or flush door pull.

STEP 7

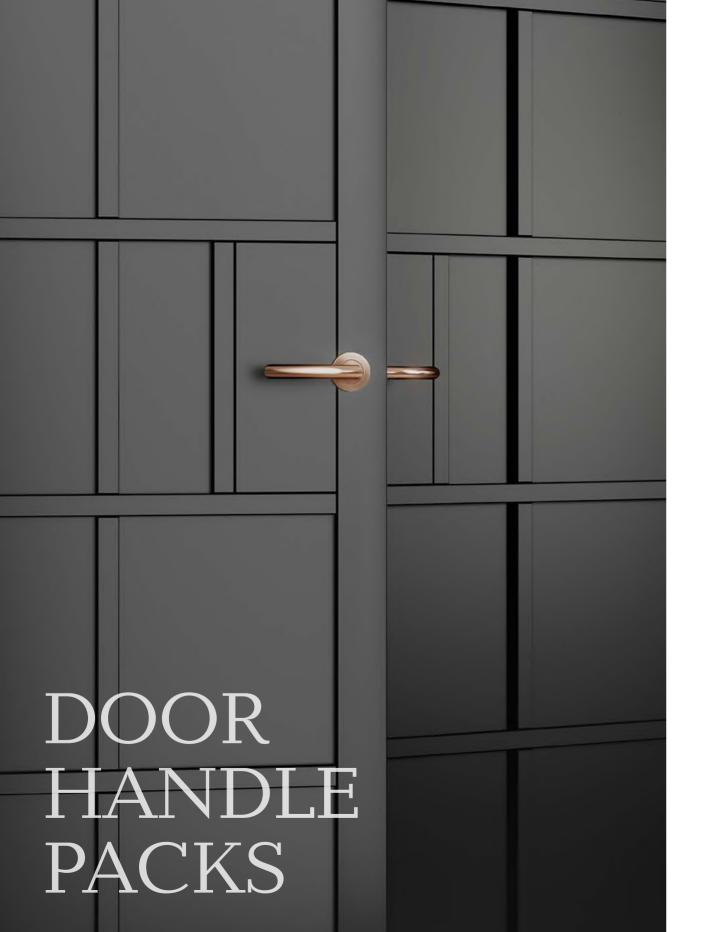
Finding a JB Kind door supplier

Take a look at the Supplier Locator on our website or approved Online Partners.

Once you've chosen a place to purchase from, then just hand over all of your requirements and your doors and pocket systems should be with you in no time!

If you do have any questions, our expert JB Kind team is on hand to help you out, just call 01283 554197 or email info@jbkind.com

X



URBAN INDUSTRIAL

DAK

WALNUT

LAMINATES

PAINTED FINISH

WHITE

DOOR HANDLE PACKS

EXTERNAL EXTREME

Door Handle Latch Packs are the perfect partner for your JB Kind doors

Enjoy the convenience of a stylish door handle latch pack, supplied with everything that you need to fit your door in one box. Each pack comes with a pair of handles, a latch, a keep and three quality ball bearing hinges.


Check out our chrome handle packs, as they come with a time saving SmartLatch. This innovative latch can be quickly installed in less then 5 minutes, saving tradesmen up to 25 minutes per door. This time-saving advantage is a real plus point, as less cutting out of the door is required.

Smartlatch: Fit in under five minutes

Step one: Using a 25mm drill bit, bore out to 75mm in depth.

Step two: Using the same Step three: Then simply bit, drill the hole for the insert the latch.

Step four: Fit handles.



NEW Raven Copper Copper finish



Raven Copper Standard latch pack RAVCULP Privacy latch pack RAVCUPP

Raven Standard Latch Pack*




*Raven handle packs do not include a smart latch.

T: 01283 554197

Raven Black Black matt finish



Raven Black Standard latch pack RAVLP Privacy latch pack RAVPP







exposed to the worst elements of our climate.

We recommend they are set back from the front

porch way projecting not less than about 1.5m,

fitted, to prevent droplets of moisture hanging

retain good appearance over many years and

water and detergent every two to three years

All external and internal doors are supplied in

weatherboard regardless of frame cill type

Future maintenance is most important to

we recommend washing down with warm

from the door bottom.

and re-coating.

Quality standards

thickness and squareness".

regardless of elevation. Always fit with a suitable

PAINTED

DOOR HANDLE

EXTREN

Our chrome privacy latch packs come with a revolutionary push button, which means there is no requirement to purchase or fit a separate bathroom lock.

With a 10 year parts and mechanism guarantee, the premium stainless steel and zinc diecast construction provides that all important peace of mind when purchasing our chrome handle packs.

Please note: the hinges provided in our latch packs are not suitable for use with fire doors. Fire door hinges are available separately, call 01283 554197 for details.

Roller Polished and satin chrome finish



Standard latch pack IROLLP Privacy latch pack IROLPP

Wave Polished chrome finish



Standard latch pack IWAVLP Privacy latch pack IWAVPP





Standard latch pack ICURLP Privacy latch pack ICURPP





Blade Satin chrome finish



Standard latch pack IBLALP Privacy latch pack IBLAPP

Drift Polished chrome and satin nickel finish



Standard latch pack IDRILP Privacy latch pack IDRIPP

Tube Satin chrome finish





Essential Door Care & Maintenance Advice

The principal enemy of timber doors is excess exposure to moisture or dryness. Having left our custody, we have no control over the conditions to which they are subjected and to avoid any subsequent cause for disappointment, we strongly advise the following advice is heeded. If suitable care and treatment is not taken to prevent the free passage of moisture either into or out of the wooden door, stresses within timber may be released resulting in movement or distortions such as swelling, shrinking, warping, splitting, twisting or even discolouration. We are unable to accept any liability for any failings where they have arisen due to the free passage of moisture.

Storage

Upon receipt, check your doors carefully for condition and suitability, as claims made later may not be considered. Please store doors laid flat, fully supported off the floor with at least three full width bearers of the same dimension in a dry fully ventilated area, with protective packaging intact. Doors supplied unfinished should be thoroughly sealed on all faces and edges prior to the commencement of any ioinerv work, although first sizing them may be to advantage. We recommend that veneered doors are sealed using Manns Extra Tough Interior Varnish or Manns Door oil.

Wood finishes

There are numerous brands on the market and we fear many are formulated to achieve a low market price rather than quality. We have tested Manns Extra Tough Interior Varnish and Manns Door Oil which have produced excellent results. For this reason we strongly recommend the use of one of these two finishes to help protect the guarantee. Either of these two finishes will provide a lasting seal between component parts. Good quality solvent or acrylic finishes may be used, but check they are suitable for use with timber laminates or veneers. Follow the treatment manufacturer's instructions carefully and avoid over applying the treatment, particularly the first coat.

We recommend keeping a copy of the claims made for the product in the event it fails to perform. It is vital all finishing systems are applied equally to both sides and edges at the same time. Rapid changes in ambient moisture are extremely detrimental especially when unbalanced.

For a perfect finish...

Applying a quality finish to your internal doors ensures their long term appearance and performance.

We recommend the following finishing products that have been tested on our unfinished oak internal doors with excellent results.

Please refer to www.mannsuk.com for more information and to purchase these products directly

Natural oils such as Danish oil, tung oil and linseed oil are not suitable for use with any of even if well coated. A South / South Westerly our products. These solutions are penetrating elevation is the worst direction for the prevailing oils and are not suitable for use with veneered weather and exposure to the hottest sun which doors. The application of a base coat stain or can seriously degrade external doors. paint primer alone is not deemed to form a seal. Failures related to treatment will be assessed face of the building or covered by a canopy or based on their application and the claims made by their manufacturer.

Installation

Check the door for suitability prior to commencing work. Claims made later may not be considered. When trimming doors, reduce them equally and not excessively from the top and bottom for height, to the hanging edge only for the width, if minimal, but equally with the meeting edge if a greater amount is necessary.

Recesses for hinges (3 No. 75mm internal, 3 No. 100mm external) and mortises for latch/ locks etc. should be cut to the minimum recommended sizes. Panel door rail joints will be significantly weakened if mortises are located there. On completion remove doors, taking off all ironmongery and treat every cut/untreated surface liberally with a number of coats of an appropriate treatment before finally refitting. Remember to pay attention to all edges of your door, particularly any exposed end grain where the propensity for moisture is much greater.

Installation - Fire doors

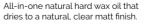
When fitting our FD30 fire doors, please note that there are strict limitations about how much they can be trimmed and these must not be exceeded. Ironmongery used in the installation of fire doors must be strictly in accordance with the door's certification and appropriate for use with a fire door

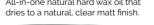
Internal door specific

We strongly advise against the installation of all types of timber doors into a building with recent plastered or screeded areas. Wet sites with enclosed unheated buildings represent extremely detrimental environments and must be thoroughly dry, without condensation, before doors are introduced. Even our pre-finished doors should not be exposed to inappropriate damp site conditions.

External door specific

Even in times past, it was never advisable or intended that timber entrance doors be fully







accordance with BS EN 942:2007 "Timber in Joinery General Classification of Timber Quality", BS 5278:1976/EN25:1975 "Doors measurement of Dimensions and of Defects of Squareness of Door Leaves" and BS EN 951:1999 "Door leaves.

Method for measurement of height, width,

Any claims against warranty relating to manufacture will be assessed strictly in accordance with the criteria contained within.

Any claims against warranty relating to storage, handling or installation of any of our doors will be assessed against guidelines contained within BS8000 part 5:1990 and British Standard Code of Practice CP151, JB Kind Terms and Conditions of Trading apply.

Safety Glass

To comply with building regulations all our pre-glazed doors meet the requirements of the European standards.

IMPORTANT

Wood is a natural material and variations in colour and graining should be expected. Note: With door pairs we cannot guarantee an exact veneer match.

Colours depicted are representative only and are reproduced as accurately as the printing process will allow.

> Clear, water based varnish that is available in 4 sheen levels



URBAN INDUSTRIAL

DAK

WALNUT

LAMINATES

PAINTED FINISH

HITE

DOOR HANDLE PACKS

EXTERNAL EXTREME



Our External Extreme door range has revolutionised the replacement front door market!

Constructed with an exceptionally durable and dimensionally stable top layer of MEDITE®TRICOYA®EXTREME and sealed with a factory applied paint finish, ensuring that the doors can withstand all weathers – and to illustrate just how confident we are, we issue every External Extreme door with a 10 year guarantee!

All External Extreme doors are:

- Weather resistant
- Supplied with a 10 year guarantee
- Suitable for fitting in a day!
- Supplied with a weather bar
- Perfect for over painting

Head to our website for more info jbkind.com/products/external-doors



EXTREME MEDITE tricoyc

Traditionally used for cladding and facias, MEDITE®TRICOYA®EXTREME's hard-wearing and weather resistant properties make it perfect for use within the structure of external doors.



DURABLE Longer lasting, perfect for external use.

SUSTAINABLY SOURCED FSC® Certified. Wood used from sustainable sources.

LOWER MAINTENANCE COSTS Extended periods between exterior coatings maintenance.

PERFECT FOR COATING Improved stability and durability enhances service life of the coating. Damaged coating will not affect the core.



ENHANCED STABILITY

Swelling and shrinking dramatically reduced.

RESISTANT TO FUNGAL DECAY Effective barrier to fungal decay **RBAN INDUSTRIA**

EXTERNAL EXTREME

URBAN INDUSTR

OAK

WALNUT

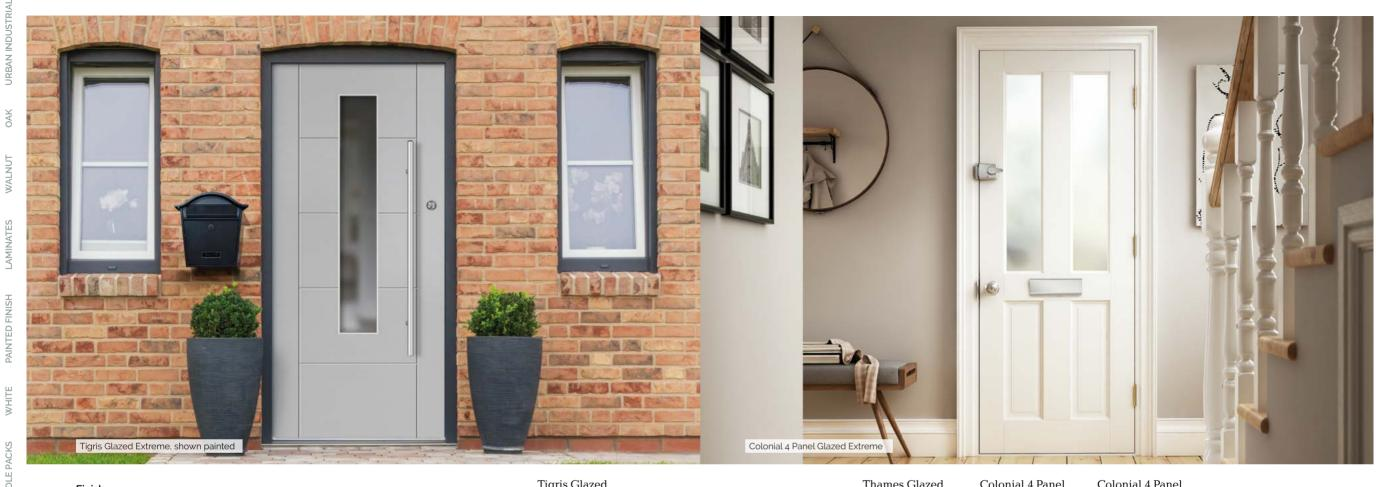
LAMINATES

PAINTED FINISH

WHITE

DOOR HANDLE PACKS

EXTERNAL EXTREME



Finish:

Pre-finished white

Style:

Tigris: Grooved ladder style panels Thames: Grooved cottage style panels Colonial/2XG: Raised panels

Glazing:

Pilkington™ double glazed units Tigris/Colonial: opal flat glass Thames/2XG: clear flat glass

Other: Composite core Weather bar included FSC[®] Certified



Tigris Glazed




	U Value 1.6			
	PRE-FINISHED			
Code	Size (mm)	Code		
EXTIG29	1981 838 44	EXTIG29G		

U Value 1.4

Size (mm)

PRE-FINISHED

1981 838 44





EXTERNAL EXTREME

T: 01283 554197

INDEX - Doors & Accessories

2XG Extreme	External Extreme	121
4 Line Horizontal / Glazed	White Moulded	105
Adelphi / Bi-fold	White Contemporary	90
Alabama Cinza / Glazed	Laminates	71
Alabama Fumo / Glazed	Laminates	70
Andorra	White Moulded	106
Antigua / Bi-fold	White Shaker	101
Apollo	White Contemporary	88
Arden	Oak Classic	41
Ardosia / Glazed	Painted Finish	75
Aurora / Glazed Axis Oak / Glazed	White Shaker	97
	Oak Shaker White Shaker	45
Axis Ripple Axis Walnut / Glazed		93
Axis White / Glazed / Bi-folds	Walnut White Shaker	60
Barbados	White Shaker	93
		100
Barbican	White Contemporary	88
Bela	Oak Contemporary	29
Belton / Glazed	White Classic	81
Blade	Door Handle Packs	116
Blenheim	Oak Contemporary	37
Canterbury / Glazed / Bi-folds	White Moulded	107
Caprice	White Classic	106
Catton / Glazed		83
Cayman / Bi-fold	White Shaker	103
Charnwood	Oak Classic	41
Chartwell	Oak Contemporary	37
Cherwell / Glazed Churnet	Oak Cottage Oak Classic	53
City Black / Glazed	Urban Industrial	39
City White / Glazed	Urban Industrial	23 23
Civic Black / Glazed	Urban Industrial	19
Civic White / Glazed	Urban Industrial	19
Classique / Glazed / Pairs / Bi-fold	White Moulded	109
Clementine	Oak Contemporary	37
Colonial 4 Panel Extreme / Glazed	External Extreme	121
Colonist / Bi-fold	White Moulded	109
Colorado / Glazed	Laminates	69
Cottage 5 / Glazed	White Moulded	105
Curl	Door Handle Packs	116
Darwen	Oak Classic	43
Dean	Oak Classic	41
Decima	White Moulded	108
Derwent	Oak Classic	39
Dominica	White Shaker	100
Dominion	White Contemporary	91
Dove / Pairs	Oak Classic	38
Drift	Door Handle Packs	116
Eccentro / Glazed	White Shaker	99
Eden	Oak Classic	43
Edwardian Glazed	White Moulded	108
Eiger	Oak Shaker	49
Elektra	White Contemporary	91
Emral Oak	Oak Contemporary	29
Emral Walnut	Walnut	59
Emral White	White Contemporary	85
Etna / Bi-fold	Oak Shaker	48
Faro	White Moulded	108
Fernor	Walnut	61
Franquette	Walnut	61
Fuji / FD30 / Bi-fold	Oak Shaker	49
Geo / Glazed	White Shaker	99
Gisburn	Oak Classic	41
Grizedale	Oak Classic	41

Hardwick	White Classic	83
Hudson / Glazed	Laminates	69
Humber	Oak Classic	43
Jamaica	White Shaker	103
Lara	Walnut	61
Louvre	Painted Finish	77
Lyric	White Contemporary	91
Matterhorn	Oak Shaker	49
Medina	Oak Contemporary	29
Mersey	Oak Classic	43
Metro Black / Glazed	Urban Industrial	25
Metro White / Glazed	Urban Industrial	25
Mistral Oak / Glazed / Bi-fold	Oak Contemporary	31
Mistral Walnut / Glazed	Walnut	59
Mistral White / Glazed / Bi-fold	White Contemporary	87
Montserrat / Bi-fold Nevis	White Shaker Oak Shaker	103
Novello	White Contemporary	47
Osborne	White Classic	91 81
Osborne Ostria / Glazed	Oak Contemporary	35
Palomino / Glazed	Oak Contemporary	33
Parisienne	Walnut	61
Phoenix	White Contemporary	89
Pintado Grey / Glazed	Painted Finish	75
Plaza Black / Glazed	Urban Industrial	21
Plaza White / Glazed	Urban Industrial	21
Pocket Doors & Accessories	Pocket Door Systems	110-11
Quartz / Glazed	White Shaker	95
Quattro / Glazed	White Moulded	105
Raven Black / Copper	Door Handle Packs	115
Ripple / Glazed	White Contemporary	89
Roller	Door Handle Packs	116
Rushmore Oak	Oak Shaker	47
Rushmore White / Glazed	White Shaker	100
Rustic Oak 4 Panel	Oak Cottage	55
Rustic Oak DX	Oak Cottage	55
Rustic Oak Ledged	Oak Cottage	55
Rustic Oak Ledged - Brace Kit Pack	Oak Cottage	55
Savoy	White Contemporary	89
Severn	Oak Classic	39
Sherwood	Oak Classic	41
Sirocco / Glazed	Oak Contemporary	35
Snowdon / Bi-fold	Oak Shaker	47
Spencer Tate	Oak Contemporary Painted Finish	37
Thames Extreme / Glazed	External Extreme	77 121
Thames Oak	Oak Cottage	51
Thames 1 Light / FD30	Oak Cottage	51
Thames 6 Light	Oak Cottage	52
Thames 1/2 Light	Oak Cottage	52
Thames Bi-fold	Oak Cottage	52
Tigris Cinza / Glazed	Laminates	67
Tigris Extreme / Glazed	External Extreme	120
Tigris Ivory / Glazed	Laminates	65
Tigris Lava / Glazed	Laminates	65
Tigris Oak	Oak Contemporary	29
Tigris Walnut	Walnut	59
Tigris White / Bi-fold	White Contemporary	85
Tobago / Bi-fold	White Shaker	101
Trent	Oak Classic	38
Trinidad	White Shaker	103
Tube	Door Handle Packs	116



URBAN INDUSTRIAL

OAK

WALNUT

LAMINATES

PAINTED FINISH

WHITE

DOOR HANDLE PACKS

EXTERNAL EXTREME



Follow our doors



Visit our website to view an interactive version of this brochure.

Contact your local stockist



We reserve the right to make alterations or modify specifications without notice. Errors and omissions excepted.



JB Kind Limited Portal Place, Astron Business Park, Hearthcote Road, Swadlincote, Derbyshire DE11 9DW T: 01283 554197 F: 01283 554182 E: info@jbkind.com

www.jbkind.com